

3rd to 8th Semester BE – Computer Science and Engineering

Scheme of Teaching and Examinations

Outcome Based Education (OBE) and Choice Based Credit System (CBCS)

(Effective from the academic year 2018 – 19)

VISVESVARAYA TECHNOLOGICAL UNIVERSITY, BELAGAVI Scheme of Teaching and Examination 2018 – 19

Choice Based Credit System (CBCS) AND Outcome Based Education (OBE) (Effective from the academic year 2018 – 19)

III S	EMESTER	1										
					Teaching	Hours /	Week		Exami	nation		
Sl. No		rse and se Code	Course Title	Teaching Department	Theory Lecture	Tutorial	Practical/ Drawing	Duration in hours	CIE Marks	SEE Marks	Total Marks	Credits
					L	Т	P	,_,				
1	BSC	18MAT31	Transform Calculus, Fourier Series And Numerical Techniques	Mathematics	2	2		03	40	60	100	3
2	PCC	18CS32	Data Structures and Applications	CS / IS	3	2		03	40	60	100	4
3	PCC	18CS33	Analog and Digital Electronics	CS / IS	3	0		03	40	60	100	3
4	PCC	18CS34	Computer Organization	CS / IS	3	0		03	40	60	100	3
5	PCC	18CS35	Software Engineering	CS / IS	3	0		03	40	60	100	3
6	PCC	18CS36	Discrete Mathematical Structures	CS / IS	3	0		03	40	60	100	3
7	PCC	18CSL37	Analog and Digital Electronics Laboratory	CS / IS		2	2	03	40	60	100	2
8	PCC	18CSL38	Data Structures Laboratory	CS / IS		2	2	03	40	60	100	2
9	HSMC	18KVK39 18KAK39	Vyavaharika Kannada (Kannada for communication)/ Aadalitha Kannada (Kannada for Administration)	HSMC		2		1	100	1	100	1
		OR	OR									
		18CPC39	Constitution of India, Professional Ethics and Cyber Law		1 Exam	 ination i	s by obje	02 ective ty	40	60		
				<u> </u>	17	08	<i>5 5 7 50</i> 50 50 50 50 50 50 50 50 50 50 50 50 50	24	420	480		
				TOTAL	OR	OR	04	OR	OR	OR	900	24
					18	10	1 .	26	360	540		

Note: BSC: Basic Science, PCC: Professional Core, HSMC: Humanity and Social Science, NCMC: Non-credit mandatory course

18KVK39 Vyavaharika Kannada (Kannada for communication) is for non-Kannada speaking, reading and writing students and 18KAK39 Aadalitha Kannada (Kannada for Administration) is for students who speak, read and write Kannada.

Course prescribed to lateral entry Diploma holders admitted to III semester of Engineering programs NCMC 18MATDIP31 Additional Mathematics - I Mathematics 02 01 -- 03 40 60 100 0 (a)The mandatory non - credit courses Additional Mathematics I and II prescribed for III and IV semesters respectively, to the lateral entry Diploma

(a)The mandatory non – credit courses Additional Mathematics I and II prescribed for III and IV semesters respectively, to the lateral entry Diploma holders admitted to III semester of BE/B.Tech programs, shall attend the classes during the respective semesters to complete all the formalities of the course and appear for the University examination. In case, any student fails to register for the said course/ fails to secure the minimum 40 % of the prescribed CIE marks, he/she shall be deemed to have secured F grade. In such a case, the students have to fulfill the requirements during subsequent semester/s to appear for SEE.

(b) These Courses shall not be considered for vertical progression, but completion of the courses shall be mandatory for the award of degree

Courses prescribed to lateral entry B. Sc degree holders admitted to III semester of Engineering programs

Lateral entrant students from B.Sc. Stream, shall clear the non-credit courses Engineering Graphics and Elements of Civil Engineering and Mechanics of the First Year Engineering Programme. These Courses shall not be considered for vertical progression, but completion of the courses shall be mandatory for the award of degree.

AICTE Activity Points to be earned by students admitted to BE/B.Tech/B. Plan day college programme (For more details refer to Chapter 6,AICTE Activity Point Programme, Model Internship Guidelines): Over and above the academic grades, every Day College regular student admitted to the 4 years Degree programme and every student entering 4 years Degree programme through lateral entry, shall earn 100 and 75 Activity Points respectively for the award of degree through AICTE Activity Point Programme. Students transferred from other Universities to fifth semester are required to earn 50 Activity Points from the year of entry to VTU. The Activity Points earned shall be reflected on the student's eighth semester Grade Card. The activities can be can be spread over the years, anytime during the semester weekends and holidays, as per the liking and convenience of the student from the year of entry to the programme. However, minimum hours' requirement should be fulfilled. Activity Points (non-credit) have no effect on SGPA/CGPA and shall not be considered for vertical progression. In case students fail to earn the prescribed activity Points, Eighth semester Grade Card shall be issued only after earning the required activity Points. Students shall be admitted for the award of degree only after the release of the Eighth semester Grade Card.

360

540

VISVESVARAYA TECHNOLOGICAL UNIVERSITY, BELAGAVI

Scheme of Teaching and Examination 2018 – 19

Choice Based Credit System (CBCS) AND Outcome Based Education (OBE)
(Effective from the academic year 2018 – 19)

IVS	EMESTEI	R	(Directive from t	iic academiic y		J 17)						
					Teaching	Hours /	/Week		Exami	ination		
Sl. No		urse and rse Code	Course Title	Teaching Department	Theory Lecture	Tutorial	Practical/ Drawing	Duration in hours	CIE Marks	SEE Marks	Fotal Marks	Credits
					L	T	P		_			
1	BSC	18MAT41	Complex Analysis, Probability and Statistical Methods	Mathematics	2	2		03	40	60	100	3
2	PCC	18CS42	Design and Analysis of Algorithms	CS / IS	3	2		03	40	60	100	4
3	PCC	18CS43	Operating Systems	CS / IS	3	0		03	40	60	100	3
4	PCC	18SC44	Microcontroller and Embedded Systems	CS / IS	3	0		03	40	60	100	3
5	PCC	18CS45	Object Oriented Concepts	CS / IS	3	0		03	40	60	100	3
6	PCC	18CS46	Data Communication	CS / IS	3	0		03	40	60	100	3
7	PCC	18CSL47	Design and Analysis of Algorithm Laboratory	CS / IS		2	2	03	40	60	100	2
8	PCC	18CSL48	Microcontroller and Embedded Systems Laboratory	CS / IS		2	2	03	40	60	100	2
		18KVK49	Vyavaharika Kannada (Kannada for communication)/						100			
9	HSMC	18KAK49	Aadalitha Kannada (Kannada for Administration)	HSMC		2			100		100	1
		OR	OR			•				•		
		18CPC39	Constitution of India, Professional		1			02	40	60		
	Ethics and Cyber Law						s by obj					
					17	08	1	24	420	480		
				TOTAL	OR	OR	04	OR	OR	OR	900	24

Note: BSC: Basic Science, PCC: Professional Core, HSMC: Humanity and Social Science, NCMC: Non-credit mandatory course

18KVK49 Vyavaharika Kannada (Kannada for communication) is for non-Kannada speaking, reading and writing students and 18KAK49 Aadalitha Kannada (Kannada for Administration) is for students who speak, read and write Kannada.

Course prescribed to lateral entry Diploma holders admitted to III semester of Engineering programs NCMC 18MATDIP41 Additional Mathematics - II Mathematics 02 01 -- 03 40 60 100 0

18

(a)The mandatory non – credit courses Additional Mathematics I and II prescribed for III and IV semesters respectively, to the lateral entry Diploma holders admitted to III semester of BE/B.Tech programs, shall attend the classes during the respective semesters to complete all the formalities of the course and appear for the University examination. In case, any student fails to register for the said course/ fails to secure the minimum 40 % of the prescribed CIE marks, he/she shall be deemed to have secured F grade. In such a case, the students have to fulfill the requirements during subsequent semester/s to appear for SEE.

(b) These Courses shall not be considered for vertical progression, but completion of the courses shall be mandatory for the award of degree

Courses prescribed to lateral entry B. Sc degree holders admitted to III semester of Engineering programs

Lateral entrant students from B.Sc. Stream, shall clear the non-credit courses Engineering Graphics and Elements of Civil Engineering and Mechanics of the First Year Engineering Programme. These Courses shall not be considered for vertical progression, but completion of the courses shall be mandatory for the award of degree.

Scheme of Teaching and Examination 2018 – 19

Choice Based Credit System (CBCS) AND Outcome Based Education (OBE)

(Effective from the academic year 2018 – 19)

V SEI	MESTER			_								
						ing H Week	ours		Exami	ination		
Sl. No		rse and rse code	Course Title	Teaching Department	Theory Lecture	Tutorial	Practical/ Drawing	Duration in hours	CIE Marks	SEE Marks	Fotal Marks	Credits
					L	T	P		_			
1	HSMC	18CS51	Management, Entrepreneurship for IT idustry	HSMC	2	2		03	40	60	100	3
2	PCC	18CS52	Computer Networks and Security	CS / IS	3	2		03	40	60	100	4
3	PCC	18CS53	Database Management System	CS / IS	3	2		03	40	60	100	4
4	PCC	18CS54	Automata theory and Computability	CS / IS	3			03	40	60	100	3
5	PCC	18CS55	Application Development using Python	CS / IS	3			03	40	60	100	3
6	PCC	18CS56	Unix Programming	CS / IS	3			03	40	60	100	3
7	PCC	18CSL57	Computer Network Laboratory	CS / IS		2	2	03	40	60	100	2
8	PCC	18CSL58	DBMS Laboratory with mini project	CS / IS		2	2	03	40	60	100	2
9	HSMC	18CIV59	Environmental Studies	Civil/ Environmental [Paper setting:	1			02	40	60	100	1
				Civil Engineering Board] TOTAL	18	10	04	26	360	540	900	25

Note: PCC: Professional Core, HSMC: Humanity and Social Science.

Scheme of Teaching and Examination 2018 - 19

Choice Based Credit System (CBCS) AND Outcome Based Education (OBE)

(Effective from the academic year 2018 – 19)

VI SE	EMESTE	R										
				Teachi	ng Hours	/Week	Examination					
SI. No		ourse and ourse code	Course Title	Teaching Department	Theory Lecture	Tutorial	Practical/ Drawing	Duration in hours	CIE Marks	SEE Marks	Fotal Marks	Credits
		T			L	T	P					
1	PCC	18CS61	System Software and Compilers	CS / IS	3	2		03	40	60	100	4
2	PCC	18CS62	Computer Graphics and Visualization	CS / IS	3	2		03	40	60	100	4
3	PCC	18CS63	Web Technology and its applications	CS / IS	3	2		03	40	60	100	4
4	PEC	18CS64X	Professional Elective -1	CS / IS	3			03	40	60	100	3
5	OEC	18CS65X	Open Elective –A	CS / IS	3			03	40	60	100	3
6	PCC	18CSL66	System Software Laboratory	CS / IS		2	2	03	40	60	100	2
7	PCC	18CSL67	Computer Graphics Laboratory with mini project	CS / IS	1	2	2	03	40	60	100	2
8	MP	18CSMP68	Mobile Application Development	CS / IS			2	03	40	60	100	2
9	INT		Internship	(To be carried out during the intervening vacations of VI and VII semesters)					1			
				TOTAL	15	10	06	24	320	480	800	24

Note: PCC: Professional core, PEC: Professional Elective, OE: Open Elective, MP: Mini-project, INT: Internship.

Professional Elective -1							
Course code under18XX64X	Course Title						
18CS641	Data Mining and Data Warehousing						
18CS642	Object Oriented Modelling and Design						
18CS643	Cloud Computing and its Applications						
18CS644	Advanced JAVA and J2EE						
18CS645	System Modelling and Simulation						
	Open Elective –A (Not for CSE / ISE Programs)						
18CS651	Mobile Application Development						
18CS652	Introduction to Data Structures and Algorithms						
18CS653	Programming in JAVA						
18CS654	Introduction to Operating System						

Students can select any one of the open electives offered by any Department (Please refer to the list of open electives under 18CS65X).

Selection of an open elective is not allowed provided,

- The candidate has studied the same course during the previous semesters of the programme.
- The syllabus content of open elective is similar to that of Departmental core courses or professional electives.
- A similar course, under any category, is prescribed in the higher semesters of the programme.

Registration to electives shall be documented under the guidance of Programme Coordinator/ Adviser/Mentor.

Mini-project work: Based on the ability/abilities of the student/s and recommendations of the mentor, a single discipline or a multidisciplinary Mini- project can be assigned to an individual student or to a group having not more than 4 students.

CIE procedure for Mini-project:

- (i) Single discipline: The CIE marks shall be awarded by a committee consisting of the Head of the concerned Department and two senior faculty members of the Department, one of whom shall be the Guide. The CIE marks awarded for the Mini-project work, shall be based on the evaluation of project report, project presentation skill and question and answer session in the ratio 50:25:25. The marks awarded for the project report shall be the same for all the batch mates.
- (ii) Interdisciplinary: Continuous Internal Evaluation shall be group wise at the college level with the participation of all the guides of the college. The CIE marks awarded for the Mini-project, shall be based on the evaluation of project report, project presentation skill and question and answer session in the ratio 50:25:25. The marks awarded for the project report shall be the same for all the batch mates.

SEE for Mini-project:

- (i) Single discipline: Contribution to the Mini-project and the performance of each group member shall be assessed individually in the semester end examination (SEE) conducted at the department.
- (ii) Interdisciplinary: Contribution to the Mini-project and the performance of each group member shall be assessed individually in semester end examination (SEE) conducted separately at the departments to which the student/s belongs to.

Internship: All the students admitted to III year of BE/B.Tech shall have to undergo mandatory internship of 4 weeks during the vacation of VI and VII semesters and /or VII and VIII semesters. A University examination shall be conducted during VIII semester and the prescribed credit shall be included in VIII semester. Internship shall be considered as a head of passing and shall be considered for the award of degree. Those, who do not takeup/complete the internship shall be declared fail and shall have to complete during subsequent University examination after satisfying the internship requirements

Scheme of Teaching and Examination 2018 – 19

Choice Based Credit System (CBCS) AND Outcome Based Education (OBE)

(Effective from the academic year 2018 – 19)

VII S	EMESTER		T	r				ı				1
					Teachi	ng Hours	/Week		Exami	nation		
Sl. No	Cours Cours	se and e code	Course Title	Teaching Department	Theory Lecture	Tutorial	Practical/ Drawing	Duration in hours	CIE Marks	SEE Marks	Total Marks	Credits
					L	T	P			• • • • • • • • • • • • • • • • • • • •		
1	PCC	18CS71	Artificial Intelligence and Machine Learning	CS / IS	4			03	40	60	100	4
2	PCC	18CS72	Big Data Analytics	CS / IS	4			03	40	60	100	4
3	PEC	18CS73X	Professional Elective – 2	CS / IS	3			03	40	60	100	3
4	PEC	18CS74X	Professional Elective – 3	CS / IS	3			03	40	60	100	3
5	OEC	18CS75X	Open Elective –B	CS / IS	3			03	40	60	100	3
6	PCC	18CSL76	Artificial Intelligence and Machine Learning Laboratory	CS / IS			2	03	40	60	100	2
7	Project	18CSP77	Project Work Phase – 1	CS / IS			2		100		100	1
8	8 INT Internship (If not completed during the vacation of VI and VII semesters, it has to be carried out during the intervening vacations of VII and VIII semesters					be						
				TOTAL	17		04	18	340	360	700	20

110tc. 1 CC. 1 Torcssional core, 1 E	c. 110fessional Elective, OEC. Open Elective, Iv1. Internship.							
	Professional Elective - 2							
Course code under 18CS73X	Course Title							
18CS731	Software Architecture and Design Patterns							
18CS732	High Performance Computing							
18CS733	Advanced Computer Architecture							
18CS734	User Interface Design							
Professional Electives – 3								
Course code under 18CS74X	Course Title							
18CS741	Digital Image Processing							
18CS742	Network management							
18CS743	Natural Language Processing							
18CS744	Cryptography							
18CS745 Robotic Process Automation Design & Development								
_	Open Elective –B (Not for CSE / ISE Programs)							
18CS751 Introduction to Big Data Analytics								

Students can select any one of the open electives offered by any Department (Please refer to the list of open electives under 18CS75X). Selection of an open elective is not allowed provided,

Python Application Programming

Introduction to Artificial Intelligence

- The candidate has studied the same course during the previous semesters of the programme.
- The syllabus content of open elective is similar to that of Departmental core courses or professional electives.

Note: PCC: Professional core, PEC: Professional Elective, OEC: Open Elective, INT: Internship.

A similar course, under any category, is prescribed in the higher semesters of the programme.

Registration to electives shall be documented under the guidance of Programme Coordinator/ Adviser/Mentor.

Project work: Based on the ability/abilities of the student/s and recommendations of the mentor, a single discipline or a multidisciplinary project can be assigned to an individual student or to a group having not more than 4 students. In extraordinary cases, like the funded projects requiring students from different disciplines, the project student strength can be 5 or 6.

Introduction to Dot Net framework for Application Development

CIE procedure for Project Work Phase - 1:

18CS752

18CS753

18CS754

(i) Single discipline: The CIE marks shall be awarded by a committee consisting of the Head of the concerned Department and two senior faculty members of the Department, one of whom shall be the Guide. The CIE marks awarded for the project work phase -1, shall be based on the evaluation of the project work phase -1 Report (covering Literature Survey, Problem identification, Objectives and Methodology), project presentation skill and question and answer session in the ratio 50:25:25. The marks awarded for the Project report shall be the same for all the batch mates.

(ii) Interdisciplinary: Continuous Internal Evaluation shall be group wise at the college level with the participation of all guides of the college. Participation of external guide/s, if any, is desirable. The CIE marks awarded for the project work phase -1, shall be based on the evaluation of project work phase -1 Report, project presentation skill and question and answer session in the ratio 50:25:25. The marks awarded for the project report shall be the same for all the batch mates.

Internship: All the students admitted to III year of BE/B.Tech shall have to undergo mandatory internship of 4 weeks during the vacation of VI and VII semesters and /or VII and VIII semesters. A University examination shall be conducted during VIII semester and the prescribed credit shall be included in VIII semester. Internship shall be considered as a head of passing and shall be considered for the award of degree. Those, who do not takeup/complete the internship shall be declared fail and shall have to complete during subsequent University examination after satisfying the internship requirements

Scheme of Teaching and Examination 2018 - 19

Choice Based Credit System (CBCS) AND Outcome Based Education (OBE)

(Effective from the academic year 2018 – 19)

					Teachi	ng Hours	/Week	k Examination				
SI. No		rse and rse code	Course Title	Teaching Department	Theory Lecture	Tutorial	Practical/ Drawing	Duration in hours	CIE Marks	SEE Marks	Total Marks	Credits
					L	T	P		_	• • • • • • • • • • • • • • • • • • • •	L	
1	PCC	18CS81	Internet of Things	CS / IS	3			03	40	60	100	3
2	PEC	18CS82X	Professional Elective – 4	CS / IS	3			03	40	60	100	3
3	Project	18CSP83	Project Work Phase – 2	CS / IS			2	03	40	60	100	8
4	Seminar	18CSS84	Technical Seminar	CS / IS			2	03	100		100	1
5	INT	18CSI85	Internship	(Completed during the intervening vacations of VI and VII semesters and /or VII and VIII semesters.)					40	60	100	3
		•	•	TOTAL	06		04	15	260	240	500	18

Note: PCC: Professional Core, PEC: Professional Elective, OEC: Open Elective, INT: Internship.

Professional Electives – 4							
Course code under 18CS82X	Course Title						
18CS821	Mobile Computing						
18CS822	Storage Area Networks						
18CS823	NoSQL Database						
18CS824	Multicore Architecture and Programming						

Project Work CIE procedure for Project Work Phase - 2:

- (i) Single discipline: The CIE marks shall be awarded by a committee consisting of the Head of the concerned Department and two senior faculty members of the Department, one of whom shall be the Guide. The CIE marks awarded for the project work phase -2, shall be based on the evaluation of project work phase -2 Report, project presentation skill and question and answer session in the ratio 50:25:25. The marks awarded for the project report shall be the same for all the batch mates.
- (ii) Interdisciplinary: Continuous Internal Evaluation shall be group wise at the college level with the participation of all guides of the college. Participation of external guide/s, if any, is desirable. The CIE marks awarded for the project work phase -2, shall be based on the evaluation of project work phase -2 Report, project presentation skill and question and answer session in the ratio 50:25:25. The marks awarded for the project report shall be the same for all the batch mates.

SEE for Project Work Phase - 2:

- (i) Single discipline: Contribution to the project and the performance of each group member shall be assessed individually in semester end examination (SEE) conducted at the department.
- (ii) Interdisciplinary: Contribution to the project and the performance of each group member shall be assessed individually in semester end examination (SEE) conducted separately at the departments to which the student/s belong to.

Internship: Those, who have not pursued /completed the internship shall be declared as fail and have to complete during subsequent University examination after satisfying the internship requirements

AICTE activity Points: In case students fail to earn the prescribed activity Points, Eighth semester Grade Card shall be issued only after earning the required activity Points. Students shall be admitted for the award of degree only after the release of the Eighth semester Grade Card. Activity points of the students who have earned the prescribed AICTE activity Points shall be sent the University along with the CIE marks of 8th semester. In case of students who have not satisfied the AICTE activity Points at the end of eighth semester, the column under activity Points shall be marked NSAP (Not Satisfied Activity Points).



B. E. COMMON TO ALL PROGRAMMES

Choice Based Credit System (CBCS) and Outcome Based Education (OBE) SEMESTER - III

TRANSFORM CALCULUS, FOURIER SERIES AND NUMERICAL TECHNIQUES

11011 (81 01011 0112 0 02)	25,100112112212221122		126020
Course Code	18MAT31	CIE Marks	40
Teaching Hours/Week (L: T:P)	(2:2:0)	SEE Marks	60
Credits	03	Exam Hours	03

Course Learning Objectives:

- To have an insight into Fourier series, Fourier transforms, Laplace transforms, Difference equations and Z-transforms.
- To develop the proficiency in variational calculus and solving ODE's arising in engineering applications, using numerical methods.

Module-1

Laplace Transform: Definition and Laplace transforms of elementary functions (statements only). Laplace transforms of Periodic functions (statement only) and unit-step function – problems.

Inverse Laplace Transform: Definition and problems, Convolution theorem to find the inverse Laplace transforms (without Proof) and problems. Solution of linear differential equations using Laplace transforms.

Module-2

Fourier Series: Periodic functions, Dirichlet's condition. Fourier series of periodic functions period 2π and arbitrary period. Half range Fourier series. Practical harmonic analysis.

Module-3

Fourier Transforms: Infinite Fourier transforms, Fourier sine and cosine transforms. Inverse Fourier transforms. Problems.

Difference Equations and Z-Transforms: Difference equations, basic definition, z-transform-definition, Standard z-transforms, Damping and shifting rules, initial value and final value theorems (without proof) and problems, Inverse z-transform and applications to solve difference equations.

Module-4

Numerical Solutions of Ordinary Differential Equations(ODE's):

Numerical solution of ODE's of first order and first degree- Taylor's series method, Modified Euler's method. Runge -Kutta method of fourth order, Milne's and Adam-Bash forth predictor and corrector method (No derivations of formulae)-Problems.

Module-5

Numerical Solution of Second Order ODE's: Runge-Kutta method and Milne's predictor and corrector method. (No derivations of formulae).

Calculus of Variations: Variation of function and functional, variational problems, Euler's equation, Geodesics, hanging chain, problems.

Course outcomes: At the end of the course the student will be able to:

- CO1: Use Laplace transform and inverse Laplace transform in solving differential/ integral equation arising in network analysis, control systems and other fields of engineering.
- CO2: Demonstrate Fourier series to study the behaviour of periodic functions and their applications in system communications, digital signal processing and field theory.
- CO3: Make use of Fourier transform and Z-transform to illustrate discrete/continuous function arising in wave and heat propagation, signals and systems.
- CO4: Solve first and second order ordinary differential equations arising in engineering problems using single step and multistep numerical methods.
- CO5:Determine the externals of functionals using calculus of variations and solve problems arising in dynamics of rigid bodies and vibrational analysis.

Question paper pattern:

- The question paper will have ten full questions carrying equal marks.
- Each full question will be for 20 marks.
- There will be two full questions (with a maximum of four sub- questions) from each module.
- Each full question will have sub- question covering all the topics under a module.
- The students will have to answer five full questions, selecting one full question from each module.

Sl. No.	Title of the Book	Name of the Author/s	Name of the Publisher	Edition and Year
Textbo	ooks			
1	Advanced Engineering	E. Kreyszig	John Wiley & Sons	10 th Edition,
	Mathematics			2016
2	Higher Engineering Mathematics	B. S. Grewal	Khanna Publishers	44 th Edition,
				2017
3	Engineering Mathematics	Srimanta Pal et al	Oxford University	3 rd Edition, 2016
			Press	
Refere	ence Books			
1	Advanced Engineering	C. Ray Wylie,	McGraw-Hill Book Co	6 th Edition, 1995
	Mathematics	Louis C. Barrett		
2	Introductory Methods of	S.S.Sastry	Prentice Hall of India	4 th Edition 2010
	Numerical Analysis			
3	Higher Engineering Mathematics	B.V. Ramana	McGraw-Hill	11 th Edition,2010
4	A Textbook of Engineering	N.P.Bali and	Laxmi Publications	6 th Edition, 2014
	Mathematics	Manish Goyal		
5	Advanced Engineering	Chandrika Prasad	Khanna Publishing,	2018
	Mathematics	and Reena Garg		

Web links and Video Lectures:

- 1. http://nptel.ac.in/courses.php?disciplineID=111
- 2. http://www.class-central.com/subject/math(MOOCs)
- 3. http://academicearth.org/
- 4. VTU EDUSAT PROGRAMME 20

DATA STRUCTURES AND APPLICATIONS (Effective from the academic year 2018 -2019) SEMESTER – III									
Course Code									
Number of Contact Hours/Week	Number of Contact Hours/Week 3:2:0 SEE Marks 60								
Total Number of Contact Hours 50 Exam Hours 03									
CREDITS _4									

CREDITS –4

Course Learning Objectives: This course (18CS32) will enable students to:

- Explain fundamentals of data structures and their applications essential for programming/problem solving.
- Illustrate linear representation of data structures: Stack, Queues, Lists, Trees and Graphs.
- Demonstrate sorting and searching algorithms.
- Find suitable data structure during application development/Problem Solving.

• Find suitable data structure during application development/Problem Solving.	
Module 1	Contact Hours
Introduction: Data Structures, Classifications (Primitive & Non Primitive), Data structure	10
Operations, Review of Arrays, Structures, Self-Referential Structures, and Unions. Pointers	10
and Dynamic Memory Allocation Functions. Representation of Linear Arrays in Memory,	
Dynamically allocated arrays.	
Array Operations: Traversing, inserting, deleting, searching, and sorting. Multidimensional	
Arrays, Polynomials and Sparse Matrices. Strings: Basic Terminology, Storing, Operations and Pattern Matching algorithms.	
Programming Examples.	
Textbook 1: Chapter 1: 1.2, Chapter 2: 2.2 - 2.7 Text Textbook 2: Chapter 1: 1.1 - 1.4,	
Chapter 3: 3.1 - 3.3, 3.5, 3.7, Chapter 4: 4.1 - 4.9, 4.14 Reference 3: Chapter 1: 1.4	
RBT: L1, L2, L3	
Module 2	
Stacks: Definition, Stack Operations, Array Representation of Stacks, Stacks using Dynamic	10
Arrays, Stack Applications: Polish notation, Infix to postfix conversion, evaluation of postfix	
expression.	
Recursion - Factorial, GCD, Fibonacci Sequence, Tower of Hanoi, Ackerman's function.	
Queues: Definition, Array Representation, Queue Operations, Circular Queues, Circular	
queues using Dynamic arrays, Dequeues, Priority Queues, A Mazing Problem. Multiple	
Stacks and Queues. Programming Examples.	
Textbook 1: Chapter 3: 3.1 -3.7 Textbook 2: Chapter 6: 6.1 -6.3, 6.5, 6.7-6.10, 6.12, 6.13	
RBT: L1, L2, L3	
Module 3	
Linked Lists: Definition, Representation of linked lists in Memory, Memory allocation;	10
Garbage Collection. Linked list operations: Traversing, Searching, Insertion, and Deletion.	
Doubly Linked lists, Circular linked lists, and header linked lists. Linked Stacks and Queues.	
Applications of Linked lists – Polynomials, Sparse matrix representation. Programming	
Examples	
Textbook 1: Ch apter 4: 4.1 – 4.6, 4.8, Textbook 2: Ch apter 5: 5.1 – 5.10,	
RBT: L1, L2, L3	
Module 4	
Trees: Terminology, Binary Trees, Properties of Binary trees, Array and linked	10
Representation of Binary Trees, Binary Tree Traversals - Inorder, postorder, preorder;	
Additional Binary tree operations. Threaded binary trees, Binary Search Trees – Definition,	
Insertion, Deletion, Traversal, Searching, Application of Trees-Evaluation of Expression,	
Programming Examples	
1 rogramming Examples	

Textbook 1: Chapter 5: 5.1 –5.5, 5.7; Textbook 2: Chapter 7: 7.1 – 7.9	
RBT: L1, L2, L3	
Module 5	
Graphs: Definitions, Terminologies, Matrix and Adjacency List Representation Of Graphs,	10
Elementary Graph operations, Traversal methods: Breadth First Search and Depth First	
Search.	
Sorting and Searching: Insertion Sort, Radix sort, Address Calculation Sort.	
Hashing: Hash Table organizations, Hashing Functions, Static and Dynamic Hashing.	
Files and Their Organization: Data Hierarchy, File Attributes, Text Files and Binary Files,	
Basic File Operations, File Organizations and Indexing	
Textbook 1: Chapter 6: 6.1 –6.2, Chapter 7:7.2, Chapter 8: 8.1-8.3	
Textbook 2: Chapter 8: 8.1 – 8.7, Chapter 9: 9.1-9.3, 9.7, 9.9	
Reference 2: Chapter 16: 16.1 - 16.7	
RBT: L1, L2, L3	

Course Outcomes: The student will be able to:

- Use different types of data structures, operations and algorithms
- Apply searching and sorting operations on files
- Use stack, Queue, Lists, Trees and Graphs in problem solving
- Implement all data structures in a high-level language for problem solving.

Question Paper Pattern:

- The question paper will have ten questions.
- Each full Question consisting of 20 marks
- There will be 2 full questions (with a maximum of four sub questions) from each module.
- Each full question will have sub questions covering all the topics under a module.
- The students will have to answer 5 full questions, selecting one full question from each module.

Textbooks:

- 1. Ellis Horowitz and Sartaj Sahni, Fundamentals of Data Structures in C, 2nd Ed, Universities Press, 2014.
- 2. Seymour Lipschutz, Data Structures Schaum's Outlines, Revised 1st Ed, McGraw Hill, 2014.

Reference Books:

- 1. Gilberg & Forouzan, Data Structures: A Pseudo-code approach with C, 2nd Ed, Cengage Learning,2014.
- 2. Reema Thareja, Data Structures using C, 3rd Ed, Oxford press, 2012.
- 3. Jean-Paul Tremblay & Paul G. Sorenson, An Introduction to Data Structures with Applications, 2nd Ed, McGraw Hill, 2013
- 4. A M Tenenbaum, Data Structures using C, PHI, 1989
- 5. Robert Kruse, Data Structures and Program Design in C, 2nd Ed, PHI, 1996.

ANALOG AND DIGITAL ELECTRONICS (Effective from the academic year 2018 -2019)			
SEMESTER – III			
Course Code	18CS33	CIE Marks	40
Number of Contact Hours/Week	3:0:0	SEE Marks	60
Total Number of Contact Hours	40	Exam Hours	03
CREDITS -3			

- Course Learning Objectives: This course (18CS33) will enable students to:
 - Explain the use of photoelectronics devices, 555 timer IC, Regulator ICs and uA741 opamap IC
 - Make use of simplifying techniques in the design of combinational circuits.
 - Illustrate combinational and sequential digital circuits
 - Demonstrate the use of flipflops and apply for registers
 - Design and test counters, Analog-to-Digital and Digital-to-Analog conversion techquiues.

Module 1	Contact
Photodiodes, Light Emitting Diodes and Optocouplers ,BJT Biasing :Fixed bias ,Collector to base Bias , voltage divider bias, Operational Amplifier Application Circuits: Multivibrators using IC-555, Peak Detector, Schmitt trigger, Active Filters, Non-Linear Amplifier, Relaxation Oscillator, Current-to-Voltage and Voltage-to-Current Converter , Regulated Power Supply Parameters, adjustable voltage regulator ,D to A and A to D converter.	Hours 08
Text Book 1 :Part A:Chapter 2(Section 2.9,2.10,2.11), Chapter 4(Section 4.2,4.3,4.4),Chapter 7 (section (7.2,7.3.1,7.4,7.6 to 7.11), Chapter 8 (section (8.1,8.5), Chapter 9 RBT: L1, L2	
Module 2 Karnaugh maps: minimum forms of switching functions, two and three variable Karnaugh maps, four variable karnaugh maps, determination of minimum expressions using essential prime implicants, Quine-McClusky Method: determination of prime implicants, The prime implicant chart, petricks method, simplification of incompletely specified functions, simplification using map-entered variables	08
Text book 1:Part B: Chapter 5 (Sections 5.1 to 5.4) Chapter 6(Sections 6.1 to 6.5) RBT: L1, L2	
Module 3	
Combinational circuit design and simulation using gates: Review of Combinational circuit design, design of circuits with limited Gate Fan-in ,Gate delays and Timing diagrams, Hazards in combinational Logic, simulation and testing of logic circuits	08
Multiplexers, Decoders and Programmable Logic Devices: Multiplexers, three state buffers, decoders and encoders, Programmable Logic devices, Programmable Logic Arrays, Programmable Array Logic. Text book 1:Part B: Chapter 8,Chapter 9 (Sections 9.1 to 9.6) RBT: L1, L2	
Module 4	
Introduction to VHDL: VHDL description of combinational circuits, VHDL Models for	08

multiplexers, VHDL Modules.	
Latches and Flip-Flops: Set Reset Latch, Gated Latches, Edge-Triggered D Flip Flop 3,SR Flip Flop, J K Flip Flop, T Flip Flop, Flip Flop with additional inputs, Asynchronous Sequential Circuits	
Text book 1:Part B: Chapter 10(Sections 10.1 to 10.3), Chapter 11 (Sections 11.1 to 11.9)	
RBT: L1, L2	
Module 5	
Registers and Counters: Registers and Register Transfers, Parallel Adder with accumulator,	08
shift registers, design of Binary counters, counters for other sequences, counter design using	
SR and J K Flip Flops, sequential parity checker, state tables and graphs	
Text book 1:Part B: Chapter 12(Sections 12.1 to 12.5), Chapter 13(Sections 13.1,13.3	
RBT: L1, L2	

Course Outcomes: The student will be able to :

- Design and analyze application of analog circuits using photo devices, timer IC, power supply and regulator IC and op-amp.
- Explain the basic principles of A/D and D/A conversion circuits and develop the same.
- Simplify digital circuits using Karnaugh Map, and Quine-McClusky Methods
- Explain Gates and flip flops and make us in designing different data processing circuits, registers and counters and compare the types.
- Develop simple HDL programs

Question Paper Pattern:

- The question paper will have ten questions.
- Each full Question consisting of 20 marks
- There will be 2 full questions (with a maximum of four sub questions) from each module.
- Each full question will have sub questions covering all the topics under a module.
- The students will have to answer 5 full questions, selecting one full question from each module.

Textbooks:

1. Charles H Roth and Larry L Kinney, Analog and Digital Electronics, Cengage Learning, 2019

Reference Books:

- 1. Anil K Maini, Varsha Agarwal, Electronic Devices and Circuits, Wiley, 2012.
- 2. Donald P Leach, Albert Paul Malvino & Goutam Saha, Digital Principles and Applications, 8th Edition, Tata McGraw Hill, 2015.
- 3. M. Morris Mani, Digital Design, 4th Edition, Pearson Prentice Hall, 2008.
- 4. David A. Bell, Electronic Devices and Circuits, 5th Edition, Oxford University Press, 2008

COMPUTER ORGANIZATION (Effective from the academic year 2018 -2019) SEMESTER – III			
Course Code	18CS34	CIE Marks	40
Number of Contact Hours/Week	3:0:0	SEE Marks	60
Total Number of Contact Hours	40	Exam Hours	03
CREDITS _3			

Course Learning Objectives: This course (18CS34) will enable students to:

- Explain the basic sub systems of a computer, their organization, structure and operation.
- Illustrate the concept of programs as sequences of machine instructions.
- Demonstrate different ways of communicating with I/O devices and standard I/O interfaces.
- Describe memory hierarchy and concept of virtual memory.
- Describe arithmetic and logical operations with integer and floating-point operands.

 Illustrate organization of a simple processor, pipelined processor and other computing 	systems.
Module 1	Contact
	Hours
Basic Structure of Computers: Basic Operational Concepts, Bus Structures, Performance –	08
Processor Clock, Basic Performance Equation, Clock Rate, Performance Measurement.	
Machine Instructions and Programs: Memory Location and Addresses, Memory	
Operations, Instructions and Instruction Sequencing, Addressing Modes, Assembly	
Language, Basic Input and Output Operations, Stacks and Queues, Subroutines, Additional	
Instructions, Encoding of Machine Instructions	
Text book 1: Chapter1 – 1.3, 1.4, 1.6 (1.6.1-1.6.4, 1.6.7), Chapter2 – 2.2 to 2.10	
RBT: L1, L2, L3	
Module 2	
Input/Output Organization: Accessing I/O Devices, Interrupts – Interrupt Hardware, Direct	08
Memory Access, Buses, Interface Circuits, Standard I/O Interfaces - PCI Bus, SCSI Bus,	
USB.	
Text book 1: Chapter4 – 4.1, 4.2, 4.4, 4.5, 4.6, 4.7	
RBT: L1, L2, L3	
Module 3	
Memory System: Basic Concepts, Semiconductor RAM Memories, Read Only Memories,	08
Speed, Size, and Cost, Cache Memories - Mapping Functions, Replacement Algorithms,	
Performance Considerations.	
Text book 1: Chapter5 – 5.1 to 5.4, 5.5 (5.5.1, 5.5.2), 5.6	
RBT: L1, L2, L3	
Module 4	
Arithmetic: Numbers, Arithmetic Operations and Characters, Addition and Subtraction of	08
Signed Numbers, Design of Fast Adders, Multiplication of Positive Numbers, Signed	
Operand Multiplication, Fast Multiplication, Integer Division.	
Text book 1: Chapter2-2.1, Chapter6 – 6.1 to 6.6	
RBT: L1, L2, L3	
Module 5	
Basic Processing Unit: Some Fundamental Concepts, Execution of a Complete Instruction,	08
Multiple Bus Organization, Hard-wired Control, Micro programmed Control.	
Pipelining: Basic concepts of pipelining,	
Text book 1: Chapter7, Chapter8 – 8.1	
RBT: L1, L2, L3	
Course Outcomes: The student will be able to:	
 Explain the basic organization of a computer system. 	

- Demonstrate functioning of different sub systems, such as processor, Input/output, and memory.
- Illustrate hardwired control and micro programmed control, pipelining, embedded and other computing systems.
- Design and analyse simple arithmetic and logical units.

Question Paper Pattern:

- The question paper will have ten questions.
- Each full Question consisting of 20 marks
- There will be 2 full questions (with a maximum of four sub questions) from each module.
- Each full question will have sub questions covering all the topics under a module.
- The students will have to answer 5 full questions, selecting one full question from each module.

Textbooks:

1. Carl Hamacher, Zvonko Vranesic, Safwat Zaky, Computer Organization, 5th Edition, Tata McGraw Hill, 2002. (Listed topics only from Chapters 1, 2, 4, 5, 6, 7, 8, 9 and 12)

Reference Books:

1. William Stallings: Computer Organization & Architecture, 9th Edition, Pearson, 2015.

SOFTWARE ENGINEERING (Effective from the academic year 2018 -2019) SEMESTER – III			
Course Code	18CS35	CIE Marks	40
Number of Contact Hours/Week	3:0:0	SEE Marks	60
Total Number of Contact Hours	40	Exam Hours	03
CREDITS _3			

Course Learning Objectives: This course (18CS35) will enable students to:

- Outline software engineering principles and activities involved in building large software programs. Identify ethical and professional issues and explain why they are of concern to software engineers.
- Explain the fundamentals of object oriented concepts
- Describe the process of requirements gathering, requirements classification, requirements specification and requirements validation. Differentiate system models, use UML diagrams and apply design patterns.
- Discuss the distinctions between validation testing and defect testing.
- Recognize the importance of software maintenance and describe the intricacies involved in software evolution. Apply estimation techniques, schedule project activities and compute pricing.
- Identify software quality parameters and quantify software using measurements and metrics. List software quality standards and outline the practices involved.

Module 1	Contact
	Hours
Introduction: Software Crisis, Need for Software Engineering. Professional Software	08
Development, Software Engineering Ethics. Case Studies.	
Software Processes: Models: Waterfall Model (Sec 2.1.1), Incremental Model (Sec 2.1.2)	
and Spiral Model (Sec 2.1.3). Process activities.	
Requirements Engineering : Requirements Engineering Processes (Chap 4). Requirements	
Elicitation and Analysis (Sec 4.5). Functional and non-functional requirements (Sec 4.1). The	
software Requirements Document (Sec 4.2). Requirements Specification (Sec 4.3).	
Requirements validation (Sec 4.6). Requirements Management (Sec 4.7).	
RBT: L1, L2, L3	
Module 2	
What is Object orientation? What is OO development? OO Themes; Evidence for usefulness	08
of OO development; OO modelling history. Modelling as Design technique: Modelling;	
abstraction; The Three models. Introduction, Modelling Concepts and Class Modelling:	
What is Object orientation? What is OO development? OO Themes; Evidence for usefulness	
of OO development; OO modelling history. Modelling as Design technique: Modelling;	
abstraction; The Three models. Class Modelling: Object and Class Concept; Link and	
associations concepts; Generalization and Inheritance; A sample class model; Navigation of	
class models;	
Textbook 2: Ch 1,2,3.	
RBT: L1, L2 L3	
Module 3	
System Models: Context models (Sec 5.1). Interaction models (Sec 5.2). Structural models	08
(Sec 5.3). Behavioral models (Sec 5.4). Model-driven engineering (Sec 5.5).	
Design and Implementation : Introduction to RUP (Sec 2.4), Design Principles (Chap 7).	
Object-oriented design using the UML (Sec 7.1). Design patterns (Sec 7.2). Implementation	
issues (Sec 7.3). Open source development (Sec 7.4).	
RBT: L1, L2, L3	

Module 4	
Software Testing: Development testing (Sec 8.1), Test-driven development (Sec 8.2),	08
Release testing (Sec 8.3), User testing (Sec 8.4). Test Automation (Page no 212).	
Software Evolution: Evolution processes (Sec 9.1). Program evolution dynamics (Sec 9.2).	
Software maintenance (Sec 9.3). Legacy system management (Sec 9.4).	
RBT: L1, L2, L3	
Module 5	
Project Planning : Software pricing (Sec 23.1). Plan-driven development (Sec 23.2). Project	08
scheduling (Sec 23.3): Estimation techniques (Sec 23.5). Quality management: Software	
quality (Sec 24.1). Reviews and inspections (Sec 24.3). Software measurement and metrics	
(Sec 24.4). Software standards (Sec 24.2)	
RBT: L1, L2, L3	

Course Outcomes: The student will be able to:

- Design a software system, component, or process to meet desired needs within realistic constraints.
- Assess professional and ethical responsibility
- Function on multi-disciplinary teams
- Use the techniques, skills, and modern engineering tools necessary for engineering practice
- Analyze, design, implement, verify, validate, implement, apply, and maintain software systems or parts of software systems

Question Paper Pattern:

- The question paper will have ten questions.
- Each full Question consisting of 20 marks
- There will be 2 full questions (with a maximum of four sub questions) from each module.
- Each full question will have sub questions covering all the topics under a module.
- The students will have to answer 5 full questions, selecting one full question from each module.

Textbooks:

- 1. Ian Sommerville: Software Engineering, 9th Edition, Pearson Education, 2012. (Listed topics only from Chapters 1,2,3,4, 5, 7, 8, 9, 23, and 24)
- 2. Michael Blaha, James Rumbaugh: Object Oriented Modelling and Design with UML,2nd Edition, Pearson Education,2005.

Reference Books:

- 1. Roger S. Pressman: Software Engineering-A Practitioners approach, 7th Edition, Tata McGraw Hill
- 2. Pankaj Jalote: An Integrated Approach to Software Engineering, Wiley India

DISCRETE MATHEMATICAL STRUCTURES (Effective from the academic year 2018 -2019) SEMESTER – III			
Course Code	18CS36	CIE Marks	40
Number of Contact Hours/Week	3:0:0	SEE Marks	60
Total Number of Contact Hours	40	Exam Hours	03
CDEDITS 2			

CREDITS -3

Course Learning Objectives: This course (18CS36) will enable students to:

- Provide theoretical foundations of computer science to perceive other courses in the programme.
- Illustrate applications of discrete structures: logic, relations, functions, set theory and counting.
- Describe different mathematical proof techniques,
- Illustrate the importance of graph theory in computer science

inustrate the importance of graph theory in computer science	
Module 1	Contact Hours
Fundamentals of Logic: Basic Connectives and Truth Tables, Logic Equivalence – The	08
Laws of Logic, Logical Implication – Rules of Inference. Fundamentals of Logic contd.: The	
Use of Quantifiers, Quantifiers, Definitions and the Proofs of Theorems.	
Text book 1: Chapter2	
RBT: L1, L2, L3	
Module 2	
Properties of the Integers : The Well Ordering Principle – Mathematical Induction,	08
Fundamental Principles of Counting: The Rules of Sum and Product, Permutations,	
Combinations – The Binomial Theorem, Combinations with Repetition.	
Text book 1: Chapter4 – 4.1, Chapter1	
RBT: L1, L2, L3	
Module 3	
Relations and Functions : Cartesian Products and Relations, Functions – Plain and One-to-	08
One, Onto Functions. The Pigeon-hole Principle, Function Composition and Inverse	
Functions.	
Relations: Properties of Relations, Computer Recognition – Zero-One Matrices and Directed	
Graphs, Partial Orders – Hasse Diagrams, Equivalence Relations and Partitions.	
Text book 1: Chapter5, Chapter7 – 7.1 to 7.4	
RBT: L1, L2, L3	
Module 4	
The Principle of Inclusion and Exclusion: The Principle of Inclusion and Exclusion,	08
Generalizations of the Principle, Derangements – Nothing is in its Right Place, Rook	
Polynomials.	
Recurrence Relations: First Order Linear Recurrence Relation, The Second Order Linear	
Homogeneous Recurrence Relation with Constant Coefficients.	
Text book 1: Chapter8 – 8.1 to 8.4, Chapter10 – 10.1, 10.2	
RBT: L1, L2, L3	
Module 5	
Introduction to Graph Theory : Definitions and Examples, Sub graphs, Complements, and	08
Graph Isomorphism,	
Trees: Definitions, Properties, and Examples, Routed Trees, Trees and Sorting, Weighted	
Trees and Prefix Codes	
Text book 1: Chapter11 – 11.1 to 11.2 Chapter12 – 12.1 to 12.4	
RBT: L1, L2, L3	
Course Outcomes: The student will be able to :	

• Use propositional and predicate logic in knowledge representation and truth verification.

- Demonstrate the application of discrete structures in different fields of computer science.
- Solve problems using recurrence relations and generating functions.
- Application of different mathematical proofs techniques in proving theorems in the courses.
- Compare graphs, trees and their applications.

Question Paper Pattern:

- The question paper will have ten questions.
- Each full Question consisting of 20 marks
- There will be 2 full questions (with a maximum of four sub questions) from each module.
- Each full question will have sub questions covering all the topics under a module.
- The students will have to answer 5 full questions, selecting one full question from each module.

Textbooks:

1. Ralph P. Grimaldi: Discrete and Combinatorial Mathematics, 5th Edition, Pearson Education. 2004.

Reference Books:

- 1. Basavaraj S Anami and Venakanna S Madalli: Discrete Mathematics A Concept based approach, Universities Press, 2016
- 2. Kenneth H. Rosen: Discrete Mathematics and its Applications, 6th Edition, McGraw Hill, 2007.
- 3. Jayant Ganguly: A Treatise on Discrete Mathematical Structures, Sanguine-Pearson, 2010.
- 4. D.S. Malik and M.K. Sen: Discrete Mathematical Structures: Theory and Applications, Thomson, 2004.
- 5. Thomas Koshy: Discrete Mathematics with Applications, Elsevier, 2005, Reprint 2008.

ANALOG AND DIGITAL ELECTRONICS LABORATORY (Effective from the academic year 2018 -2019) SEMESTER – III Course Code 18CSL37 CIE Marks 40 Number of Contact Hours/Week 0:2:2 SEE Marks 60 Total Number of Lab Contact Hours 36 Exam Hours 03

Credits – 2

Course Learning Objectives: This course (18CSL37) will enable students to:

This laboratory course enable students to get practical experience in design, assembly and evaluation/testing of

- Analog components and circuits including Operational Amplifier, Timer, etc.
- Combinational logic circuits.
- Flip Flops and their operations
- Counters and registers using flip-flops.
- Synchronous and Asynchronous sequential circuits.
- A/D and D/A converters

Descriptions (if any):

- Simulation packages preferred: Multisim, Modelsim, PSpice or any other relevant.
- For Part A (Analog Electronic Circuits) students must trace the wave form on Tracing sheet / Graph sheet and label trace.
- Continuous evaluation by the faculty must be carried by including performance of a student in both hardware implementation and simulation (if any) for the given circuit.
- A batch not exceeding 4 must be formed for conducting the experiment. For simulation individual student must execute the program.

Laboratory Programs: PART A (Analog Electronic Circuits) Design an astable multivibrator ciruit for three cases of duty cycle (50%, <50% and >50%) 1. using NE 555 timer IC. Simulate the same for any one duty cycle. 2. Using ua 741 Opamp, design a 1 kHz Relaxation Oscillator with 50% duty cycle. And simulate the same. Using ua 741 opamap, design a window comparate for any given UTP and LTP. And 3. simulate the same. **PART B (Digital Electronic Circuits)** 4. Design and implement Half adder, Full Adder, Half Subtractor, Full Subtractor using basic gates. And implement the same in HDL. Given a 4-variable logic expression, simplify it using appropriate technique and realize the 5. simplified logic expression using 8:1 multiplexer IC. And implement the same in HDL. Realize a J-K Master / Slave Flip-Flop using NAND gates and verify its truth table. And 6. implement the same in HDL. Design and implement code converter I)Binary to Gray (II) Gray to Binary Code using basic 7. 8. Design and implement a mod-n (n<8) synchronous up counter using J-K Flip-Flop ICs and demonstrate its working. Design and implement an asynchronous counter using decade counter IC to count up from 0 9. to n (n<=9) and demonstrate on 7-segment display (using IC-7447)

- **Laboratory Outcomes**: The student should be able to:
 - Use appropriate design equations / methods to design the given circuit.
 - Examine and verify the design of both analog and digital circuits using simulators.
 - Make us of electronic components, ICs, instruments and tools for design and testing of circuits

for the given the appropriate inputs.

• Compile a laboratory journal which includes; aim, tool/instruments/software/components used, design equations used and designs, schematics, program listing, procedure followed, relevant theory, results as graphs and tables, interpreting and concluding the findings.

Conduct of Practical Examination:

- Experiment distribution
 - For laboratories having only one part: Students are allowed to pick one experiment from the lot with equal opportunity.
 - o For laboratories having PART A and PART B: Students are allowed to pick one experiment from PART A and one experiment from PART B, with equal opportunity.
- Change of experiment is allowed only once and marks allotted for procedure to be made zero of the changed part only.
- Marks Distribution (Courseed to change in accoradance with university regulations)
 - a) For laboratories having only one part Procedure + Execution + Viva-Voce: 15+70+15 = 100 Marks
 - b) For laboratories having PART A and PART B
 - i. Part A Procedure + Execution + Viva = 6 + 28 + 6 = 40 Marks
 - ii. Part B Procedure + Execution + Viva = 9 + 42 + 9 = 60 Marks

(Effective from t	CTURES LABO he academic yea CMESTER – III		
Course Code	18CSL38	CIE Marks	40
Number of Contact Hours/Week	0:2:2	SEE Marks	60
Total Number of Lab Contact Hours	36	Exam Hours	03
	Credits - 2		

Course Learning Objectives: This course (18CSL38) will enable students to:

This laboratory course enable students to get practical experience in design, develop, implement, analyze and evaluation/testing of

- Asymptotic performance of algorithms.
- Linear data structures and their applications such as stacks, queues and lists
- Non-Linear data structures and their applications such as trees and graphs

• So	rting and searching algorithms
Description	ns (if any):
• Im	plement all the programs in 'C / C++' Programming Language and Linux / Windows as OS.
Programs	
1.	Design, Develop and Implement a menu driven Program in C for the following array
	operations.
	a. Creating an array of N Integer Elements
	b. Display of array Elements with Suitable Headings
	c. Inserting an Element (ELEM) at a given valid Position (POS)
	d. Deleting an Element at a given valid Position (POS)
	e. Exit.
	Support the program with functions for each of the above operations.
2.	Design, Develop and Implement a Program in C for the following operations on Strings.
	a. Read a main String (STR), a Pattern String (PAT) and a Replace String (REP)
	b. Perform Pattern Matching Operation: Find and Replace all occurrences of PAT in
	STR with REP if PAT exists in STR. Report suitable messages in case PAT does not
	exist in STR
	Support the program with functions for each of the above operations. Don't use Built-in functions.
3.	Design, Develop and Implement a menu driven Program in C for the following operations on
3.	STACK of Integers (Array Implementation of Stack with maximum size MAX)
	a. Push an Element on to Stack
	b. Pop an Element from Stack
	c. Demonstrate how Stack can be used to check Palindrome
	d. Demonstrate Overflow and Underflow situations on Stack
	e. Display the status of Stack
	f. Exit
	Support the program with appropriate functions for each of the above operations
	a approximation of programme and a second of the second of
4.	Design, Develop and Implement a Program in C for converting an Infix Expression to Postfix
	Expression. Program should support for both parenthesized and free parenthesized
	expressions with the operators: +, -, *, /, % (Remainder), ^ (Power) and alphanumeric
	operands.
5.	Design, Develop and Implement a Program in C for the following Stack Applications
	a. Evaluation of Suffix expression with single digit operands and operators: +, -, *, /, %,
	^
	b. Solving Tower of Hanoi problem with n disks
<u> </u>	

Circular QUEUE of Characters (Array Implementation of Queue with maximum size MAX) a. Insert an Element on to Circular QUEUE b. Delete an Element from Circular QUEUE c. Demonstrate Overflow and Underflow situations on Circular QUEUE d. Display the status of Circular QUEUE e. Exit Support the program with appropriate functions for each of the above operations 7. Design, Develop and Implement a menu driven Program in C for the following operations or Singly Linked List (SLL) of Student Data with the fields: USN, Name, Programme, Sem PhNo a. Create a SLL of N Students Data by using front insertion. b. Display the status of SLL and count the number of nodes in it c. Perform Insertion / Deletion at End of SLL d. Perform Insertion / Deletion at Front of SLL(Demonstration of stack) e. Exit 8. Design, Develop and Implement a menu driven Program in C for the following operations or Doubly Linked List (DLL) of Employee Data with the fields: SSN, Name, Dept, Designation Sal, PhNo a. Create a DLL of N Employees Data by using end insertion. b. Display the status of DLL and count the number of nodes in it c. Perform Insertion and Deletion at End of DLL
b. Delete an Element from Circular QUEUE c. Demonstrate Overflow and Underflow situations on Circular QUEUE d. Display the status of Circular QUEUE e. Exit Support the program with appropriate functions for each of the above operations 7. Design, Develop and Implement a menu driven Program in C for the following operations or Singly Linked List (SLL) of Student Data with the fields: USN, Name, Programme, Sem PhNo a. Create a SLL of N Students Data by using front insertion. b. Display the status of SLL and count the number of nodes in it c. Perform Insertion / Deletion at End of SLL d. Perform Insertion / Deletion at Front of SLL(Demonstration of stack) e. Exit 8. Design, Develop and Implement a menu driven Program in C for the following operations or Doubly Linked List (DLL) of Employee Data with the fields: SSN, Name, Dept, Designation Sal, PhNo a. Create a DLL of N Employees Data by using end insertion. b. Display the status of DLL and count the number of nodes in it
c. Demonstrate Overflow and Underflow situations on Circular QUEUE d. Display the status of Circular QUEUE e. Exit Support the program with appropriate functions for each of the above operations 7. Design, Develop and Implement a menu driven Program in C for the following operations or Singly Linked List (SLL) of Student Data with the fields: USN, Name, Programme, Sem PhNo a. Create a SLL of N Students Data by using front insertion. b. Display the status of SLL and count the number of nodes in it c. Perform Insertion / Deletion at End of SLL d. Perform Insertion / Deletion at Front of SLL(Demonstration of stack) e. Exit 8. Design, Develop and Implement a menu driven Program in C for the following operations or Doubly Linked List (DLL) of Employee Data with the fields: SSN, Name, Dept, Designation Sal, PhNo a. Create a DLL of N Employees Data by using end insertion. b. Display the status of DLL and count the number of nodes in it
d. Display the status of Circular QUEUE e. Exit Support the program with appropriate functions for each of the above operations 7. Design, Develop and Implement a menu driven Program in C for the following operations or Singly Linked List (SLL) of Student Data with the fields: USN, Name, Programme, Sem PhNo a. Create a SLL of N Students Data by using front insertion. b. Display the status of SLL and count the number of nodes in it c. Perform Insertion / Deletion at End of SLL d. Perform Insertion / Deletion at Front of SLL(Demonstration of stack) e. Exit 8. Design, Develop and Implement a menu driven Program in C for the following operations or Doubly Linked List (DLL) of Employee Data with the fields: SSN, Name, Dept, Designation Sal, PhNo a. Create a DLL of N Employees Data by using end insertion. b. Display the status of DLL and count the number of nodes in it
e. Exit Support the program with appropriate functions for each of the above operations 7. Design, Develop and Implement a menu driven Program in C for the following operations or Singly Linked List (SLL) of Student Data with the fields: USN, Name, Programme, Sem PhNo a. Create a SLL of N Students Data by using front insertion. b. Display the status of SLL and count the number of nodes in it c. Perform Insertion / Deletion at End of SLL d. Perform Insertion / Deletion at Front of SLL(Demonstration of stack) e. Exit 8. Design, Develop and Implement a menu driven Program in C for the following operations or Doubly Linked List (DLL) of Employee Data with the fields: SSN, Name, Dept, Designation Sal, PhNo a. Create a DLL of N Employees Data by using end insertion. b. Display the status of DLL and count the number of nodes in it
Support the program with appropriate functions for each of the above operations 7. Design, Develop and Implement a menu driven Program in C for the following operations or Singly Linked List (SLL) of Student Data with the fields: USN, Name, Programme, Sem PhNo a. Create a SLL of N Students Data by using front insertion. b. Display the status of SLL and count the number of nodes in it c. Perform Insertion / Deletion at End of SLL d. Perform Insertion / Deletion at Front of SLL(Demonstration of stack) e. Exit 8. Design, Develop and Implement a menu driven Program in C for the following operations or Doubly Linked List (DLL) of Employee Data with the fields: SSN, Name, Dept, Designation Sal, PhNo a. Create a DLL of N Employees Data by using end insertion. b. Display the status of DLL and count the number of nodes in it
 7. Design, Develop and Implement a menu driven Program in C for the following operations or Singly Linked List (SLL) of Student Data with the fields: USN, Name, Programme, Sem PhNo a. Create a SLL of N Students Data by using front insertion. b. Display the status of SLL and count the number of nodes in it c. Perform Insertion / Deletion at End of SLL d. Perform Insertion / Deletion at Front of SLL(Demonstration of stack) e. Exit 8. Design, Develop and Implement a menu driven Program in C for the following operations or Doubly Linked List (DLL) of Employee Data with the fields: SSN, Name, Dept, Designation Sal, PhNo a. Create a DLL of N Employees Data by using end insertion. b. Display the status of DLL and count the number of nodes in it
Singly Linked List (SLL) of Student Data with the fields: USN, Name, Programme, Sem PhNo a. Create a SLL of N Students Data by using front insertion. b. Display the status of SLL and count the number of nodes in it c. Perform Insertion / Deletion at End of SLL d. Perform Insertion / Deletion at Front of SLL(Demonstration of stack) e. Exit 8. Design, Develop and Implement a menu driven Program in C for the following operations or Doubly Linked List (DLL) of Employee Data with the fields: SSN, Name, Dept, Designation Sal, PhNo a. Create a DLL of N Employees Data by using end insertion. b. Display the status of DLL and count the number of nodes in it
 a. Create a SLL of N Students Data by using front insertion. b. Display the status of SLL and count the number of nodes in it c. Perform Insertion / Deletion at End of SLL d. Perform Insertion / Deletion at Front of SLL(Demonstration of stack) e. Exit 8. Design, Develop and Implement a menu driven Program in C for the following operations or Doubly Linked List (DLL) of Employee Data with the fields: SSN, Name, Dept, Designation Sal, PhNo a. Create a DLL of N Employees Data by using end insertion. b. Display the status of DLL and count the number of nodes in it
 b. Display the status of SLL and count the number of nodes in it c. Perform Insertion / Deletion at End of SLL d. Perform Insertion / Deletion at Front of SLL(Demonstration of stack) e. Exit 8. Design, Develop and Implement a menu driven Program in C for the following operations or Doubly Linked List (DLL) of Employee Data with the fields: SSN, Name, Dept, Designation Sal, PhNo a. Create a DLL of N Employees Data by using end insertion. b. Display the status of DLL and count the number of nodes in it
 c. Perform Insertion / Deletion at End of SLL d. Perform Insertion / Deletion at Front of SLL(Demonstration of stack) e. Exit 8. Design, Develop and Implement a menu driven Program in C for the following operations or Doubly Linked List (DLL) of Employee Data with the fields: SSN, Name, Dept, Designation Sal, PhNo a. Create a DLL of N Employees Data by using end insertion. b. Display the status of DLL and count the number of nodes in it
 d. Perform Insertion / Deletion at Front of SLL(Demonstration of stack) e. Exit 8. Design, Develop and Implement a menu driven Program in C for the following operations or Doubly Linked List (DLL) of Employee Data with the fields: SSN, Name, Dept, Designation Sal, PhNo a. Create a DLL of N Employees Data by using end insertion. b. Display the status of DLL and count the number of nodes in it
 e. Exit 8. Design, Develop and Implement a menu driven Program in C for the following operations or Doubly Linked List (DLL) of Employee Data with the fields: SSN, Name, Dept, Designation Sal, PhNo a. Create a DLL of N Employees Data by using end insertion. b. Display the status of DLL and count the number of nodes in it
 8. Design, Develop and Implement a menu driven Program in C for the following operations or Doubly Linked List (DLL) of Employee Data with the fields: SSN, Name, Dept, Designation Sal, PhNo a. Create a DLL of N Employees Data by using end insertion. b. Display the status of DLL and count the number of nodes in it
Doubly Linked List (DLL) of Employee Data with the fields: SSN, Name, Dept, Designation Sal, PhNo a. Create a DLL of N Employees Data by using end insertion. b. Display the status of DLL and count the number of nodes in it
Sal, PhNoa. Create a DLL of N Employees Data by using <i>end insertion</i>.b. Display the status of DLL and count the number of nodes in it
a. Create a DLL of N Employees Data by using <i>end insertion</i>.b. Display the status of DLL and count the number of nodes in it
b. Display the status of DLL and count the number of nodes in it
* •
c. Perform Insertion and Deletion at End of DLL
d. Perform Insertion and Deletion at Front of DLL
e. Demonstrate how this DLL can be used as Double Ended Queue.
f. Exit
9. Design, Develop and Implement a Program in C for the following operationson Singly
Circular Linked List (SCLL) with header nodes
a. Represent and Evaluate a Polynomial $P(x,y,z) = 6x^2y^2z-4yz^5+3x^3yz+2xy^5z-2xyz^3$
b. Find the sum of two polynomials POLY1(x,y,z) and POLY2(x,y,z) and store the
result in POLYSUM(x,y,z) Support the program with appropriate functions for each of the above operations
10. Design, Develop and Implement a menu driven Program in C for the following operations or
Binary Search Tree (BST) of Integers .
a. Create a BST of N Integers: 6, 9, 5, 2, 8, 15, 24, 14, 7, 8, 5, 2
b. Traverse the BST in Inorder, Preorder and Post Order
c. Search the BST for a given element (KEY) and report the appropriate message
d. Exit
11. Design, Develop and Implement a Program in C for the following operations on Graph(G)
of Cities
a. Create a Graph of N cities using Adjacency Matrix.
b. Print all the nodes reachable from a given starting node in a digraph using DFS/BFS
method
12. Given a File of N employee records with a set K of Keys (4-digit) which uniquely determine
the records in file F. Assume that file F is maintained in memory by a Hash Table (HT) of m
memory locations with L as the set of memory addresses (2-digit) of locations in HT. Let the
keys in K and addresses in L are Integers. Design and develop a Program in C that uses Hash
function H: K \rightarrow L as H(K)=K mod m (remainder method), and implement hashing
technique to map a given key K to the address space L. Resolve the collision (if any) using
linear probing.
Laboratory Outcomes: The student should be able to:

- Analyze and Compare various linear and non-linear data structures
- Code, debug and demonstrate the working nature of different types of data structures and their applications
- Implement, analyze and evaluate the searching and sorting algorithms
- Choose the appropriate data structure for solving real world problems

Conduct of Practical Examination:

- Experiment distribution
 - o For laboratories having only one part: Students are allowed to pick one experiment from the lot with equal opportunity.
 - o For laboratories having PART A and PART B: Students are allowed to pick one experiment from PART A and one experiment from PART B, with equal opportunity.
- Change of experiment is allowed only once and marks allotted for procedure to be made zero of the changed part only.
- Marks Distribution (Courseed to change in accoradance with university regulations)
 - c) For laboratories having only one part Procedure + Execution + Viva-Voce: 15+70+15 = 100 Marks
 - d) For laboratories having PART A and PART B
 - i. Part A Procedure + Execution + Viva = 6 + 28 + 6 = 40 Marks
 - ii. Part B Procedure + Execution + Viva = 9 + 42 + 9 = 60 Marks

B. E. Common to all Programmes Outcome Based Education (OBE) and Choice Based Credit System (CBCS)

SEMESTER -II / III / IV

Aadalitha Kannada

Course Code	18KAK28/39/49		
Teaching Hours/Week (L:T:P)	(0:2:0)	CIE Marks	100
Credits	01		

DqÀ½vÀ PÀ£ÀßqÀ PÀ°PÉAiÀÄ GzÉÝñÀUÀ¼ÀÄ:

- ¥ÀzÀ« «zÁåyð¼ÁVgÀĪÀÅzÀjAzÀ DqÀ½vÀ PÀ£ÀßqÀzÀ ¥ÀjZÀAiÀÄ ªÀiÁrPÉÆqÀĪÀÅzÀÄ.
- «zÁåyðUÀ¼À°è PÀ£ÀßqÀ "sÁµÉAiÀÄ ªÁåPÀgÀtzÀ §UÉÎ CjªÀÅ ªÀÄÆr¸ÀĪÀÅzÀÄ.
- PÀ£ÀßqÀ "sÁµÁ gÀZÀ£ÉAiÀÄ °è£À ¤AiÀĪÀÄUÀ¼À£ÀÄß ¥ÀjZÀ¬Ä ÄĪàÅzÀÄ.
- PÀ£ÀβqÀ "sÁμÁ §gÀ°ÀzÀ°è PÀAqÀħgÀĪÀ zÉÆÃμÀUÀ¼ÀÄ °ÁUÀÆ CªÀÅUÀ¼À ¤ªÁgÀuÉ.
 ªÄÄvÀÄÛ "ÉÃR£À a°ÉβUÀ¼À£ÀÄβ ¥ÀjZÀ¬Ä¸ÀĪÀÅzÀÄ.
- ¸ÁªÀiÁ£Àå CfðUÀ¼ÀÄ, ¸ÀPÁðj ªÀÄvÀÄÛ CgÉ ¸ÀPÁðj ¥ÀvÀæªÀåªÀ°ÁgÀzÀ §UÉÎ CjªÀÅ
 ªÀÄÆr¸ÀĪÀÅzÀÄ.
- "sÁµÁAvÀgÀ "ÀÄvÀÄÛ ¥Àæ§AzsÀ gÀZÀ£É §UÉÎ C¸ÀQÛ "ÀÄÆr¸ÀÄ"AÅZÀÄ.
- Pˣ˧qÀ "sÁµÁ"sÁå,À "ÀÄvÀÄÛ¸Á"ÀiÁ£Àå PÀ£ÀßqÀ "ÁUÀÆ DqÀ½vÀ PÀ£ÀßqÀzÀ
 ¥ÀzÀUÀ¼À ¥ÀjZÀAiÀÄ "ÀiÁrPÉÆqÀÄ"ÀÅzÀÄ.

¥Àj«r (¥ÀoÀå¥ÀĸÀÛPÀzÀ°ègÀĪÀ «µÀAiÀÄUÀ¼À ¥ÀnÖ)

CzsÁåAiÀÄ – 1 PÀ£ÀßqÀ"sÁµÉ – ¸ÀAQë¥ÀÛ «ªÀgÀuÉ.

CzsÁåAiÀÄ – 2 "sÁµÁ ¥ÀæAiÉÆÃUÀzÀ -ÁèUÀĪÀ -ÉÆÃ¥ÀzÉÆÃµÀUÀ¼ÀÄ ªÀÄvÀÄÛ CªÀÅUÀ¼À ¤ªÁgÀuÉ.

CzsÁåAiÀÄ – 3 ÉÃR£À aºÉßUÀ¼ÀÄ ªÀÄvÀÄÛ CªÀÅUÀ¼À G¥ÀAiÉÆÃUÀ.

CzsÁåAiÀÄ – 4¥ÀvÀæ ªÀåªÀ°ÁgÀ.

CzsÁåAiÀÄ – 5 DgÀ½vÀ ¥ÀvÀæUÀ¼ÀÄ.

CzsÁåAiÀÄ – 6 ÀPÁðgÀzÀ DzÉñÀ ¥ÀvÀæUÀ¼ÀÄ.

CzsÁåAiÀÄ – 7 ¸ÀAQë¥ÀÛ ¥Àæ§AzsÀ gÀZÀ£É (¦æ¸Éʸï gÉÊnAUï), ¥Àæ§AzsÀ ªÀÄvÀÄÛ "sÁµÁAvÀgÀ.

CzsÁåAiÀÄ – 8 PÀ£ÀßqÀ ±À§Ý ÀAUÀæ°À.

CzsÁåAiÀÄ – 9 PÀA¥ÀÆålgï °ÁÜÀÆ ªÀiÁ»w vÀAvÀæeÁÕ£À.

CzsÁåAiÀÄ – 10 ¥Áj¨sÁ¶PÀ DqÀ½vÀ PÀ£ÀβqÀ ¥ÀzÀUÀ¼ÀÄ ªÀÄvÀÄÛ vÁAwæPÀ/ PÀA¥ÀÆålgï ¥Áj¨sÁ¶PÀ ¥ÀzÀUÀ¼ÀÄ.

DqÀ½vÀ PÀ£ÀßqÀ PÀ°PÉAiÀÄ ¥sÀ°vÁA±ÀÀUÀ¼ÀÄ:

- DqÀ½vÀ "sÁµÉ PÀ£ÀßqÀzÀ ¥ÀjZÀAiÀĪÁUÀÄvÀÛzÉ.
- «zÁåyðUÀ¼À°è PÀ£ÀßqÀ "sÁµÉAiÀÄ ªÁåPÀgÀtzÀ §UÉÎ CjªÀÅ ªÀÄÆqÀÄvÀÛzÉ.
- Pˣ˧qÀ "sÁµÁ gÀZÀ£ÉAiÀİè£À ¤AiÀĪÀÄUÀ¼ÀÄ ªÀÄvÀÄÛ ¯ÉÃR£À a°ÉßUÀ¼ÀÄ ¥ÀjZÀ¬Ä¸À®àqÀÄvÀÛªÉ.
- ÁªÀiÁ£Àå CfðUÀ¼ÀÄ, ¸ÀPÁðj ªÀÄvÀÄÛ CgÉ ¸ÀPÁðj ¥ÀvÀæªÀåªÀ°ÁgÀzÀ §UÉÎ CjªÀÅ
 ªÀÄÆqÀÄvÀÛzÉ.
- "sÁµÁAvÀgÀ "ÀÄvÀÄÛ ¥Àæ§AzsÀ gÀZÀ£É §UÉÎ C ÀQÛ "ÀÄÆqÀÄvÀÛzÉ.
- Pˣ˧qÀ "sÁµÁ"sÁå¸À "ÀÄvÀÄÛ¸Á"ÀiÁ£Àå PÀ£ÀßqÀ "ÁUÀÆ DqÀ½vÀ PÀ£ÀßqÀzÀ
 ¥ÀzÀUÀ¼AÄ ¥ÀjZÀ¬Ä¸À®àqÀÄvÀÛ"É.

¥ÀjÃPÉëAiÀÄ «zsÁ£À : ¤gÀAvÀgÀ DAvÀjPÀ aÀiË®åaÀiÁ¥À£À - CIE (Continuous Internal Evaluation):

PÁ-ÉÃdÄ ªÀÄlÖzÀ°èAiÉÄ DAvÀjPÀ ¥ÀjÃPÉëAiÀÄ£ÀÄß 100 CAPÀUÀ½UÉ «±Àé«zÁå®AiÀÄzÀ

¤AiÀĪÀÄUÀ¼ÀÄ ªÀÄvÀÄÛ ¤zÉðñÀ£ÀzÀAvÉ £ÀqɸÀvÀPÀÌzÀÄÝ.

¥ÀoÀå¥ÀĸÀÛPÀ : DqÀ½vÀ PÀ£ÀßqÀ ¥ÀoÀå ¥ÀĸÀÛPÀ (Kannada for Administration) ÀÀA¥ÁzÀPÀgÀÄ

qÁ. J⁻ï. w^aÉÄäñÀ

¥ÉÆæ. «. PÉñÀªÀªÀÄÆwð

B. E. Common to all Programmes Outcome Based Education (OBE) and Choice Based Credit System (CBCS) SEMESTER –II & III/IV Vyavaharika Kannada

Course Code	18KVK28/39/49		
Teaching Hours/Week (L:T:P)	(0:2:0)	CIE Marks	100
Credits	01		

Course Learning Objectives:

The course will enable the students to understand Kannada and communicate in Kannada language.

Table of Contents:

- Chapter 1: Vyavaharika kannada Parichaya (Introduction to Vyavaharika Kannada).
- Chapter 2: Kannada Aksharamale haagu uchcharane (Kannada Alpabets and Pronunciation).
- Chapter 3: Sambhashanegaagi Kannada Padagalu (Kannada Vocabulary for Communication).
- Chapter 4: Kannada Grammar in Conversations (Sambhashaneyalli Kannada Vyakarana).
- Chapter 5: Activities in Kannada.

Course Outcomes:

At the end of the course, the student will be able to understand Kannada and communicate in Kannada language.

¥ÀjÃPÉëAiÀÄ «zsÁ£À : ¤gÀAvÀgÀ DAvÀjPÀ ªÀiË®åªÀiÁ¥À£À - CIE (Continuous Internal Evaluation):

PÁ¯ÉÃdÄ ªÀÄlÖzÀ°èAiÉÄ DAvÀjPÀ ¥ÀjÃPÉëAiÀÄ£ÀÄß 100 CAPÀUÀ½UÉ «±Àé«zÁå®AiÀÄzÀ

¤AiÀäªÀÄUÀ¼ÀÄ ªÀÄvÀÄÛ ¤zÉðñÀ£ÀzÀAvÉ £ÀqɸÀvÀPÀÌzÀÄÝ.

Textbook (¥ÀoÀå¥ÀĸÀÛPÀ): ªÁåªÀºÁjPÀ PÀ£ÀßqÀ ¥ÀoÀå ¥ÀĸÀÛPÀ (Vyavaharika Kannada Text Book)

> ¸ÀÀA¥ÁzÀPÀgÀÄ qÁ. J¯ï. wªÉÄäñÀ ¥ÉÆæ. «. PÉñÀªÀªÀÄÆwð

¥ÀæPÀluÉ: ¥Àæ¸ÁgÁAUÀ, «±ÉéñÀégÀAiÀÄå vÁAwæPÀ «±Àé«zÁå®AiÀÄ, "ɼÀUÁ«.

B. E. Common to all Programmes

Outcome Based Education (OBE) and Choice Based Credit System (CBCS) SEMESTER - III

CONSTITUTION OF INDIA, PROFESSIONAL ETHICS AND CYBER LAW (CPC)

Course Code	18CPC39/49	CIE Marks	40
Teaching Hours/Week (L:T:P)	(1:0:0)	SEE Marks	60
Credits	01	Exam Hours	02

Course Learning Objectives: To

- know the fundamental political codes, structure, procedures, powers, and duties of Indian government institutions, fundamental rights, directive principles, and the duties of citizens
- Understand engineering ethics and their responsibilities; identify their individual roles and ethical responsibilities towards society.
- Know about the cybercrimes and cyber laws for cyber safety measures.

Module-1

Introduction to Indian Constitution:

The Necessity of the Constitution, The Societies before and after the Constitution adoption. Introduction to the Indian constitution, The Making of the Constitution, The Role of the Constituent Assembly - Preamble and Salient features of the Constitution of India. Fundamental Rights and its Restriction and limitations in different Complex Situations. Directive Principles of State Policy (DPSP) and its present relevance in our society with examples. Fundamental Duties and its Scope and significance in Nation building.

Module-2

Union Executive and State Executive:

Parliamentary System, Federal System, Centre-State Relations. Union Executive – President, Prime Minister, Union Cabinet, Parliament - LS and RS, Parliamentary Committees, Important Parliamentary Terminologies. Supreme Court of India, Judicial Reviews and Judicial Activism. State Executives – Governor, Chief Minister, State Cabinet, State Legislature, High Court and Subordinate Courts, Special Provisions (Articles 370.371,371J) for some States.

Module-3

Elections, Amendments and Emergency Provisions:

Elections, Electoral Process, and Election Commission of India, Election Laws. Amendments - Methods in Constitutional Amendments (How and Why) and Important Constitutional Amendments. Amendments - 7,9,10,12,42,44, 61, 73,74, ,75, 86, and 91,94,95,100,101,118 and some important Case Studies. Emergency Provisions, types of Emergencies and its consequences.

Constitutional special provisions:

Special Provisions for SC and ST, OBC, Women, Children and Backward Classes.

Module-4

Professional / Engineering Ethics:

Scope & Aims of Engineering & Professional Ethics - Business Ethics, Corporate Ethics, Personal Ethics. Engineering and Professionalism, Positive and Negative Faces of Engineering Ethics, Code of Ethics as defined in the website of Institution of Engineers (India): Profession, Professionalism, and Professional Responsibility. Clash of Ethics, Conflicts of Interest. Responsibilities in Engineering Responsibilities in Engineering and Engineering Standards, the impediments to Responsibility. Trust and Reliability in Engineering, IPRs (Intellectual Property Rights), Risks, Safety and liability in Engineering

Module-5

Internet Laws, Cyber Crimes and Cyber Laws:

Internet and Need for Cyber Laws, Modes of Regulation of Internet, Types of cyber terror capability, Net neutrality, Types of Cyber Crimes, India and cyber law, Cyber Crimes and the information Technology Act 2000, Internet Censorship. Cybercrimes and enforcement agencies.

Course Outcomes: On completion of this course, students will be able to,

CO 1: Have constitutional knowledge and legal literacy.

CO 2: Understand Engineering and Professional ethics and responsibilities of Engineers.

CO 3: Understand the the cybercrimes and cyber laws for cyber safety measures.

Question paper pattern for SEE and CIE:

• The SEE question paper will be set for 100 marks and the marks scored by the students will proportionately be reduced to 60. The pattern of the question paper will be objective type (MCQ).

• For the award of 40 CIE marks, refer the University regulations 2018.

Sl.	Title of the Book	Name of the	Name of the	Edition and Year
No.		Author/s	Publisher	
Textboo	k/s			
1	Constitution of India,	Shubham Singles,		2018
	Professional Ethics and Human	Charles E. Haries,	Cengage Learning	
	Rights	and et al	India	
2	Cyber Security and Cyber Laws	Alfred Basta and et	Cengage Learning	2018
		al	India	
Referen	ce Books			
3	Introduction to the	Durga Das Basu	Prentice –Hall,	2008.
	Constitution of India			
4	Engineering Ethics	M. Govindarajan, S.	Prentice –Hall,	2004
		Natarajan, V. S.		
		Senthilkumar		

B. E. Common to all Programmes

Outcome Based Education (OBE) and Choice Based Credit System (CBCS) SEMESTER - III

ADDITIONAL MATHEMATICS – I

(Mandatory Learning Course: Common to All Programmes)

(A Bridge course for Lateral Entry students under Diploma quota to BE/B. Tech. programmes)

Course Code	18MATDIP31	CIE Marks	40
Teaching Hours/Week (L:T:P)	(2:2:0)	SEE Marks	60
Credits	0	Exam Hours	03

Course Learning Objectives:

- To provide basic concepts of complex trigonometry, vector algebra, differential and integral calculus.
- To provide an insight into vector differentiation and first order ODE's.

Module-1

Complex Trigonometry: Complex Numbers: Definitions and properties. Modulus and amplitude of a complex number, Argand's diagram, De-Moivre's theorem (without proof).

Vector Algebra: Scalar and vectors. Addition and subtraction and multiplication of vectors- Dot and Cross products, problems.

Module-2

Differential Calculus: Review of successive differentiation-illustrative examples. Maclaurin's series expansions-Illustrative examples. Partial Differentiation: Euler's theorem-problems on first order derivatives only. Total derivatives-differentiation of composite functions. Jacobians of order two-Problems.

Module-3

Vector Differentiation: Differentiation of vector functions. Velocity and acceleration of a particle moving on a space curve. Scalar and vector point functions. Gradient, Divergence, Curl-simple problems. Solenoidal and irrotational vector fields-Problems.

Module-4

Integral Calculus: Review of elementary integral calculus. Reduction formulae for sinⁿx, cosⁿx (with proof) and sin^mxcosⁿx (without proof) and evaluation of these with standard limits-Examples. Double and triple integrals-Simple examples.

Module-5

Ordinary differential equations (ODE's. Introduction-solutions of first order and first-degree differential equations: exact, linear differential equations. Equations reducible to exact and Bernoulli's equation.

Course Outcomes: At the end of the course the student will be able to:

- CO1: Apply concepts of complex numbers and vector algebra to analyze the problems arising in related area.
- CO2: Use derivatives and partial derivatives to calculate rate of change of multivariate functions.
- CO3: Analyze position, velocity and acceleration in two and three dimensions of vector valued functions.
- CO4: Learn techniques of integration including the evaluation of double and triple integrals.
- CO5: Identify and solve first order ordinary differential equations.

Question paper pattern:

- The question paper will have ten full questions carrying equal marks.
- Each full question will be for 20 marks.
- There will be two full questions (with a maximum of four sub- questions) from each module.
- Each full question will have sub- question covering all the topics under a module.
- The students will have to answer five full questions, selecting one full question from each module.

Sl No	Title of the Book	Name of the Author/s	Name of the Publisher	Edition and Year
Textb	ook			
1	Higher Engineering Mathematics	B. S. Grewal	Khanna Publishers	43 rd Edition, 2015
Refere	Reference Books			
1	Advanced Engineering Mathematics	E. Kreyszig	John Wiley & Sons	10 th Edition, 2015
2	Engineering Mathematics	N. P .Bali and	Laxmi Publishers	7th Edition, 2007
		Manish Goyal		
3	Engineering Mathematics Vol. I	Rohit Khurana	Cengage Learning	1 st Edition, 2015

B. E. COMMON TO ALL PROGRAMMES

Choice Based Credit System (CBCS) and Outcome Based Education (OBE) SEMESTER - IV

COMPLEX ANALYSIS, PROBABILITY AND STATISTICAL METHODS

(Common to all programmes)

[As per Choice Based Credit System (CBCS) scheme]

Course Code	18MAT41	CIE Marks	40
Teaching Hours/Week (L:T:P)	(2:2:0)	SEE Marks	60
Credits	03	Exam Hours	03

Course Learning Objectives:

- To provide an insight into applications of complex variables, conformal mapping and special functions arising in potential theory, quantum mechanics, heat conduction and field theory.
- To develop probability distribution of discrete, continuous random variables and joint probability distribution occurring in digital signal processing, design engineering and microwave engineering.

Module-1

Calculus of complex functions: Review of function of a complex variable, limits, continuity, and differentiability. Analytic functions: Cauchy-Riemann equations in Cartesian and polar forms and consequences.

Construction of analytic functions: Milne-Thomson method-Problems.

Module-2

Conformal transformations: Introduction. Discussion of transformations: $w = Z^2$, $w = e^z$, $w = z + \frac{1}{2}$, $(z \neq 0)$. Bilinear transformations- Problems.

Complex integration: Line integral of a complex function-Cauchy's theorem and Cauchy's integral formula and problems.

Module-3

Probability Distributions: Review of basic probability theory. Random variables (discrete and continuous), probability mass/density functions. Binomial, Poisson, exponential and normal distributions- problems (No derivation for mean and standard deviation)-Illustrative examples.

Module-4

Statistical Methods: Correlation and regression-Karl Pearson's coefficient of correlation and rank correlation -problems. Regression analysis- lines of regression –problems.

Curve Fitting: Curve fitting by the method of least squares- fitting the curves of the form-

y = ax + b, $y = ax^b$ and $y = ax^2 + bx + c$.

Module-5

Joint probability distribution: Joint Probability distribution for two discrete random variables, expectation and covariance.

Sampling Theory: Introduction to sampling distributions, standard error, Type-I and Type-II errors. Test of hypothesis for means, student's t-distribution, Chi-square distribution as a test of goodness of fit.

Course Outcomes: At the end of the course the student will be able to:

- Use the concepts of analytic function and complex potentials to solve the problems arising in electromagnetic field theory.
- Utilize conformal transformation and complex integral arising in aerofoil theory, fluid flow visualization and image processing.
- Apply discrete and continuous probability distributions in analyzing the probability models arising in engineering field.
- Make use of the correlation and regression analysis to fit a suitable mathematical model for the statistical data.

• Construct joint probability distributions and demonstrate the validity of testing the hypothesis.

Question paper pattern:

- The question paper will have ten full questions carrying equal marks.
- Each full question will be for 20 marks.
- There will be two full questions (with a maximum of four sub- questions) from each module.

Sl. No.	Title of the Book	Name of the Author/s	Name of the Publisher	Edition and Year
Textboo	ks			
1	Advanced Engineering Mathematics	E. Kreyszig	John Wiley & Sons	10 th Edition,2016
2	Higher Engineering Mathematics	B. S. Grewal	Khanna Publishers	44 th Edition, 2017
3	Engineering Mathematics	Srimanta Pal et al	Oxford University Press	3 rd Edition,2016
Referen	ce Books			
1	Advanced Engineering Mathematics	C. Ray Wylie, Louis C.Barrett	McGraw-Hill	6 th Edition 1995
2	Introductory Methods of Numerical Analysis	S.S.Sastry	Prentice Hall of India	4 th Edition 2010
3	Higher Engineering Mathematics	B. V. Ramana	McGraw-Hill	11 th Edition,2010
4	A Text Book of Engineering Mathematics	N. P. Bali and Manish Goyal	Laxmi Publications	2014
5	Advanced Engineering Mathematics	Chandrika Prasad and Reena Garg	Khanna Publishing,	2018

Web links and Video Lectures:

- 1. http://nptel.ac.in/courses.php?disciplineID=111
- 2. http://www.class-central.com/subject/math(MOOCs)
- 3. http://academicearth.org/
- 4. VTU EDUSAT PROGRAMME 20

		OF ALGORITHMS c year 2018 -2019)		
`	SEMESTER -	- ·		
Course Code	18CS42	CIE Marks	40	
Number of Contact Hours/Week	3:2:0	SEE Marks	60	
Total Number of Contact Hours	50	Exam Hours	03	
	CREDITS -	-4		
Course Learning Objectives: This cou	urse (18CS42) will	enable students to:		
• Explain various computational	problem solving te	chniques.		
 Apply appropriate method to so 	olve a given proble	m.		
 Describe various methods of al 	gorithm analysis.			
Module 1				Contact
Introduction: What is an Algorithm?				Hours 10
Asymptotic Notations: Big-Oh notation (a), Mathematical a with Examples (T1:2.2, 2.3, 2.4). Improcessing, Graph Problems, Combinations, Queues, Graphs, Trees, Sets and	on (O), Omega no nalysis of Non-Roportant Problem natorial Problems.	tation (Ω), Theta notation (ecursive and recursive Alg Types: Sorting, Searching Fundamental Data Stru	(O), and corithms t, String	
RBT: L1, L2, L3				
Module 2				10
Divide and Conquer : General method conquer, Finding the maximum and 1 (T1:4.1, 4.2), Strassen's matrix multip divide and conquer. Decrease and Con	minimum (T2:3.1 , plication (T2:3.8),	3.3, 3.4), Merge sort, Qu Advantages and Disadvant	ick sort	
RBT: L1, L2, L3				
Module 3	Cair Change D	mahlam Vuonaaali Duahla	Inh	10
Greedy Method: General method, sequencing with deadlines (T2:4.1, Algorithm, Kruskal's Algorithm (T1: Algorithm (T1:9.3). Optimal Tree Transform and Conquer Approach: RBT: L1, L2, L3	4.3, 4.5). Minime 9.1, 9.2). Single problem: Huffr	um cost spanning trees: source shortest paths: D nan Trees and Codes ('	Prim's Dijkstra's	10
Module 4				
Dynamic Programming: General met Transitive Closure: Warshall's Algo Optimal Binary Search Trees, Kna Algorithm (T2:5.4), Travelling Sales Po	orithm, All Pairs S psack problem ((Shortest Paths: Floyd's Alg(T1:8.2, 8.3, 8.4), Bellm	gorithm, an-Ford	10
RBT: L1, L2, L3				
Module 5				
Backtracking: General method (T2: ' problem (T1:12.1), Graph coloring (T2Bound: Assignment Problem, Travell	2:7.4), Hamiltoniar	cycles (T2:7.5). Program	me and	10

deterministic algorithms, P, NP, NP-Complete, and NP-Hard classes (T2:11.1).

RBT: L1, L2, L3

Course Outcomes: The student will be able to:

- Describe computational solution to well known problems like searching, sorting etc.
- Estimate the computational complexity of different algorithms.
- Devise an algorithm using appropriate design strategies for problem solving.

Question Paper Pattern:

- The question paper will have ten questions.
- Each full Question consisting of 20 marks
- There will be 2 full questions (with a maximum of four sub questions) from each module.
- Each full question will have sub questions covering all the topics under a module.
- The students will have to answer 5 full questions, selecting one full question from each module.

Textbooks:

- 1. Introduction to the Design and Analysis of Algorithms, Anany Levitin:, 2rd Edition, 2009. Pearson.
- 2. Computer Algorithms/C++, Ellis Horowitz, Satraj Sahni and Rajasekaran, 2nd Edition, 2014, Universities Press

Reference Books:

- 1. Introduction to Algorithms, Thomas H. Cormen, Charles E. Leiserson, Ronal L. Rivest, Clifford Stein, 3rd Edition, PHI.
- 2. Design and Analysis of Algorithms , S. Sridhar, Oxford (Higher Education).

OPERATING SYSTEMS (Effective from the academic year 2018 -2019)				
Course Code	18CS43	CIE Marks	40	
Number of Contact Hours/Week	3:0:0	SEE Marks	60	
Total Number of Contact Hours	40	Exam Hours	03	
	CREDITS -3			
Course Learning Objectives: This cours		e students to:		
 Introduce concepts and terminolog 	-			
 Explain threading and multithread 	led systems			
 Illustrate process synchronization 	and concept of Deadlo	ock		
 Introduce Memory and Virtual me 	emory management, Fi	le system and storage tec	chniques	
Module 1			Contact	
			Hours	
Introduction to operating systems, S Computer System organization; Compute Operating System operations; Process	r System architecture;	Operating System struc		
management; Protection and Security; Computing environments. Operating System calls; Types of system calls; implementation; Operating System st generation; System boot. Process Ma Operations on processes; Inter process con Text book 1: Chapter 1, 2.1, 2.3, 2.4, 2.5 RBT: L1, L2, L3	; Distributed system; stem Services; User - System programs; Op- tructure; Virtual ma- nagement Process co- mmunication	; Special-purpose syst Operating System interperating system design chines; Operating Sy oncept; Process schedu	orage tems; face; and vstem	
management; Protection and Security; Computing environments. Operating System calls; Types of system calls; implementation; Operating System st generation; System boot. Process Ma Operations on processes; Inter process con Text book 1: Chapter 1, 2.1, 2.3, 2.4, 2.5	stem Services; User - System programs; Optructure; Virtual management Process of mmunication 5, 2.6, 2.8, 2.9, 2.10, 3.2	Special-purpose system operating System interperating system design chines; Operating System oncept; Process schedule, 3.2, 3.3, 3.4	orage tems; face; and estem alling;	

RBT: L1, L2, L3

Module 3

Deadlocks: Deadlocks; System model; Deadlock characterization; Methods for handling deadlocks; Deadlock prevention; Deadlock avoidance; Deadlock detection and recovery from deadlock. Memory Management: Memory management strategies: Background; Swapping; Contiguous memory allocation; Paging; Structure of page table; Segmentation.

08

Text book 1: Chapter 7, 8.1 to 8.6

RBT: L1, L2, L3

Module 4

Virtual Memory Management: Background; Demand paging; Copy-on-write; Page replacement; Allocation of frames; Thrashing. File System, Implementation of File System: File system: File concept; Access methods; Directory structure; File system mounting; File sharing; Protection: Implementing File system: File system structure; File system implementation; Directory implementation; Allocation methods; Free space management.

Text book 1: Chapter 91. To 9.6, 10.1 to 10.5

RBT: L1, L2, L3

Module 5	
Secondary Storage Structures, Protection: Mass storage structures; Disk structure; Disk	08
attachment; Disk scheduling; Disk management; Swap space management. Protection: Goals	
of protection, Principles of protection, Domain of protection, Access matrix, Implementation	
of access matrix, Access control, Revocation of access rights, Capability- Based systems.	
Case Study: The Linux Operating System: Linux history; Design principles; Kernel	
modules; Process management; Scheduling; Memory Management; File systems, Input and	
output; Inter-process communication.	
Text book 1: Chapter 12.1 to 12.6, 21.1 to 21.9	
RBT: L1, L2, L3	

Course Outcomes: The student will be able to:

- Demonstrate need for OS and different types of OS
- Apply suitable techniques for management of different resources
- Use processor, memory, storage and file system commands
- Realize the different concepts of OS in platform of usage through case studies

Question Paper Pattern:

- The question paper will have ten questions.
- Each full Question consisting of 20 marks
- There will be 2 full questions (with a maximum of four sub questions) from each module.
- Each full question will have sub questions covering all the topics under a module.
- The students will have to answer 5 full questions, selecting one full question from each module.

Textbooks:

1. Abraham Silberschatz, Peter Baer Galvin, Greg Gagne, Operating System Principles 7th edition, Wiley-India, 2006

Reference Books:

- 1. Ann McHoes Ida M Fylnn, Understanding Operating System, Cengage Learning, 6th Edition
- 2. D.M Dhamdhere, Operating Systems: A Concept Based Approach 3rd Ed, McGraw-Hill, 2013.
- 3. P.C.P. Bhatt, An Introduction to Operating Systems: Concepts and Practice 4th Edition, PHI(EEE), 2014.
- 4. William Stallings Operating Systems: Internals and Design Principles, 6th Edition, Pearson.

MICROCONTROLLER AND EMBEDDED SYSTEMS (Effective from the academic year 2018 -2019) SEMESTER – IV					
Course Code 18CS44 CIE Marks 40					
Number of Contact Hours/Week 3:0:0 SEE Marks 60					
Total Number of Contact Hours 40 Exam Hours 03					
CREDITS -3					

Course Learning Objectives: This course (18CS44) will enable students to:

- Understand the fundamentals of ARM based systems, basic hardware components, selection methods and attributes of an embedded system.
- Program ARM controller using the various instructions
- Identify the applicability of the embedded system

 Comprehend the real time operating system used for the embedded system.

Comprehend the real time operating system used for the embedded system	
Module 1	Contact
	Hours
Microprocessors versus Microcontrollers, ARM Embedded Systems: The RISC design	08
philosophy, The ARM Design Philosophy, Embedded System Hardware, Embedded System	
Software.	
ARM Processor Fundamentals: Registers, Current Program Status Register, Pipeline,	
Exceptions, Interrupts, and the Vector Table , Core Extensions	
Text book 1: Chapter 1 - 1.1 to 1.4, Chapter 2 - 2.1 to 2.5	
RBT: L1, L2	
Module 2	
Introduction to the ARM Instruction Set: Data Processing Instructions, Programme	08
Instructions, Software Interrupt Instructions, Program Status Register Instructions,	
Coprocessor Instructions, Loading Constants	
ARM programming using Assembly language: Writing Assembly code, Profiling and	
cycle counting, instruction scheduling, Register Allocation, Conditional Execution, Looping	
Constructs	
Text book 1: Chapter 3:Sections 3.1 to 3.6 (Excluding 3.5.2), Chapter 6(Sections 6.1 to	
6.6)	
RBT: L1, L2	
Module 3 Embodded System Commonwells Embodded Vs Consul commuting system. History of	00
Embedded System Components: Embedded Vs General computing system, History of	08
embedded systems, Classification of Embedded systems, Major applications areas of	
embedded systems, purpose of embedded systems	
Core of an Embedded System including all types of processor/controller, Memory, Sensors,	
Actuators, LED, 7 segment LED display, stepper motor, Keyboard, Push button switch,	
Communication Interface (onboard and external types), Embedded firmware, Other system	
components.	
Text book 2: Chapter 1(Sections 1.2 to 1.6), Chapter 2(Sections 2.1 to 2.6)	
RBT: L1, L2	
Module 4	
Embedded System Design Concepts: Characteristics and Quality Attributes of Embedded	08
Systems, Operational quality attributes ,non-operational quality attributes, Embedded	

Systems-Application and Domain specific, Hardware Software Co-Design and Program Modelling, embedded firmware design and development

Text book 2: Chapter-3, Chapter-4, Chapter-7 (Sections 7.1, 7.2 only), Chapter-9 (Sections 9.1, 9.2, 9.3.1, 9.3.2 only)

RBT: L1, L2

Module 5

RTOS and IDE for Embedded System Design: Operating System basics, Types of operating systems, Task, process and threads (Only POSIX Threads with an example program), Thread preemption, Multiprocessing and Multitasking, Task Communication (without any program), Task synchronization issues – Racing and Deadlock, Concept of Binary and counting semaphores (Mutex example without any program), How to choose an RTOS, Integration and testing of Embedded hardware and firmware, Embedded system Development Environment – Block diagram (excluding Keil), Disassembler/decompiler, simulator, emulator and debugging techniques, target hardware debugging, boundary scan.

08

Text book 2: Chapter-10 (Sections 10.1, 10.2, 10.3, 10.4, 10.7, 10.8.1.1, 10.8.1.2, 10.8.2.2, 10.10 only), Chapter 12, Chapter-13 (block diagram before 13.1, 13.3, 13.4, 13.5, 13.6 only)

RBT: L1, L2

Course Outcomes: The student will be able to:

- Describe the architectural features and instructions of ARM microcontroller
- Apply the knowledge gained for Programming ARM for different applications.
- Interface external devices and I/O with ARM microcontroller.
- Interpret the basic hardware components and their selection method based on the characteristics and attributes of an embedded system.
- Develop the hardware /software co-design and firmware design approaches.
- Demonstrate the need of real time operating system for embedded system applications

Question Paper Pattern:

- The question paper will have ten questions.
- Each full Question consisting of 20 marks
- There will be 2 full questions (with a maximum of four sub questions) from each module.
- Each full question will have sub questions covering all the topics under a module.
- The students will have to answer 5 full questions, selecting one full question from each module.

Textbooks:

- 1. Andrew N Sloss, Dominic Symes and Chris Wright, ARM system developers guide, Elsevier, Morgan Kaufman publishers, 2008.
- 2. Shibu K V, "Introduction to Embedded Systems", Tata McGraw Hill Education, Private Limited, 2nd Edition.

- 1. Raghunandan..G.H, Microcontroller (ARM) and Embedded System, Cengage learning Publication, 2019
- 2. The Insider's Guide to the ARM7 Based Microcontrollers, Hitex Ltd.,1st edition, 2005.
- 3. Steve Furber, ARM System-on-Chip Architecture, Second Edition, Pearson, 2015.
- 4. Raj Kamal, Embedded System, Tata McGraw-Hill Publishers, 2nd Edition, 2008.

OBJE	ECT ORIENTED	CONCEPTS	
(Effective		c year 2018 -2019)	
Course Code	SEMESTER -	- IV CIE Marks	40
Number of Contact Hours/Week	3:0:0	SEE Marks	60
Total Number of Contact Hours	40	Exam Hours	03
Total Number of Contact Hours	CREDITS -		103
Course Learning Objectives: This cou			
Learn fundamental features of or the second se			
 Set up Java JDK environment to 			
 Create multi-threaded programs 			
 Introduce event driven Graphica 		_	ets and swings
Module 1	ar ober mierraee (e	bely programming using upp	Contact
11204410 1			Hours
Introduction to Object Oriented Cond	cepts:		08
A Review of structures, Procedure-		nming system, Object Or	iented
Programming System, Comparison of	Object Oriented	Language with C, Console	e I/O,
variables and reference variables, Fund	ction Prototyping,	Function Overloading. Clas	s and
	معمد ألمأم معمله المسمية	and functions	
Objects: Introduction, member function	is and data, objects	and functions.	
Objects: Introduction, member function Text book 1: Ch 1: 1.1 to 1.9 Ch 2: 2.	. 3	and functions.	
Text book 1: Ch 1: 1.1 to 1.9 Ch 2: 2.	. 3	and functions.	
Text book 1: Ch 1: 1.1 to 1.9 Ch 2: 2. RBT: L1, L2	. 3	and functions.	
Text book 1: Ch 1: 1.1 to 1.9 Ch 2: 2. RBT: L1, L2	. 3	and functions.	08
Text book 1: Ch 1: 1.1 to 1.9 Ch 2: 2. RBT: L1, L2 Module 2 Class and Objects (contd):	1 to 2.3		08
Text book 1: Ch 1: 1.1 to 1.9 Ch 2: 2. RBT: L1, L2 Module 2 Class and Objects (contd): Objects and arrays, Namespaces, Nested Introduction to Java: Java's magic: th	1 to 2.3 d classes, Construction Byte code; Java	tors, Destructors. Development Kit (JDK); the	e Java
Text book 1: Ch 1: 1.1 to 1.9 Ch 2: 2. RBT: L1, L2 Module 2 Class and Objects (contd): Objects and arrays, Namespaces, Nested Introduction to Java: Java's magic: the	1 to 2.3 d classes, Construction Byte code; Java	tors, Destructors. Development Kit (JDK); the	e Java
Text book 1: Ch 1: 1.1 to 1.9 Ch 2: 2. RBT: L1, L2 Module 2 Class and Objects (contd): Objects and arrays, Namespaces, Nested Introduction to Java: Java's magic: the Buzzwords, Object-oriented programming	1 to 2.3 d classes, Construction Byte code; Java	tors, Destructors. Development Kit (JDK); the	e Java
Text book 1: Ch 1: 1.1 to 1.9 Ch 2: 2. RBT: L1, L2 Module 2 Class and Objects (contd): Objects and arrays, Namespaces, Nested Introduction to Java: Java's magic: the Buzzwords, Object-oriented programmarrays, Operators, Control Statements. Text book 1: Ch 2: 2.4 to 2.6 Ch 4: 4.1	1 to 2.3 d classes, Construction Byte code; Java ing; Simple Java p	tors, Destructors. Development Kit (JDK); the	e Java
Text book 1: Ch 1: 1.1 to 1.9 Ch 2: 2. RBT: L1, L2 Module 2 Class and Objects (contd): Objects and arrays, Namespaces, Nested Introduction to Java: Java's magic: th Buzzwords, Object-oriented programma arrays, Operators, Control Statements. Text book 1: Ch 2: 2.4 to 2.6 Ch 4: 4.1 Text book 2: Ch:1 Ch: 2 Ch:3 Ch:4	1 to 2.3 d classes, Construction Byte code; Java ing; Simple Java p	tors, Destructors. Development Kit (JDK); the	e Java
Text book 1: Ch 1: 1.1 to 1.9 Ch 2: 2. RBT: L1, L2 Module 2 Class and Objects (contd): Objects and arrays, Namespaces, Nested Introduction to Java: Java's magic: th Buzzwords, Object-oriented programmarrays, Operators, Control Statements. Text book 1: Ch 2: 2.4 to 2.6 Ch 4: 4.1 Text book 2: Ch:1 Ch: 2 Ch:3 Ch:4 RBT: L1, L2	1 to 2.3 d classes, Construction Byte code; Java ing; Simple Java p	tors, Destructors. Development Kit (JDK); the	e Java
Text book 1: Ch 1: 1.1 to 1.9 Ch 2: 2. RBT: L1, L2 Module 2 Class and Objects (contd): Objects and arrays, Namespaces, Nested Introduction to Java: Java's magic: th Buzzwords, Object-oriented programma arrays, Operators, Control Statements. Text book 1: Ch 2: 2.4 to 2.6 Ch 4: 4.1 Text book 2: Ch:1 Ch: 2 Ch:3 Ch:4	1 to 2.3 d classes, Constructive Byte code; Java ing; Simple Java p to 4.2 Ch:5	tors, Destructors. Development Kit (JDK); the rograms. Data types, variable	e Java es and

KD1. L1, L2
Module 3
Classes, Inheritance, Exception Handling: Classes: Classes fundamentals; Declaring
objects; Constructors, this keyword, garbage collection. Inheritance: inheritance basics,
using super, creating multi level hierarchy, method overriding. Exception handling:
Exception handling in Java.

Text book 2: Ch:6 Ch: 8 Ch:10

RBT: L1, L2, L3

Module 4

Packages and Interfaces: Packages, Access Protection, Importing Packages. Interfaces. **Multi Threaded Programming:** Multi Threaded Programming: What are threads? How to make the classes threadable; Extending threads; Implementing runnable; Synchronization; Changing state of the thread; Bounded buffer problems, producer consumer problems.

08

Text book 2: CH: 9 Ch 11:

RBT: L1, L2, L3

Module 5

Event Handling: Two event handling mechanisms; The delegation event model; Event classes; Sources of events; Event listener interfaces; Using the delegation event model; Adapter classes; Inner classes.

Swings: Swings: The origins of Swing; Two key Swing features; Components and Containers; The Swing Packages; A simple Swing Application; Create a Swing Applet; Jlabel and ImageIcon; JTextField; The Swing Buttons; JTabbedpane; JScrollPane; JList; JComboBox; JTable.

Text book 2: Ch 22: Ch: 29 Ch: 30

RBT: L1, L2, L3

Course Outcomes: The student will be able to:

- Explain the object-oriented concepts and JAVA.
- Develop computer programs to solve real world problems in Java.
- Develop simple GUI interfaces for a computer program to interact with users, and to understand the event-based GUI handling principles using swings.

Question Paper Pattern:

- The question paper will have ten questions.
- Each full Question consisting of 20 marks
- There will be 2 full questions (with a maximum of four sub questions) from each module.
- Each full question will have sub questions covering all the topics under a module.
- The students will have to answer 5 full questions, selecting one full question from each module.

Textbooks:

- 1. Sourav Sahay, Object Oriented Programming with C++, 2nd Ed, Oxford University Press,2006
- 2. Herbert Schildt, Java The Complete Reference, 7th Edition, Tata McGraw Hill, 2007.

Reference Books:

- 1. Mahesh Bhave and Sunil Patekar, "Programming with Java", First Edition, Pearson Education, 2008, ISBN:9788131720806
- 2. Herbert Schildt, The Complete Reference C++, 4th Edition, Tata McGraw Hill, 2003.
- 3. Stanley B.Lippmann, Josee Lajore, C++ Primer, 4th Edition, Pearson Education, 2005.
- 4. Rajkumar Buyya,S Thamarasi selvi, xingchen chu, Object oriented Programming with java, Tata McGraw Hill education private limited.
- 5. Richard A Johnson, Introduction to Java Programming and OOAD, CENGAGE Learning.
- 6. E Balagurusamy, Programming with Java A primer, Tata McGraw Hill companies.

Mandatory Note: Every institute shall organize bridge course on C++, either in the vacation or in the beginning of even semester for a minimum period of ten days (2hrs/day). Maintain a copy of the report for verification during LIC visit.

Faculty can utilize open source tools to make teaching and learning more interactive.

DATA COMMUNICATION (Effective from the academic year 2018 -2019) SEMESTER – IV					
Course Code 18CS46 CIE Marks 40					
Number of Contact Hours/Week 3:0:0 SEE Marks 60					
Total Number of Contact Hours 40 Exam Hours 03					
CREDITS _3					

Course Learning Objectives: This course (18CS46) will enable students to:

- Comprehend the transmission technique of digital data between two or more computers and a computer network that allows computers to exchange data.
- Explain with the basics of data communication and various types of computer networks;
- Demonstrate Medium Access Control protocols for reliable and noisy channels.
- Expose wireless and wired LANs.

Expose whereas and when LAINS.	l
Module 1	Contact Hours
Introduction: Data Communications, Networks, Network Types, Internet History, Standards	08
and Administration, Networks Models: Protocol Layering, TCP/IP Protocol suite, The OSI	
model, Introduction to Physical Layer-1: Data and Signals, Digital Signals, Transmission	
Impairment, Data Rate limits, Performance.	
Textbook1: Ch 1.1 to 1.5, 2.1 to 2.3, 3.1, 3.3 to 3.6	
RBT: L1, L2	
Module 2	
Digital Transmission : Digital to digital conversion (Only Line coding: Polar, Bipolar and	08
Manchester coding).	
Physical Layer-2: Analog to digital conversion (only PCM), Transmission Modes,	
Analog Transmission: Digital to analog conversion.	
Textbook1: Ch 4.1 to 4.3, 5.1	
RBT: L1, L2	
Module 3	
Bandwidth Utilization: Multiplexing and Spread Spectrum,	08
Switching: Introduction, Circuit Switched Networks and Packet switching.	
Error Detection and Correction: Introduction, Block coding, Cyclic codes, Checksum,	
Textbook1: Ch 6.1, 6.2, 8.1 to 8.3, 10.1 to 10.4 RBT: L1, L2	
Module 4	
Data link control : DLC services, Data link layer protocols, Point to Point protocol (Framing,	08
Transition phases only).	
Media Access control: Random Access, Controlled Access and Channelization,	
Introduction to Data-Link Layer: Introduction, Link-Layer Addressing, ARP	
IPv4 Addressing and subnetting: Classful and CIDR addressing, DHCP, NAT	
Textbook1: Ch 9.1, 9.2, 11.1, 11.2 11.4, 12.1 to 12.3, 18.4	
RBT: L1, L2	
Module 5	
Wired LANs Ethernet: Ethernet Protocol, Standard Ethernet, Fast Ethernet, Gigabit	08
Ethernet and 10 Gigabit Ethernet,	
Wireless LANs: Introduction, IEEE 802.11 Project and Bluetooth.	
Other wireless Networks: Cellular Telephony	

Textbook1: Ch 13.1 to 13.5, 15.1 to 15.3, 16.2

RBT: L1, L2

Course Outcomes: The student will be able to :

- Explain the various components of data communication.
- Explain the fundamentals of digital communication and switching.
- Compare and contrast data link layer protocols.
- Summarize IEEE 802.xx standards

Question Paper Pattern:

- The question paper will have ten questions.
- Each full Question consisting of 20 marks
- There will be 2 full questions (with a maximum of four sub questions) from each module.
- Each full question will have sub questions covering all the topics under a module.
- The students will have to answer 5 full questions, selecting one full question from each module.

Textbooks:

1. Behrouz A. Forouzan, Data Communications and Networking 5E, 5th Edition, Tata McGraw-Hill, 2013.

- 1. Alberto Leon-Garcia and Indra Widjaja: Communication Networks Fundamental Concepts and Key architectures, 2nd Edition Tata McGraw-Hill, 2004.
- 2. William Stallings: Data and Computer Communication, 8th Edition, Pearson Education, 2007.
- 3. Larry L. Peterson and Bruce S. Davie: Computer Networks A Systems Approach, 4th Edition, Elsevier, 2007.
- 4. Nader F. Mir: Computer and Communication Networks, Pearson Education, 2007.

DESIGN AND ANALYSIS OF ALGORITHMS LABORATORY (Effective from the academic year 2018 -2019) SEMESTER – IV Course Code 18CSL47 CIE Marks 40 Number of Contact Hours/Week 0:2:2 SEE Marks 60 Total Number of Lab Contact Hours 36 Exam Hours 03 Credits – 2

Course Learning Objectives: This course (18CSL47) will enable students to:

- Design and implement various algorithms in JAVA
- Employ various design strategies for problem solving.
- Measure and compare the performance of different algorithms.

Descriptions (if any):

- Design, develop, and implement the specified algorithms for the following problems using Java language under LINUX /Windows environment. Netbeans / Eclipse or IntellijIdea Community Edition IDE tool can be used for development and demonstration.
- Installation procedure of the required software must be demonstrated, carried out in groups and documented in the journal.

gro	oups and documented in the journal.			
Programs	List:			
1.				
a.	Create a Java class called <i>Student</i> with the following details as variables within it.			
	(i) USN			
	(ii) Name			
	(iii) Programme			
	(iv) Phone			
	Write a Java program to create <i>nStudent</i> objects and print the USN, Name, Programme, and			
	Phoneof these objects with suitable headings.			
b.	Write a Java program to implement the Stack using arrays. Write Push(), Pop(), and			
	Display() methods to demonstrate its working.			
2.				
a.	Design a superclass called Staff with details as StaffId, Name, Phone, Salary. Extend this			
	class by writing three subclasses namely <i>Teaching</i> (domain, publications), <i>Technical</i>			
	(skills), and <i>Contract</i> (period). Write a Java program to read and display at least 3 staff			
	objects of all three categories.			
b.	Write a Java class called <i>Customer</i> to store their name and date_of_birth. The date_of_birth			
	format should be dd/mm/yyyy. Write methods to read customer data as <name,< th=""></name,<>			
	dd/mm/yyyy> and display as <name, dd,="" mm,="" yyyy=""> using StringTokenizer class</name,>			
	considering the delimiter character as "/".			
3.				
a.	Write a Java program to read two integers a and b . Compute a/b and print, when b is not zero.			
	Raise an exception when b is equal to zero.			
b.	Write a Java program that implements a multi-thread application that has three threads. First			
	thread generates a random integer for every 1 second; second thread computes the square of			
	the number andprints; third thread will print the value of cube of the number.			
4.	Sort a given set of n integer elements using Quick Sort method and compute its time			
	complexity. Run the program for varied values of $n > 5000$ and record the time taken to sort.			
	Plot a graph of the time taken versus n on graph sheet. The elements can be read from a file			
	or can be generated using the random number generator. Demonstrate using Java how the			
	divide-and-conquer method works along with its time complexity analysis: worst case,			
	average case and best case.			
5.	Sort a given set of <i>n</i> integer elements using Merge Sort method and compute its time			

	complexity. Run the program for varied values of $n > 5000$, and record the time taken to sort. Plot a graph of the time taken versus n on graph sheet. The elements can be read from a file or can be generated using the random number generator. Demonstrate using Java how the divide-and-conquer method works along with its time complexity analysis: worst case,
	average case and best case.
6.	Implement in Java, the 0/1 Knapsack problem using (a) Dynamic Programming method (b) Greedy method.
7.	From a given vertex in a weighted connected graph, find shortest paths to other vertices using Dijkstra's algorithm . Write the program in Java.
8.	Find Minimum Cost Spanning Tree of a given connected undirected graph using Kruskal'salgorithm. Use Union-Find algorithms in your program
9.	Find Minimum Cost Spanning Tree of a given connected undirected graph using Prim's algorithm .
10.	Write Java programs to (a) Implement All-Pairs Shortest Paths problem using Floyd's algorithm . (b) Implement Travelling Sales Person problem using Dynamic programming.
11.	Design and implement in Java to find a subset of a given set $S = \{S_1, S_2,,S_n\}$ of n positive integers whose SUM is equal to a given positive integer d . For example, if $S = \{1, 2, 5, 6, 8\}$ and $d = 9$, there are two solutions $\{1,2,6\}$ and $\{1,8\}$. Display a suitable message, if the given problem instance doesn't have a solution.
12.	Design and implement in Java to find all Hamiltonian Cycles in a connected undirected Graph G of <i>n</i> vertices using backtracking principle.

Laboratory Outcomes: The student should be able to:

- Design algorithms using appropriate design techniques (brute-force, greedy, dynamic programming, etc.)
- Implement a variety of algorithms such assorting, graph related, combinatorial, etc., in a high level language.
- Analyze and compare the performance of algorithms using language features.
- Apply and implement learned algorithm design techniques and data structures to solve real-world problems.

Conduct of Practical Examination:

- Experiment distribution
 - o For laboratories having only one part: Students are allowed to pick one experiment from the lot with equal opportunity.
 - o For laboratories having PART A and PART B: Students are allowed to pick one experiment from PART A and one experiment from PART B, with equal opportunity.
- Change of experiment is allowed only once and marks allotted for procedure to be made zero of the changed part only.
- Marks Distribution (Courseed to change in accoradance with university regulations)
 - e) For laboratories having only one part Procedure + Execution + Viva-Voce: 15+70+15 = 100 Marks
 - f) For laboratories having PART A and PART B
 - i. Part A Procedure + Execution + Viva = 6 + 28 + 6 = 40 Marks
 - ii. Part B Procedure + Execution + Viva = 9 + 42 + 9 = 60 Marks

MICROCONTROLLER AND EMBEDDED SYSTEMS LABORATORY (Effective from the academic year 2018 -2019) SEMESTER – IV **Course Code** 18CSL48 **CIE Marks** 40 **Number of Contact Hours/Week** 0:2:2**SEE Marks** 60 **Total Number of Lab Contact Hours** 36 **Exam Hours** 03 Credits – 2

Course Learning Objectives: This course (18CSL48) will enable students to:

- Develop and test Program using ARM7TDMI/LPC2148
- Conduct the experiments on an ARM7TDMI/LPC2148 evaluation board using evaluation version of Embedded 'C' & Keil Uvision-4 tool/compiler.

Descriptions (if any):

Programs List:

PART A Conduct the following experiments by writing program using ARM7TDMI/LPC2148 using an evaluation board/simulator and the required software tool.

- 1. Write a program to multiply two 16 bit binary numbers.
- 2. Write a program to find the sum of first 10 integer numbers.
- 3. Write a program to find factorial of a number.
- 4. Write a program to add an array of 16 bit numbers and store the 32 bit result in internal RAM
- 5. Write a program to find the square of a number (1 to 10) using look-up table.
- 6. Write a program to find the largest/smallest number in an array of 32 numbers.
- 7. Write a program to arrange a series of 32 bit numbers in ascending/descending order.
- 8. Write a program to count the number of ones and zeros in two consecutive memory locations.

PART –**B** Conduct the following experiments on an ARM7TDMI/LPC2148 evaluation board using evaluation version of Embedded 'C' & Keil Uvision-4 tool/compiler.

- 9. Display "Hello World" message using Internal UART.
- 10. Interface and Control a DC Motor.
- 11. Interface a Stepper motor and rotate it in clockwise and anti-clockwise direction.
- 12. Determine Digital output for a given Analog input using Internal ADC of ARM controller.
- 13. Interface a DAC and generate Triangular and Square waveforms.
- 14. Interface a 4x4 keyboard and display the key code on an LCD.
- 15. Demonstrate the use of an external interrupt to toggle an LED On/Off.
- 16. Display the Hex digits 0 to F on a 7-segment LED interface, with an appropriate delay in between

Laboratory Outcomes: The student should be able to:

- Develop and test program using ARM7TDMI/LPC2148
- Conduct the following experiments on an ARM7TDMI/LPC2148 evaluation board using evaluation version of Embedded 'C' & Keil Uvision-4 tool/compiler.

Conduct of Practical Examination:

- Experiment distribution
 - For laboratories having only one part: Students are allowed to pick one experiment from the lot with equal opportunity.
 - o For laboratories having PART A and PART B: Students are allowed to pick one experiment from PART A and one experiment from PART B, with equal opportunity.
- Change of experiment is allowed only once and marks allotted for procedure to be made zero of the changed part only.
- Marks Distribution (Courseed to change in accoradance with university regulations)
 - g) For laboratories having only one part Procedure + Execution + Viva-Voce: 15+70+15 =

100 Marks

- h) For laboratories having PART A and PART B

 i. Part A Procedure + Execution + Viva = 6 + 28 + 6 = 40 Marks

 ii. Part B Procedure + Execution + Viva = 9 + 42 + 9 = 60 Marks

B. E. Common to all Programmes Outcome Based Education (OBE) and Choice Based Credit System (CBCS) SEMESTER - IV

ADDITIONAL MATHEMATICS – II

(Mandatory Learning Course: Common to All Programmes)

(A Bridge course for Lateral Entry students under Diploma quota to BE/B. Tech. programmes)

Course Code	18MATDIP41	CIE Marks	40
Teaching Hours/Week (L:T:P)	(2:1:0)	SEE Marks	60
Credits	0	Exam Hours	03

Course Learning Objectives:

- To provide essential concepts of linear algebra, second & higher order differential equations along with methods to solve them.
- To provide an insight into elementary probability theory and numerical methods.

Module-1

Linear Algebra: Introduction - rank of matrix by elementary row operations - Echelon form. Consistency of system of linear equations - Gauss elimination method. Eigen values and Eigen vectors of a square matrix. Problems.

Module-2

Numerical Methods: Finite differences. Interpolation/extrapolation using Newton's forward and backward difference formulae (Statements only)-problems. Solution of polynomial and transcendental equations – Newton-Raphson and Regula-Falsi methods (only formulae)- Illustrative examples. Numerical integration: Simpson's one third rule and Weddle's rule (without proof) Problems.

Module-3

Higher order ODE's: Linear differential equations of second and higher order equations with constant coefficients. Homogeneous /non-homogeneous equations. Inverse differential operators. [Particular Integral restricted to $R(x) = e^{ax}$, $\sin ax / \cos ax$ for $f(D)_y = R(x)$.]

Module-4

Partial Differential Equations (PDE's):- Formation of PDE's by elimination of arbitrary constants and functions. Solution of non-homogeneous PDE by direct integration. Homogeneous PDEs involving derivative with respect to one independent variable only.

Module-5

Probability: Introduction. Sample space and events. Axioms of probability. Addition & multiplication theorems. Conditional probability, Bayes's theorem, problems.

Course Outcomes: At the end of the course the student will be able to:

- CO1: Solve systems of linear equations using matrix algebra.
- CO2: Apply the knowledge of numerical methods in modelling and solving engineering problems.
- CO3: Make use of analytical methods to solve higher order differential equations.
- CO4: Classify partial differential equations and solve them by exact methods.
- CO5: Apply elementary probability theory and solve related problems.

Question paper pattern:

- The question paper will have ten full questions carrying equal marks.
- Each full question will be for 20 marks.
- There will be two full questions (with a maximum of four sub- questions) from each module.
- Each full question will have sub- question covering all the topics under a module.
- The students will have to answer five full questions, selecting one full question from each module.

Sl No	Title of the Book	Name of the Author/s	Name of the Publisher	Edition and Year		
Text	book					
1	Higher Engineering Mathematics	B.S. Grewal	Khanna Publishers	43 rd Edition, 2015		
Reference Books						
1	Advanced Engineering Mathematics	E. Kreyszig	John Wiley & Sons	10 th Edition, 2015		
2	Engineering Mathematics	N. P. Bali and Manish Goyal	Laxmi Publishers	7th Edition, 2007		
3	Engineering Mathematics Vol. I	Rohit Khurana	Cengage Learning	1 st Edition, 2015		

MANAGEMENT AND	ENTREPRENEI	IRSHIP FOR IT INDUS	STRY		
MANAGEMENT AND ENTREPRENEURSHIP FOR IT INDUSTRY (Effective from the academic year 2018 -2019) SEMESTER – V					
Course Code 18CS51 CIE Marks 40					
Number of Contact Hours/Week	2:2:0	SEE Marks	60		
Total Number of Contact Hours	40	Exam Hours	03		
	CREDITS - (l		
Course Learning Objectives: This cour	rse (18CS51) will e	nable students to:			
Explain the principles of manage	ement, organization	and entrepreneur.			
 Discuss on planning, staffing, El 	•	•			
Infer the importance of intellectu	al property rights	and relate the institutiona	l support		
Module – 1				Contact	
				Hours	
Introduction - Meaning, nature and ch				08	
areas of management, goals of management theories,. Plan					
planning, Organizing- nature and pur					
process of recruitment and selection	pose, types or o	- Summani, Summing in			
RBT: L1, L2					
Module – 2					
Directing and controlling- meaning and nature of directing, leadership styles, motivation				08	
Theories, Communication- Meaning and importance, Coordination- meaning and					
importance, Controlling- meaning, steps in controlling, methods of establishing control. RBT: L1, L2					
Module – 3					
Entrepreneur – meaning of entreprene	eur characteristics	of entrepreneurs class:	ification	08	
and types of entrepreneurs, various stag					
in economic development, entrepreneu	ırship in İndia aı	nd barriers to entrepren	eurship.		
* *	Identification of business opportunities, market feasibility study, technical feasibility study,				
• •	financial feasibility study and social feasibility study.				
RBT: L1, L2 Module – 4					
Preparation of project and ERP - 1	neaning of projec	t project identification	project	08	
selection, project report, need and signifi			project	30	
formulation, guidelines by planning cor			esource		
Planning: Meaning and Importance					
Marketing / Sales- Supply Chain Management - Finance and Accounting - Human					
Resources – Types of reports and method	is of report general	tion			
RBT: L1, L2 Module – 5					
Micro and Small Enterprises: Definit	ion of micro and	small enterprises charac	teristics	08	
and advantages of micro and small e					
enterprises, Government of India indusia		<u>C</u>			
study (Microsoft), Case study(Captain G					
Infosys), Institutional support: MSM			ECSOK,		
KSFC, DIC and District level single win	dow agency, Intro	duction to IPK.			

RBT: L1, L2

Course outcomes: The students should be able to:

- Define management, organization, entrepreneur, planning, staffing, ERP and outline their importance in entrepreneurship
- Utilize the resources available effectively through ERP
- Make use of IPRs and institutional support in entrepreneurship

Question Paper Pattern:

- The question paper will have ten questions.
- Each full Question consisting of 20 marks
- There will be 2 full questions (with a maximum of four sub questions) from each module.
- Each full question will have sub questions covering all the topics under a module.
- The students will have to answer 5 full questions, selecting one full question from each module.

Textbooks:

- 1. Principles of Management -P. C. Tripathi, P. N. Reddy; Tata McGraw Hill, 4th / 6th Edition, 2010.
- 2. Dynamics of Entrepreneurial Development & Management -Vasant Desai Himalaya Publishing House.
- 3. Entrepreneurship Development -Small Business Enterprises -Poornima M Charantimath Pearson Education 2006.
- 4. Management and Entrepreneurship Kanishka Bedi- Oxford University Press-2017

- 1. Management Fundamentals -Concepts, Application, Skill Development Robert Lusier Thomson.
- 2. Entrepreneurship Development -S S Khanka -S Chand & Co.
- 3. Management Stephen Robbins Pearson Education / PHI 17th Edition, 2003

COMPUTER NETWORKS AND SECURITY						
(Effective from the academic year 2018 -2019) SEMESTER – V						
Course Code 18CS52 CIE Marks 40						
Number of Contact Hours/Week	3:2:0	SEE Marks	60			
Total Number of Contact Hours	50	Exam Hours	03			
	CREDITS -4					
Course Learning Objectives: This course	e (18CS52) will enable s	tudents to:				
Demonstration of application layer	r protocols					
 Discuss transport layer services ar 		*				
• Explain routers, IP and Routing A						
Disseminate the Wireless and Mo	_					
Illustrate concepts of Multimedia	Networking, Security an	d Network Managemen	t			
Module 1				Contact Hours		
Application Layer: Principles of Network				10		
Processes Communicating, Transport Services	* *					
Provided by the Internet, Application-La	~					
HTTP, Non-persistent and Persistent C	•	•				
Interaction: Cookies, Web Caching, The C						
Replies, Electronic Mail in the Internet			_			
Format, Mail Access Protocols, DNS; The	•		•			
DNS, Overview of How DNS Worl						
Applications: P2P File Distribution, Distributed Hash Tables, Socket Programming: creating Network Applications: Socket Programming with UDP, Socket Programming with TCP.						
T1: Chap 2						
RBT: L1, L2, L3						
Module 2						
Transport Layer: Introduction and	Transport-Layer Service	es: Relationship Betw	een	10		
Transport and Network Layers, Overview of the Transport Layer in the Internet,						
Multiplexing and Demultiplexing: Conne	•	•				
UDP Checksum, Principles of Reliable Data Transfer: Building a Reliable Data Transfer						
Protocol, Pipelined Reliable Data Transfer Protocols, Go-Back-N, Selective repeat,						
Connection-Oriented Transport TCP: The TCP Connection, TCP Segment Structure, Round-						
Trip Time Estimation and Timeout, Reliable Data Transfer, Flow Control, TCP Connection						
Management, Principles of Congestion Control: The Causes and the Costs of Congestion,						
Approaches to Congestion Control, Network-assisted congestion-control example, ATM						
ABR Congestion control, TCP Congestion Control: Fairness.						
T1: Chap 3						
RBT: L1, L2, L3						
Module 3				10		
The Network layer: What's Inside a	•		•	10		
Processing, Where Does Queuing Occur?		•				
Security, Routing Algorithms: The Link-S						
(DV) Routing Algorithm, Hierarchical Ro						
the Internet: RIP, Intra-AS Routing in the	mærnet: OSPF, mær/A	S KOULING: BUP, BIOAG	cast			
T1: Chap 4: 4.3-4.7	Routing Algorithms and Multicast.					
RBT: L1, L2, L3						
THE I ! LIES LIES LIS						

Module 4	
Network Security:Overview of Network Security:Elements of Network Security,	10
Classification of Network Attacks ,Security Methods ,Symmetric-Key Cryptography :Data	
Encryption Standard (DES), Advanced Encryption Standard (AES) , Public-Key	
Cryptography :RSA Algorithm ,Diffie-Hellman Key-Exchange Protocol , Authentication	
:Hash Function , Secure Hash Algorithm (SHA) , Digital Signatures , Firewalls and Packet	
Filtering ,Packet Filtering , Proxy Server .	
Textbook2: Chapter 10	
RBT: L1, L2, L3	
Module 5	
Multimedia Networking: Properties of video, properties of Audio, Types of multimedia	10
Network Applications, Streaming stored video: UDP Streaming, HTTP Streaming, Adaptive	
streaming and DASH, content distribution Networks	
Voice-over-IP :Limitations of the Best-Effort IP Service ,Removing Jitter at the Receiver for	
Audio ,Recovering from Packet Loss Protocols for Real-Time Conversational Applications ,	
RTP, SIP	
Textbook11: Chap 7	
RBT: L1, L2, L3	

Course Outcomes: The student will be able to:

- Explain principles of application layer protocols
- Recognize transport layer services and infer UDP and TCP protocols
- Classify routers, IP and Routing Algorithms in network layer
- Understand the Wireless and Mobile Networks covering IEEE 802.11 Standard
- Describe Multimedia Networking and Network Management

Question Paper Pattern:

- The question paper will have ten questions.
- Each full Question consisting of 20 marks
- There will be 2 full questions (with a maximum of four sub questions) from each module.
- Each full question will have sub questions covering all the topics under a module.
- The students will have to answer 5 full questions, selecting one full question from each module.

Textbooks:

- 1. James F Kurose and Keith W Ross, Computer Networking, A Top-Down Approach, Sixth edition, Pearson, 2017.
- 2. Nader F Mir, Computer and Communication Networks, 2nd Edition, Pearson, 2014.

- 1. Behrouz A Forouzan, Data and Communications and Networking, Fifth Edition, McGraw Hill, Indian Edition
- 2. Larry L Peterson and Brusce S Davie, Computer Networks, fifth edition, ELSEVIER
- 3. Andrew S Tanenbaum, Computer Networks, fifth edition, Pearson
- 4. Mayank Dave, Computer Networks, Second edition, Cengage Learning

	ASE MANAGEN From the academi SEMESTER	ic year 2018 -2019)	
Course Code	18CS53		40
Number of Contact Hours/Week	3:2:0		60
Total Number of Contact Hours	50		03
	CREDITS -		
Course Learning Objectives: This cour	rse (18CS53) will	enable students to:	
Provide a strong foundation in			
Practice SQL programming the			
Demonstrate the use of concur			
 Design and build database app 	•		
Module 1		1	Contact
			Hours
architecture and data independence, data environment. Conceptual Data Modell Entity sets, attributes, roles, and struc examples, Specialization and Generaliza Textbook 1:Ch 1.1 to 1.8, 2.1 to 2.6, 3. RBT: L1, L2, L3	ing using Entities tural constraints, tion.	es and Relationships: Entity type	es,
Module 2			
Relational Model: Relational Model C database schemas, Update operations, Relational Algebra: Unary and Binary (aggregate, grouping, etc.) Examples of Design into a Logical Design: Relation SQL: SQL data definition and data type SQL, INSERT, DELETE, and UPDATE Textbook 1: Ch4.1 to 4.5, 5.1 to 5.3, 6.	transactions, and relational operational operational Database Designs, specifying con Estatements in SQ	dealing with constraint violation ons, additional relational operational algebra. Mapping Conceptu gn using ER-to-Relational mappin straints in SQL, retrieval queries L, Additional features of SQL.	ns. ns a al
	, ,		
RBT: L1, L2, L3 Module 3			

SQL: Advances Queries: More complex SQL retrieval queries, Specifying constraints as assertions and action triggers, Views in SQL, Schema change statements in SQL. **Database Application Development:** Accessing databases from applications, An introduction to JDBC, JDBC classes and interfaces, SQLJ, Stored procedures, Case study: The internet Bookshop. **Internet Applications:** The three-Tier application architecture, The presentation layer, The Middle Tier

Textbook 1: Ch7.1 to 7.4; Textbook 2: 6.1 to 6.6, 7.5 to 7.7.

RBT: L1, L2, L3

Module 4

Normalization: Database Design Theory – Introduction to Normalization using Functional and Multivalued Dependencies: Informal design guidelines for relation schema, Functional Dependencies, Normal Forms based on Primary Keys, Second and Third Normal Forms, Boyce-Codd Normal Form, Multivalued Dependency and Fourth Normal Form, Join Dependencies and Fifth Normal Form. **Normalization Algorithms:** Inference Rules, Equivalence, and Minimal Cover, Properties of Relational Decompositions, Algorithms for Relational Database Schema Design, Nulls, Dangling tuples, and alternate Relational

Designs, Further discussion of Multivalued dependencies and 4NF, Other dependencies and	
Normal Forms	
Textbook 1: Ch14.1 to 14.7, 15.1 to 15.6	
RBT: L1, L2, L3	
Module 5	
Transaction Processing: Introduction to Transaction Processing, Transaction and System	10
concepts, Desirable properties of Transactions, Characterizing schedules based on	
recoverability, Characterizing schedules based on Serializability, Transaction support in	
SQL. Concurrency Control in Databases: Two-phase locking techniques for Concurrency	
control, Concurrency control based on Timestamp ordering, Multiversion Concurrency	
control techniques, Validation Concurrency control techniques, Granularity of Data items and	
Multiple Granularity Locking. Introduction to Database Recovery Protocols: Recovery	
Concepts, NO-UNDO/REDO recovery based on Deferred update, Recovery techniques based	
on immediate update, Shadow paging, Database backup and recovery from catastrophic	
failures	
Textbook 1: 20.1 to 20.6, 21.1 to 21.7, 22.1 to 22.4, 22.7.	

Course Outcomes: The student will be able to :

- Identify, analyze and define database objects, enforce integrity constraints on a database using RDBMS.
- Use Structured Query Language (SQL) for database manipulation.
- Design and build simple database systems
- Develop application to interact with databases.

Question Paper Pattern:

RBT: L1, L2, L3

- The question paper will have ten questions.
- Each full Question consisting of 20 marks
- There will be 2 full questions (with a maximum of four sub questions) from each module.
- Each full question will have sub questions covering all the topics under a module.
- The students will have to answer 5 full questions, selecting one full question from each module.

Textbooks:

- 1. Fundamentals of Database Systems, Ramez Elmasri and Shamkant B. Navathe, 7th Edition, 2017, Pearson.
- 2. Database management systems, Ramakrishnan, and Gehrke, 3rd Edition, 2014, McGraw Hill

- 1. Silberschatz Korth and Sudharshan, Database System Concepts, 6th Edition, Mc-GrawHill, 2013.
- 2. Coronel, Morris, and Rob, Database Principles Fundamentals of Design, Implementation and Management, Cengage Learning 2012.

AUTOMAT	A THEORY AND	COMPUTABILITY		
(Effective	from the academi SEMESTER	c year 2018 -2019) – V		
Course Code	18CS54	CIE Marks	40	
Number of Contact Hours/Week	3:0:0	SEE Marks	60	
Total Number of Contact Hours	40	Exam Hours	03	
	CREDITS -			
Course Learning Objectives: This co	urse (18CS54) will	enable students to:		
 Introduce core concepts in Aut 	omata and Theory	of Computation		
 Identify different Formal langu 	age Classes and the	eir Relationships		
 Design Grammars and Recogn 	izers for different for	ormal languages		
• Prove or disprove theorems in	automata theory us	ing their properties		
Determine the decidability and	•			
Module 1	, , , , , , , , , , , , , , , , , , ,	1		Contact
				Hours
Why study the Theory of Computation	tion, Languages a	nd Strings: Strings, Langu	ages. A	08
Language Hierarchy, Computation, I			_	
Regular languages, Designing FSM,				
Systems, Simulators for FSMs, Minin				
Finite State Transducers, Bidirectional	•	onical form of Regular land	gaages,	
Textbook 1: Ch 1,2, 3,4, 5.1 to 5.10	Transaucers.			
RBT: L1, L2				
Module 2				
Regular Expressions (RE): what is	c o DE? Vloopo	s theorem Applications	of DEc	08
Manipulating and Simplifying REs. R				00
Regular languages. Regular Language				
To show that a language is regular, C.				
not RLs.	iosure properties of	KLS, to show some rangua	iges are	
Textbook 1: Ch 6, 7, 8: 6.1 to 6.4, 7.1	72 81 to 84			
RBT: L1, L2, L3	, 1.2, 0.1 10 0.4			
Module 3				
Context-Free Grammars(CFG): Int	roduction to Power	ita Systams and Grammars	CECc	08
and languages, designing CFGs, sim				08
		•		
Derivation and Parse trees, Ambigon Definition of non-deterministic PDA				
determinism and Halting, alternative ed	*		·	
equivalent to PDA.	quivalent deminion	s of a 1 DA, alternatives that	are not	
Textbook 1: Ch 11, 12: 11.1 to 11.8, 1	12 1 12 2 12 4 12	5 12 6		
RBT: L1, L2, L3	12.1, 12.2, 12,7, 12.	3, 12.0		
Module 4				
Algorithms and Decision Procedu	ros for CELs. T	Agaidable questions Un de	oidobla	08
8		<u>*</u>		UO
questions. Turing Machine : Turing m				
by TM, design of TM, Techniques for		variants of Turing Machine	s (1M),	
The model of Linear Bounded automat	a.			
Textbook 1: Ch 14: 14.1, 14.2, Textb	ook 2: Ch 9 1 to 9	8		
RBT: L1, L2, L3	700K 2, CH 7,1 W 7			
Module 5				
Decidability: Definition of an algori	thm dooidebility	dacidable languages Und	oidabla	08
· ·	•	0 0		00
languages, halting problem of TM, Po	ost correspondence	problem. Complexity: Grov	wui rate	

of functions, the classes of P and NP, Quantum Computation: quantum computers, Church-Turing thesis. **Applications:** G.1 Defining syntax of programming language, Appendix J: Security

Textbook 2: 10.1 to 10.7, 12.1, 12.2, 12.8, 12.8.1, 12.8.2

Textbook 1: Appendix: G.1(only), J.1 & J.2

RBT: L1, L2, L3

Course Outcomes: The student will be able to:

- Acquire fundamental understanding of the core concepts in automata theory and Theory of Computation
- Learn how to translate between different models of Computation (e.g., Deterministic and Non-deterministic and Software models).
- Design Grammars and Automata (recognizers) for different language classes and become knowledgeable about restricted models of Computation (Regular, Context Free) and their relative powers.
- Develop skills in formal reasoning and reduction of a problem to a formal model, with an emphasis on semantic precision and conciseness.
- Classify a problem with respect to different models of Computation.

Question Paper Pattern:

- The question paper will have ten questions.
- Each full Question consisting of 20 marks
- There will be 2 full questions (with a maximum of four sub questions) from each module.
- Each full question will have sub questions covering all the topics under a module.
- The students will have to answer 5 full questions, selecting one full question from each module.

Textbooks:

- 1. Elaine Rich, Automata, Computability and Complexity, 1st Edition, Pearson education, 2012/2013
- 2. K L P Mishra, N Chandrasekaran, 3rd Edition, Theory of Computer Science, PhI, 2012.

Reference Books:

- 1. John E Hopcroft, Rajeev Motwani, Jeffery D Ullman, Introduction to AutomataTheory, Languages, and Computation, 3rd Edition, Pearson Education, 2013
- 2. Michael Sipser: Introduction to the Theory of Computation, 3rd edition, Cengage learning, 2013
- 3. John C Martin, Introduction to Languages and The Theory of Computation, 3rd Edition, Tata McGraw –Hill Publishing Company Limited, 2013
- 4. Peter Linz, "An Introduction to Formal Languages and Automata", 3rd Edition, Narosa Publishers, 1998
- 5. Basavaraj S. Anami, Karibasappa K G, Formal Languages and Automata theory, Wiley India, 2012
- 6. C K Nagpal, Formal Languages and Automata Theory, Oxford University press, 2012.

Faculty can utilize open source tools (like JFLAP) to make teaching and learning more interactive.

APPLICATION DEVELOPMENT USING PYTHON [(Effective from the academic year 2018 -2019) $\boldsymbol{SEMESTER-V}$ **Course Code** 18CS55 **IA Marks** 40 **Number of Lecture Hours/Week** 60 03 **Exam Marks Total Number of Lecture Hours** 40 **Exam Hours** 03

CREDITS - 03

Course Learning Objectives: This course (18CS55) will enable students to

- Learn the syntax and semantics of Python programming language.
- Illustrate the process of structuring the data using lists, tuples and dictionaries.
- Demonstrate the use of built-in functions to navigate the file system.
- Implement the Object Oriented Programming concepts in Python.
- Appraise the need for working with various documents like Eyeal PDE Word and Others

 Appraise the need for working with various documents like Excel, PDF, Word and Other 	ers.
Module – 1	Teaching
	Hours
Python Basics, Entering Expressions into the Interactive Shell, The Integer, Floating-Point, and String Data Types, String Concatenation and Replication, Storing Values in Variables, Your First Program, Dissecting Your Program, Flow control, Boolean Values, Comparison Operators, Boolean Operators, Mixing Boolean and Comparison Operators, Elements of Flow Control, Program Execution, Flow Control Statements, Importing Modules, Ending a Program Early with sys.exit(), Functions, def Statements with Parameters, Return Values and return Statements, The None Value, Keyword Arguments and print(), Local and Global Scope, The global Statement, Exception Handling, A Short Program: Guess the Number Textbook 1: Chapters 1 – 3 RBT: L1, L2	08
Module – 2	
Lists, The List Data Type, Working with Lists, Augmented Assignment Operators, Methods, Example Program: Magic 8 Ball with a List, List-like Types: Strings and Tuples, References, Dictionaries and Structuring Data, The Dictionary Data Type, Pretty Printing, Using Data Structures to Model Real-World Things, Manipulating Strings, Working with Strings, Useful String Methods, Project: Password Locker, Project: Adding Bullets to Wiki Markup Textbook 1: Chapters 4 – 6 RBT: L1, L2, L3	08
Module – 3	
Pattern Matching with Regular Expressions, Finding Patterns of Text Without Regular Expressions, Finding Patterns of Text with Regular Expressions, More Pattern Matching with Regular Expressions, Greedy and Nongreedy Matching, The findall() Method, Character Classes, Making Your Own Character Classes, The Caret and Dollar Sign Characters, The Wildcard Character, Review of Regex Symbols, Case-Insensitive Matching, Substituting Strings with the sub() Method, Managing Complex Regexes, Combining re .IGNORECASE, re .DOTALL, and re .VERBOSE, Project: Phone Number and Email Address Extractor, Reading and Writing Files, Files and File Paths, The os.path Module, The File Reading/Writing Process, Saving Variables with the shelve Module,Saving Variables with the pprint.pformat() Function, Project: Generating Random Quiz Files, Project: Multiclipboard, Organizing Files, The shutil Module, Walking a Directory Tree, Compressing Files with the zipfile Module, Project: Renaming Files with American-Style Dates to European-Style Dates,Project: Backing Up a Folder into a ZIP File, Debugging, Raising Exceptions, Getting the Traceback as a String, Assertions, Logging, IDLE's Debugger. Textbook 1: Chapters 7 – 10	08

RBT: L1, L2, L3

Module – 4

Classes and objects, Programmer-defined types, Attributes, Rectangles, Instances as return values, Objects are mutable, Copying, Classes and functions, Time, Pure functions, Modifiers, Prototyping versus planning, Classes and methods, Object-oriented features, Printing objects, Another example, A more complicated example, The init method, The _str_ method, Operator overloading, Type-based dispatch, Polymorphism, Interface and implementation, Inheritance, Card objects, Class attributes, Comparing cards, Decks, Printing the deck, Add, remove, shuffle and sort, Inheritance, Class diagrams, Data encapsulation

Textbook 2: Chapters 15 – 18

RBT: L1, L2, L3

Module – 5

Web Scraping, Project: MAPIT.PY with the webbrowser Module, Downloading Files from the Web with the requests Module, Saving Downloaded Files to the Hard Drive, HTML, Parsing HTML with the BeautifulSoup Module, Project: "I'm Feeling Lucky" Google Search,Project: Downloading All XKCD Comics, Controlling the Browser with the selenium Module, Working with Excel Spreadsheets, Excel Documents, Installing the openpyxl Module, Reading Excel Documents, Project: Reading Data from a Spreadsheet, Writing Excel Documents, Project: Updating a Spreadsheet, Setting the Font Style of Cells, Font Objects, Formulas, Adjusting Rows and Columns, Charts, Working with PDF and Word Documents, PDF Documents, Project: Combining Select Pages from Many PDFs, Word Documents, Working with CSV files and JSON data, The csv Module, Project: Removing the Header from CSV Files, JSON and APIs, The json Module, Project: Fetching Current Weather Data

Textbook 1: Chapters 11 – 14

RBT: L1, L2, L3

Course Outcomes: After studying this course, students will be able to

- Demonstrate proficiency in handling of loops and creation of functions.
- Identify the methods to create and manipulate lists, tuples and dictionaries.
- Discover the commonly used operations involving regular expressions and file system.
- Interpret the concepts of Object-Oriented Programming as used in Python.
- Determine the need for scraping websites and working with CSV, JSON and other file formats.

Question paper pattern:

- The question paper will have ten questions.
- Each full Question consisting of 20 marks
- There will be 2 full questions (with a maximum of four sub questions) from each module.
- Each full question will have sub questions covering all the topics under a module.
- The students will have to answer 5 full questions, selecting one full question from each module.

Text Books:

- 1. Al Sweigart, "Automate the Boring Stuff with Python", 1st Edition, No Starch Press, 2015. (Available under CC-BY-NC-SA license at https://automatetheboringstuff.com/) (Chapters 1 to 18)
- 2. Allen B. Downey, "Think Python: How to Think Like a Computer Scientist", 2nd Edition, Green Tea Press, 2015. (Available under CC-BY-NC license at http://greenteapress.com/thinkpython2/thinkpython2.pdf)
 (Chapters 13, 15, 16, 17, 18) (Download pdf/html files from the above links)

Reference Books:

1. Gowrishankar S, Veena A, "Introduction to Python Programming", 1st Edition, CRC Press/Taylor & Francis, 2018. ISBN-13: 978-0815394372

8

- 2. Jake VanderPlas, "Python Data Science Handbook: Essential Tools for Working with Data",
- 1st Edition, O'Reilly Media, 2016. ISBN-13: 978-1491912058
 3. Charles Dierbach, "Introduction to Computer Science Using Python", 1st Edition, Wiley India Pvt Ltd, 2015. ISBN-13: 978-8126556014
- 4. Wesley J Chun, "Core Python Applications Programming", 3rd Edition, Pearson Education India, 2015. ISBN-13: 978-9332555365

UNIX PROGRAMMING (Effective from the academic year 2018 -2019) SEMESTER – V			
Course Code	18CS56	CIE Marks	40
Number of Contact Hours/Week	3:0:0	SEE Marks	60
Total Number of Contact Hours	40	Exam Hours	03
CREDITS – 3			

Course Learning Objectives: This course (18CS56) will enable students to

- Interpret the features of UNIX and basic commands.
- Demonstrate different UNIX files and permissions
- Implement shell programs.
- Explain UNIX process, IPC and signals.

Medials 1	Comtost
Module 1	Contact Hours
Introduction: Unix Components/Architecture. Features of Unix. The UNIX Environment	08
and UNIX Structure, Posix and Single Unix specification. General features of Unix	
commands/ command structure. Command arguments and options. Basic Unix commands	
such as echo, printf, ls, who, date, passwd, cal, Combining commands. Meaning of Internal	
and external commands. The type command: knowing the type of a command and locating it.	
The root login. Becoming the super user: su command.	
Unix files: Naming files. Basic file types/categories. Organization of files. Hidden files.	
Standard directories. Parent child relationship. The home directory and the HOME variable.	
Reaching required files- the PATH variable, manipulating the PATH, Relative and absolute	
pathnames. Directory commands – pwd, cd, mkdir, rmdir commands. The dot (.) and double	
dots () notations to represent present and parent directories and their usage in relative path	
names. File related commands – cat, mv, rm, cp, wc and od commands.	
RBT: L1, L2	
Module 2	
File attributes and permissions: The ls command with options. Changing file permissions:	08
the relative and absolute permissions changing methods. Recursively changing file	
permissions. Directory permissions.	
The shells interpretive cycle: Wild cards. Removing the special meanings of wild cards.	
Three standard files and redirection. Connecting commands: Pipe. Basic and Extended	
regular expressions. The grep, egrep. Typical examples involving different regular	
expressions.	
Shell programming: Ordinary and environment variables. The .profile. Read and readonly	
commands. Command line arguments. exit and exit status of a command. Logical operators	
for conditional execution. The test command and its shortcut. The if, while, for and case	
control statements. The set and shift commands and handling positional parameters. The here	
(<<) document and trap command. Simple shell program examples.	
RBT: L1, L2	
Module 3	
UNIX File APIs: General File APIs, File and Record Locking, Directory File APIs, Device	08
File APIs, FIFO File APIs, Symbolic Link File APIs.	
UNIX Processes and Process Control:	
The Environment of a UNIX Process: Introduction, main function, Process Termination,	
Command-Line Arguments, Environment List, Memory Layout of a C Program, Shared	
Libraries, Memory Allocation, Environment Variables, setjmp and longjmp Functions,	
getrlimit, setrlimit Functions, UNIX Kernel Support for Processes.	
Process Control: Introduction, Process Identifiers, fork, vfork, exit, wait, waitpid, wait3,	

wait4 Functions, Race Conditions, exec Functions	
RBT: L1, L2, L3	
Module 4	
Changing User IDs and Group IDs, Interpreter Files, system Function, Process Accounting,	08
User Identification, Process Times, I/O Redirection.	
Overview of IPC Methods , Pipes, popen, pclose Functions, Coprocesses, FIFOs, System V	
IPC, Message Queues, Semaphores.	
Shared Memory, Client-Server Properties, Stream Pipes, Passing File Descriptors, An Open	
Server-Version 1, Client-Server Connection Functions.	
RBT: L1, L2, L3	
Module 5	
Signals and Daemon Processes: Signals: The UNIX Kernel Support for Signals, signal,	08
Signal Mask, sigaction, The SIGCHLD Signal and the waitpid Function, The sigsetimp and	
siglongjmp Functions, Kill, Alarm, Interval Timers, POSIX.lb Timers. Daemon Processes:	
Introduction, Daemon Characteristics, Coding Rules, Error Logging, Client-Server Model.	
RBT: L1, L2, L3	

Course Outcomes: The student will be able to:

- Explain Unix Architecture, File system and use of Basic Commands
- Illustrate Shell Programming and to write Shell Scripts
- Categorize, compare and make use of Unix System Calls
- Build an application/service over a Unix system.

Question Paper Pattern:

- The question paper will have ten questions.
- Each full Question consisting of 20 marks
- There will be 2 full questions (with a maximum of four sub questions) from each module.
- Each full question will have sub questions covering all the topics under a module.
- The students will have to answer 5 full questions, selecting one full question from each module.

Textbooks:

- 1. Sumitabha Das., Unix Concepts and Applications., 4thEdition., Tata McGraw Hill (Chapter 1,2 ,3,4,5,6,8,13,14)
- 2. W. Richard Stevens: Advanced Programming in the UNIX Environment, 2nd Edition, Pearson Education, 2005 (Chapter 3,7,8,10,13,15)
- 3. Unix System Programming Using C++ Terrence Chan, PHI, 1999. (Chapter 7,8,9,10)

Reference Books:

- 1. M.G. Venkatesh Murthy: UNIX & Shell Programming, Pearson Education.
- 2. Richard Blum, Christine Bresnahan: Linux Command Line and Shell Scripting Bible, 2ndEdition, Wiley,2014.

Faculty can utilize open source tools to make teaching and learning more interactive.

COMPUTER NETWORK LABORATORY (Effective from the academic year 2018 -2019) SEMESTER – V			
Course Code	18CSL57	CIE Marks	40
Number of Contact Hours/Week	0:2:2	SEE Marks	60
Total Number of Lab Contact Hours	36	Exam Hours	03
Credits _ 2			

Course Learning Objectives: This course (18CSL57) will enable students to:

- Demonstrate operation of network and its management commands
- Simulate and demonstrate the performance of GSM and CDMA
- Implement data link layer and transport layer protocols.

Descriptions (if any):

- For the experiments below modify the topology and parameters set for the experiment and take multiple rounds of reading and analyze the results available in log files. Plot necessary graphs and conclude. Use NS2/NS3.
- Installation procedure of the required software must be demonstrated, carried out in groups and documented in the journal.

Programs	List:
	PART A
1.	Implement three nodes point – to – point network with duplex links between them. Set the
	queue size, vary the bandwidth and find the number of packets dropped.
2.	Implement transmission of ping messages/trace route over a network topology consisting of 6
	nodes and find the number of packets dropped due to congestion.
3.	Implement an Ethernet LAN using n nodes and set multiple traffic nodes and plot congestion window for different source / destination.
4.	Implement simple ESS and with transmitting nodes in wire-less LAN by simulation and
	determine the performance with respect to transmission of packets.
5.	Implement and study the performance of GSM on NS2/NS3 (Using MAC layer) or
	equivalent environment.
6.	Implement and study the performance of CDMA on NS2/NS3 (Using stack called Call net)
	or equivalent environment
	PART B (Implement the following in Java)
7.	Write a program for error detecting code using CRC-CCITT (16- bits).
8.	Write a program to find the shortest path between vertices using bellman-ford algorithm.
9.	Using TCP/IP sockets, write a client – server program to make the client send the file name
	and to make the server send back the contents of the requested file if present.
10.	Write a program on datagram socket for client/server to display the messages on client side,
	typed at the server side.
11.	Write a program for simple RSA algorithm to encrypt and decrypt the data.
12.	Write a program for congestion control using leaky bucket algorithm.

Laboratory Outcomes: The student should be able to:

- Analyze and Compare various networking protocols.
- Demonstrate the working of different concepts of networking.
- Implement, analyze and evaluate networking protocols in NS2 / NS3 and JAVA programming language

Conduct of Practical Examination:

• Experiment distribution

- o For laboratories having only one part: Students are allowed to pick one experiment from the lot with equal opportunity.
- o For laboratories having PART A and PART B: Students are allowed to pick one experiment from PART A and one experiment from PART B, with equal opportunity.
- Change of experiment is allowed only once and marks allotted for procedure to be made zero of the changed part only.
- Marks Distribution (Courseed to change in accoradance with university regulations)
 - i) For laboratories having only one part Procedure + Execution + Viva-Voce: 15+70+15 = 100 Marks
 - j) For laboratories having PART A and PART B
 - i. Part A Procedure + Execution + Viva = 6 + 28 + 6 = 40 Marks
 - ii. Part B Procedure + Execution + Viva = 9 + 42 + 9 = 60 Marks

DBMS LABORATORY WITH MINI PROJECT (Effective from the academic year 2018 -2019) SEMESTER – V			
Course Code	18CSL58	CIE Marks	40
Number of Contact Hours/Week	0:2:2	SEE Marks	60
Total Number of Lab Contact Hours	36	Exam Hours	03
Credits – 2			

Course Learning Objectives: This course (18CSL58) will enable students to:

- Foundation knowledge in database concepts, technology and practice to groom students into well-informed database application developers.
- Strong practice in SQL programming through a variety of database problems.
- Develop database applications using front-end tools and back-end DBMS.

Descriptions (if any):

PART-A: SQL Programming (Max. Exam Mks. 50)

- Design, develop, and implement the specified queries for the following problems using Oracle, MySQL, MS SQL Server, or any other DBMS under LINUX/Windows environment.
- Create Schema and insert at least 5 records for each table. Add appropriate database constraints.

PART-B: Mini Project (Max. Exam Mks. 30)

• Use Java, C#, PHP, Python, or any other similar front-end tool. All applications must be demonstrated on desktop/laptop as a stand-alone or web based application (Mobile apps on Android/IOS are not permitted.)

Installation procedure of the required software must be demonstrated, carried out in groups and documented in the journal.

Programs List:	Progran	ns List	:
----------------	----------------	---------	---

PART A

1. Consider the following schema for a Library Database:

BOOK(Book id, Title, Publisher_Name, Pub_Year)

BOOK_AUTHORS(<u>Book_id</u>, Author_Name)

PUBLISHER(Name, Address, Phone)

BOOK_COPIES(Book_id, Programme_id, No-of_Copies)

BOOK_LENDING(Book_id, Programme_id, Card_No, Date_Out, Due_Date)

LIBRARY_PROGRAMME(<u>Programme_id</u>, Programme_Name, Address)

Write SQL queries to

- 1. Retrieve details of all books in the library id, title, name of publisher, authors, number of copies in each Programme, etc.
- 2. Get the particulars of borrowers who have borrowed more than 3 books, but from Jan 2017 to Jun 2017.
- 3. Delete a book in BOOK table. Update the contents of other tables to reflect this data manipulation operation.
- 4. Partition the BOOK table based on year of publication. Demonstrate its working with a simple query.
- **5.** Create a view of all books and its number of copies that are currently available in the Library.
- 2. Consider the following schema for Order Database:

SALESMAN(Salesman_id, Name, City, Commission)

CUSTOMER(Customer id, Cust_Name, City, Grade, Salesman_id)

ORDERS(Ord No, Purchase_Amt, Ord_Date, Customer_id, Salesman_id)

Write SQL queries to

1. Count the customers with grades above Bangalore's average.

2. Find the name and numbers of all salesman who had more than one customer. 3. List all the salesman and indicate those who have and don't have customers in their cities (Use UNION operation.) 4. Create a view that finds the salesman who has the customer with the highest order of a day. 5. Demonstrate the DELETE operation by removing salesman with id 1000. All his orders must also be deleted. 3. Consider the schema for Movie Database: ACTOR(Act_id, Act_Name, Act_Gender) DIRECTOR(Dir id, Dir Name, Dir Phone) MOVIES(Mov id, Mov Title, Mov Year, Mov Lang, Dir id) MOVIE CAST(Act id, Mov id, Role) RATING(Mov_id, Rev_Stars) Write SQL queries to 1. List the titles of all movies directed by 'Hitchcock'. 2. Find the movie names where one or more actors acted in two or more movies. 3. List all actors who acted in a movie before 2000 and also in a movie after 2015 (use JOIN operation). 4. Find the title of movies and number of stars for each movie that has at least one rating and find the highest number of stars that movie received. Sort the result by movie title. 5. Update rating of all movies directed by 'Steven Spielberg' to 5. Consider the schema for College Database: 4. STUDENT(USN, SName, Address, Phone, Gender) SEMSEC(<u>SSID</u>, Sem, Sec) CLASS(USN, SSID) COURSE(Subcode, Title, Sem, Credits) IAMARKS(USN, Subcode, SSID, Test1, Test2, Test3, FinalIA) Write SQL queries to 1. List all the student details studying in fourth semester 'C' section. 2. Compute the total number of male and female students in each semester and in each section. 3. Create a view of Test1 marks of student USN '1BI15CS101' in all Courses. 4. Calculate the FinalIA (average of best two test marks) and update the corresponding table for all students. 5. Categorize students based on the following criterion: If FinalIA = 17 to 20 then CAT = 'Outstanding' If FinalIA = 12 to 16 then CAT = 'Average' If FinalIA < 12 then CAT = 'Weak' Give these details only for 8th semester A, B, and C section students. 5. Consider the schema for Company Database: EMPLOYEE(SSN, Name, Address, Sex, Salary, SuperSSN, DNo) DEPARTMENT(DNo, DName, MgrSSN, MgrStartDate) DLOCATION(DNo,DLoc) PROJECT(PNo, PName, PLocation, DNo) WORKS ON(SSN, PNo, Hours) Write SQL queries to 1. Make a list of all project numbers for projects that involve an employee whose last name is 'Scott', either as a worker or as a manager of the department that controls the project. 2. Show the resulting salaries if every employee working on the 'IoT' project is

	given a 10 percent raise.
3.	Find the sum of the salaries of all employees of the 'Accounts' department, as
	well as the maximum salary, the minimum salary, and the average salary in this
	department
4	Retrieve the name of each employee who works on all the projects controlledby
	department number 5 (use NOT EXISTS operator).
5.	For each department that has more than five employees, retrieve the department
	number and the number of its employees who are making more than Rs.
	6,00,000.
	PART B: Mini Project
• For any	y problem selected
Make s	sure that the application should have five or more tables

Laboratory Outcomes: The student should be able to:

Indicative areas include; health care

- Create, Update and query on the database.
- Demonstrate the working of different concepts of DBMS
- Implement, analyze and evaluate the project developed for an application.

Conduct of Practical Examination:

- Experiment distribution
 - For laboratories having only one part: Students are allowed to pick one experiment from the lot with equal opportunity.
 - o For laboratories having PART A and PART B: Students are allowed to pick one experiment from PART A and one experiment from PART B, with equal opportunity.
- Change of experiment is allowed only once and marks allotted for procedure to be made zero of the changed part only.
- Marks Distribution (Courseed to change in accoradance with university regulations)
 - k) For laboratories having only one part Procedure + Execution + Viva-Voce: 15+70+15 = 100 Marks
 - 1) For laboratories having PART A and PART B
 - i. Part A Procedure + Execution + Viva = 6 + 28 + 6 = 40 Marks
 - ii. Part B Procedure + Execution + Viva = 9 + 42 + 9 = 60 Marks

B. E. COMMON TO ALL PROGRAMMES

Choice Based Credit System (CBCS) and Outcome Based Education (OBE) $SEMESTER-V \label{eq:control}$

ENVIRONMENTAL STUDIES

Course Code	18CIV59	CIE Marks	40
Teaching Hours / Week (L:T:P)	(1:0:0)	SEE Marks	60
Credits	01	Exam Hours	02

Module - 1

Ecosystems (Structure and Function): Forest, Desert, Wetlands, Riverine, Oceanic and Lake.

Biodiversity: Types, Value; Hot-spots; Threats and Conservation of biodiversity, Forest Wealth, and Deforestation.

Module - 2

Advances in Energy Systems (Merits, Demerits, Global Status and Applications): Hydrogen, Solar, OTEC, Tidal and Wind.

Natural Resource Management (Concept and case-studies): Disaster Management, Sustainable Mining, Cloud Seeding, and Carbon Trading.

Module - 3

Environmental Pollution (Sources, Impacts, Corrective and Preventive measures, Relevant Environmental Acts, Case-studies): Surface and Ground Water Pollution; Noise pollution; Soil Pollution and Air Pollution.

Waste Management & Public Health Aspects: Bio-medical Wastes; Solid waste; Hazardous wastes; E-wastes; Industrial and Municipal Sludge.

Module - 4

Global Environmental Concerns (Concept, policies and case-studies): Ground water depletion/recharging, Climate Change; Acid Rain; Ozone Depletion; Radon and Fluoride problem in drinking water; Resettlement and rehabilitation of people, Environmental Toxicology.

Module - 5

Latest Developments in Environmental Pollution Mitigation Tools (Concept and Applications): G.I.S. & Remote Sensing, Environment Impact Assessment, Environmental Management Systems, ISO14001; Environmental Stewardship-NGOs.

Field work: Visit to an Environmental Engineering Laboratory or Green Building or Water Treatment Plant or Waste water treatment Plant; ought to be Followed by understanding of process and its brief documentation.

Course Outcomes: At the end of the course, students will be able to:

- CO1: Understand the principles of ecology and environmental issues that apply to air, land, and water issues on a global scale,
- CO2: Develop critical thinking and/or observation skills, and apply them to the analysis of a problem or question related to the environment.
- CO3: Demonstrate ecology knowledge of a complex relationship between biotic and abiotic components.
- CO4: Apply their ecological knowledge to illustrate and graph a problem and describe the realities that managers face when dealing with complex issues.

Question paper pattern:

- The Question paper will have 100 objective questions.
- Each question will be for 01 marks
- Student will have to answer all the questions in an OMR Sheet.
- The Duration of Exam will be 2 hours.

Sl. No.	Title of the Book	Name of the Author/s	Name of the Publisher	Edition and Year
Textbool	x/s			

1	Environmental Studies	Benny Joseph	Tata Mc Graw – Hill.	2 nd Edition, 2012
2.	Environmental Studies	S M Prakash	Pristine Publishing House, Mangalore	3 rd Edition' 2018
3	Environmental Studies – From Crisis to Cure	R Rajagopalan	Oxford Publisher	2005
Referen	nce Books			
1	Principals of Environmental Science and Engineering	Raman Sivakumar	Cengage learning, Singapur.	2 nd Edition, 2005
2	Environmental Science – working with the Earth	G.Tyler Miller Jr.	Thomson Brooks /Cole,	11 th Edition, 2006
3	Text Book of Environmental and Ecology	Pratiba Sing, Anoop Singh& Piyush Malaviya	Acme Learning Pvt. Ltd. New Delhi.	1 st Edition

SYSTEM SOFTWARE AND COMPILERS (Effective from the academic year 2018 -2019) SEMESTER - VI **Course Code** 18CS61 **CIE Marks** 40 **Number of Contact Hours/Week** 3:2:0 **SEE Marks** 60 **Total Number of Contact Hours** 50 **Exam Hours** 03

CREDITS –4

Course Learning Objectives: This course (18CS61) will enable students to:

- Define System Software.
- Familiarize with source file, object file and executable file structures and libraries
- Describe the front-end and back-end phases of compiler and their importance to students

Module 1	Contact Hours
Introduction to System Software, Machine Architecture of SIC and SIC/XE. Assemblers: Basic assembler functions, machine dependent assembler features, machine independent assembler features, assembler design options. Basic Loader Functions Text book 1: Chapter 1: 1.1,1.2,1.3.1,1.3.2, Chapter 2: 2.1 to 2.4, Chapter 3,3.1 RBT: L1, L2, L3	10
Module 2	
Introduction: Language Processors, The structure of a compiler, The evaluation of programming languages, The science of building compiler, Applications of compiler technology. Lexical Analysis: The role of lexical analyzer, Input buffering, Specifications of token, recognition of tokens.	10
Text book 2: Chapter 1 1.1-1.5 Chapter 3: 3.1 – 3.4	
RBT: L1, L2, L3	
Module 3	
Syntax Analysis: Introduction, Context Free Grammars, Writing a grammar, Top Down Parsers, Bottom-Up Parsers Text book 2: Chapter 4 4.1, 4.2 4.3 4.4 4.5	10
RBT: L1, L2, L3	
Module 4	
Lex and Yacc –The Simplest Lex Program, Grammars, Parser-Lexer Communication, A YACC Parser, The Rules Section, Running LEX and YACC, LEX and Hand- Written Lexers, Using LEX - Regular Expression, Examples of Regular Expressions, A Word Counting Program, Using YACC – Grammars, Recursive Rules, Shift/Reduce Parsing, What YACC Cannot Parse, A YACC Parser - The Definition Section, The Rules Section, The LEXER, Compiling and Running a Simple Parser, Arithmetic Expressions and Ambiguity. Text book 3: Chapter 1,2 and 3. RBT: L1, L2, L3	10
Module 5	
Syntax Directed Translation, Intermediate code generation, Code generation Text book 2: Chapter 5.1, 5.2, 5.3, 6.1, 6.2, 8.1, 8.2 RBT: L1, L2, L3 Course Outcomes: The student will be able to:	10

- **Course Outcomes:** The student will be able to :
 - Explain system software
 - Design and develop lexical analyzers, parsers and code generators
 - Utilize lex and yacc tools for implementing different concepts of system software

Question Paper Pattern:

- The question paper will have ten questions.
- Each full Question consisting of 20 marks
- There will be 2 full questions (with a maximum of four sub questions) from each module.
- Each full question will have sub questions covering all the topics under a module.
- The students will have to answer 5 full questions, selecting one full question from each module.

Textbooks:

- 1. System Software by Leland. L. Beck, D Manjula, 3rd edition, 2012
- 2. Alfred V Aho, Monica S. Lam, Ravi Sethi, Jeffrey D. Ullman , Compilers-Principles, Techniques and Tools, Pearson, 2nd edition, 2007
- 3. Doug Brown, John Levine, Tony Mason, lex & yacc, O'Reilly Media, October 2012.

- 1. Systems programming Srimanta Pal, Oxford university press, 2016
- 2. System programming and Compiler Design, K C Louden, Cengage Learning
- 3. System software and operating system by D. M. Dhamdhere TMG
- 4. Compiler Design, K Muneeswaran, Oxford University Press 2013.

	GRAPHICS AND from the academic	VISUALIZATION	
(Effective	SEMESTER –	•	
Course Code	18CS62	CIE Marks	40
Number of Contact Hours/Week	3:2:0	SEE Marks	60
Total Number of Contact Hours	50	Exam Hours	03
	CREDITS -		
Course Learning Objectives: This cou			
 Explain hardware, software and 	• •		
 Illustrate interactive computer g 			
 Design and implementation of a 	-	-	es.
 Demonstrate Geometric transfo 		· ·	
Infer the representation of curve	es, surfaces, Color a	nd Illumination models	
Module 1			Contact
0	O GI G		Hours
Overview: Computer Graphics and Computer Compute		•	
graphics, Application of Computer G	•		
Raster Scan displays, graphics softw reference frames, specifying two-dimen			
OpenGL point functions, OpenGL lin			
attributes, OpenGL point attribute func			
algorithms(DDA, Bresenham's), circle			,
Text-1:Chapter -1: 1-1 to 1-9, 2-1(pag			
RBT: L1, L2, L3		, ,	
Module 2			
Fill area Primitives, 2D Geometric Tr	ansformations and	l 2D viewing: Fill area Primiti	ves: 10
Polygon fill-areas, OpenGL polygon fi		1	
7 1 1 78	ll area functions, fil	i area auributes, general scan	line
polygon fill algorithm, OpenGL fill-are	a attribute function	s. 2DGeometric Transformation	ons:
polygon fill algorithm, OpenGL fill-are	a attribute function	s. 2DGeometric Transformation	ons:
polygon fill algorithm, OpenGL fill-are Basic 2D Geometric Transformations, a Inverse transformations, 2DComposite	ea attribute function matrix representation e transformations,	s. 2DGeometric Transformations and homogeneous coordinations other 2D transformations, ra	ons: ates. aster
polygon fill algorithm, OpenGL fill-are Basic 2D Geometric Transformations, Inverse transformations, 2DComposite methods for geometric transformations	ea attribute function matrix representation e transformations, , OpenGL raster tra	s. 2DGeometric Transformations and homogeneous coordinations other 2D transformations, ransformations, OpenGL geometric Coordinations, OpenGL geometric Coordi	ons: ates. aster etric
polygon fill algorithm, OpenGL fill-are Basic 2D Geometric Transformations, Inverse transformations, 2DComposite methods for geometric transformations transformations function, 2D viewing: 2	ea attribute function matrix representation transformations, OpenGL raster transformations	s. 2DGeometric Transformations and homogeneous coordinations other 2D transformations, raunsformations, OpenGL geome, OpenGL 2D viewing function	ons: ates. aster etric
polygon fill algorithm, OpenGL fill-are Basic 2D Geometric Transformations, Inverse transformations, 2DComposite methods for geometric transformations transformations function, 2D viewing: 2 Text-1:Chapter 3-14 to 3-16,4-9,4-10, RBT: L1, L2, L3	ea attribute function matrix representation transformations, OpenGL raster transformations	s. 2DGeometric Transformations and homogeneous coordinations other 2D transformations, raunsformations, OpenGL geome, OpenGL 2D viewing function	ons: ates. aster etric
polygon fill algorithm, OpenGL fill-are Basic 2D Geometric Transformations, Inverse transformations, 2DComposite methods for geometric transformations transformations function, 2D viewing: 2 Text-1:Chapter 3-14 to 3-16,4-9,4-10, RBT: L1, L2, L3 Module 3	ea attribute function matrix representation transformations, OpenGL raster transformations transformations. OpenGL raster transformations transformations are transformations to be a second transformation of the transform	s. 2DGeometric Transformations and homogeneous coordinations other 2D transformations, ramsformations, OpenGL geometric penGL 2D viewing function 7,6-1,6-4	ons: ates. aster etric ns.
polygon fill algorithm, OpenGL fill-are Basic 2D Geometric Transformations, Inverse transformations, 2DComposite methods for geometric transformations transformations function, 2D viewing: 2 Text-1:Chapter 3-14 to 3-16,4-9,4-10, RBT: L1, L2, L3 Module 3 Clipping,3D Geometric Transforma	ea attribute function matrix representation transformations, openGL raster transformations tra	s. 2DGeometric Transformations and homogeneous coordinations other 2D transformations, ramsformations, OpenGL geometric openGL 2D viewing function 7,6-1,6-4 Illumination Models: Clipp	ons: ates. aster etric ns.
polygon fill algorithm, OpenGL fill-are Basic 2D Geometric Transformations, Inverse transformations, 2DComposite methods for geometric transformations transformations function, 2D viewing: 2 Text-1:Chapter 3-14 to 3-16,4-9,4-10, RBT: L1, L2, L3 Module 3 Clipping,3D Geometric Transformationing window, normalization and vi	tions, Color and ewport transformations	s. 2DGeometric Transformations and homogeneous coordinations and homogeneous coordinations other 2D transformations, ransformations, OpenGL geometric period (1988). OpenGL 2D viewing function (1988). Clippons, clipping algorithms, 2D p	ons: ates. aster etric ns. ing: 10
polygon fill algorithm, OpenGL fill-are Basic 2D Geometric Transformations, Inverse transformations, 2DComposite methods for geometric transformations transformations function, 2D viewing: 2 Text-1:Chapter 3-14 to 3-16,4-9,4-10, RBT: L1, L2, L3 Module 3 Clipping,3D Geometric Transformations window, normalization and vicipping, 2D line clipping algorithms: 6	tions, Color and ewport transformatic	s. 2DGeometric Transformations and homogeneous coordinations and homogeneous coordinations other 2D transformations, ramsformations, OpenGL geometric period of the coordination of the co	ons: ates. aster etric ns. ing: 10 oint area
polygon fill algorithm, OpenGL fill-are Basic 2D Geometric Transformations, Inverse transformations, 2DComposite methods for geometric transformations transformations function, 2D viewing: 2 Text-1:Chapter 3-14 to 3-16,4-9,4-10, RBT: L1, L2, L3 Module 3 Clipping,3D Geometric Transformation window, normalization and vicipping window, normalization and vicipping, 2D line clipping algorithms: oclipping: Sutherland-Hodgeman processing statements.	ea attribute function matrix representation transformations, openGL raster transformations. OpenGL raster transformations, color and ewport transformation cohen-sutherland linelygon clipping	s. 2DGeometric Transformations and homogeneous coordinations and homogeneous coordinations other 2D transformations, ransformations, OpenGL geometric, OpenGL 2D viewing function 7,6-1,6-4 Illumination Models: Clippons, clipping algorithms,2D proceedings only polygon fill algorithm only.3DGeometric	ons: ates. aster etric ns. ing: 10 oint area etric
polygon fill algorithm, OpenGL fill-are Basic 2D Geometric Transformations, Inverse transformations, 2DComposite methods for geometric transformations transformations function, 2D viewing: 2 Text-1:Chapter 3-14 to 3-16,4-9,4-10, RBT: L1, L2, L3 Module 3 Clipping,3D Geometric Transformatioping window, normalization and vicipping, 2D line clipping algorithms: clipping: Sutherland-Hodgeman pransformations: 3D translation, rotati	tions, Color and ewport transformations on, scaling, composition, scaling, composition, scaling, compositions, com	s. 2DGeometric Transformations and homogeneous coordinations and homogeneous coordinations other 2D transformations, ransformations, OpenGL geometric, OpenGL 2D viewing function 7,6-1,6-4 Illumination Models: Clippons, clipping algorithms,2D proceedings only polygon fill algorithm only.3DGeometric 3D transformations, other	ons: ates. aster etric ns. ing: 10 oint area etric 3D
polygon fill algorithm, OpenGL fill-are Basic 2D Geometric Transformations, Inverse transformations, 2DComposite methods for geometric transformations transformations function, 2D viewing: 2 Text-1:Chapter 3-14 to 3-16,4-9,4-10, RBT: L1, L2, L3 Module 3 Clipping,3D Geometric Transformation clipping window, normalization and vicipping, 2D line clipping algorithms: Clipping: Sutherland-Hodgeman processing and processing transformations and vicipping: Sutherland-Hodgeman processing transformations and vicipping: Sutherland-Hodgeman processing transformations and vicipping: Sutherland-Hodgeman processing transformations and vicipping: Sutherland-Hodgeman processing transformations, 2DComposite and 2DComposite a	tions, Color and ewport transformation cohen-sutherland line on, scaling, composition, copenGL geometric cohen-sutherland line of the color of the c	s. 2DGeometric Transformations and homogeneous coordinations and homogeneous coordinations other 2D transformations, ransformations, OpenGL geometric, OpenGL 2D viewing function 7,6-1,6-4 Illumination Models: Clippons, clipping algorithms,2D proceeding only polygon fill algorithm only.3DGeometric transformations functions. Comparison of the coordination of the co	ons: ates. aster etric ns. ing: oint area etric 3D oolor

Models: Properties of light, color models, RGB and CMY color models. Illumination Models: Light sources, basic illumination models-Ambient light, diffuse reflection, specular and phong model, Corresponding openGL functions.

Text-1:Chapter: 6-2 to 6-08 (Excluding 6-4),5-9 to 5-17(Excluding 5-15),12-1,12-2,12-4,12-6,10-1,10-3

RBT: L1, L2, L3 Module 4

3D Viewing and Visible Surface Detection: 3DViewing:3D viewing concepts, 3D viewing

pipeline, 3D viewing coordinate parameters , Transformation from world to viewing coordinates, Projection transformation, orthogonal projections, perspective projections, The viewport transformation and 3D screen coordinates. OpenGL 3D viewing functions. Visible Surface Detection Methods: Classification of visible surface Detection algorithms, depth buffer method only and OpenGL visibility detection functions.

Text-1: Chapter: 7-1 to 7-10(Excluding 7-7), 9-1,9-3, 9-14

RBT: L1, L2, L3

Module 5

Input& interaction, Curves and Computer Animation: Input and Interaction: Input devices, clients and servers, Display Lists, Display Lists and Modeling, Programming Event Driven Input, Menus Picking, Building Interactive Models, Animating Interactive programs, Design of Interactive programs, Logic operations .Curved surfaces, quadric surfaces, OpenGL Quadric-Surface and Cubic-Surface Functions, Bezier Spline Curves, Bezier surfaces, OpenGL curve functions. Corresponding openGL functions.

Text-1:Chapter :8-3 to 8-6 (Excluding 8-5),8-9,8-10,8-11,3-8,8-18,13-11,3-2,13-3,13-4,13-10

Text-2: Chapter 3: 3-1 to 3.11: Input& interaction

RBT: L1, L2, L3

Course Outcomes: The student will be able to:

- Design and implement algorithms for 2D graphics primitives and attributes.
- Illustrate Geometric transformations on both 2D and 3D objects.
- Apply concepts of clipping and visible surface detection in 2D and 3D viewing, and Illumination Models.

10

Decide suitable hardware and software for developing graphics packages using OpenGL.

Question Paper Pattern:

- The question paper will have ten questions.
- Each full Question consisting of 20 marks
- There will be 2 full questions (with a maximum of four sub questions) from each module.
- Each full question will have sub questions covering all the topics under a module.
- The students will have to answer 5 full questions, selecting one full question from each module.

Textbooks:

- 1. Donald Hearn & Pauline Baker: Computer Graphics with OpenGL Version,3rd / 4th Edition, Pearson Education,2011
- 2. Edward Angel: Interactive Computer Graphics- A Top Down approach with OpenGL, 5th edition. Pearson Education, 2008

- 1. James D Foley, Andries Van Dam, Steven K Feiner, John F Huges Computer graphics with OpenGL: pearson education
- 2. Xiang, Plastock: Computer Graphics, sham's outline series, 2nd edition, TMG.
- 3. Kelvin Sung, Peter Shirley, steven Baer : Interactive Computer Graphics, concepts and applications, Cengage Learning
- 4. M M Raikar & Shreedhara K S Computer Graphics using OpenGL, Cengage publication

WEB TECHNOLOGY AND ITS APPLICATIONS (Effective from the academic year 2018 -2019) SEMESTER – VI			
Course Code	18CS63	CIE Marks	40
Number of Contact Hours/Week	3:2:0	SEE Marks	60
Total Number of Contact Hours	50	Exam Hours	03
CDEDITE 4			

CREDITS –4

Course Learning Objectives: This course (18CS63) will enable students to:

- Illustrate the Semantic Structure of HTML and CSS
- Compose forms and tables using HTML and CSS
- Design Client-Side programs using JavaScript and Server-Side programs using PHP
- Infer Object Oriented Programming capabilities of PHP
- Examine JavaScript frameworks such as jQuery and Backbone

Examine Javascript frameworks such as JQuery and Backbone	l ~
Module 1	Contact
The state of the s	Hours
Introduction to HTML, What is HTML and Where did it come from?, HTML Syntax,	10
Semantic Markup, Structure of HTML Documents, Quick Tour of HTML Elements, HTML5	
Semantic Structure Elements, Introduction to CSS, What is CSS, CSS Syntax, Location of	
Styles, Selectors, The Cascade: How Styles Interact, The Box Model, CSS Text Styling.	
Textbook 1: Ch. 2, 3	
RBT: L1, L2, L3	
Module 2	
HTML Tables and Forms, Introducing Tables, Styling Tables, Introducing Forms, Form	10
Control Elements, Table and Form Accessibility, Microformats, Advanced CSS: Layout,	
Normal Flow, Positioning Elements, Floating Elements, Constructing Multicolumn Layouts,	
Approaches to CSS Layout, Responsive Design, CSS Frameworks.	
Textbook 1: Ch. 4,5	
RBT: L1, L2, L3	
Module 3	
JavaScript: Client-Side Scripting, What is JavaScript and What can it do?, JavaScript Design	10
Principles, Where does JavaScript Go?, Syntax, JavaScript Objects, The Document Object	
Model (DOM), JavaScript Events, Forms, Introduction to Server-Side Development with	
PHP, What is Server-Side Development, A Web Server's Responsibilities, Quick Tour of	
PHP, Program Control, Functions	
Textbook 1: Ch. 6, 8	
RBT: L1, L2, L3	
Module 4	
PHP Arrays and Superglobals, Arrays, \$_GET and \$_POST Superglobal Arrays, \$_SERVER	10
Array, \$_Files Array, Reading/Writing Files, PHP Classes and Objects, Object-Oriented	
Overview, Classes and Objects in PHP, Object Oriented Design, Error Handling and	
Validation, What are Errors and Exceptions?, PHP Error Reporting, PHP Error and	
Exception Handling	
Textbook 1: Ch. 9, 10	
RBT: L1, L2, L3	
Module 5	
Managing State, The Problem of State in Web Applications, Passing Information via Query	10
Strings, Passing Information via the URL Path, Cookies, Serialization, Session State,	
HTML5 Web Storage, Caching, Advanced JavaScript and jQuery, JavaScript Pseudo-	
Classes, jQuery Foundations, AJAX, Asynchronous File Transmission, Animation, Backbone	

MVC Frameworks, XML Processing and Web Services, XML Processing, JSON, Overview of Web Services.

Textbook 1: Ch. 13, 15,17

RBT: L1, L2, L3

Course Outcomes: The student will be able to:

- Adapt HTML and CSS syntax and semantics to build web pages.
- Construct and visually format tables and forms using HTML and CSS
- Develop Client-Side Scripts using JavaScript and Server-Side Scripts using PHP to generate and display the contents dynamically.
- Appraise the principles of object oriented development using PHP
- Inspect JavaScript frameworks like jQuery and Backbone which facilitates developer to focus on core features.

Question Paper Pattern:

- The question paper will have ten questions.
- Each full Question consisting of 20 marks
- There will be 2 full questions (with a maximum of four sub questions) from each module.
- Each full question will have sub questions covering all the topics under a module.
- The students will have to answer 5 full questions, selecting one full question from each module.

Textbooks:

1. Randy Connolly, Ricardo Hoar, **"Fundamentals of Web Development"**, 1stEdition, Pearson Education India. (**ISBN:**978-9332575271)

Reference Books:

- 1. Robin Nixon, "Learning PHP, MySQL & JavaScript with jQuery, CSS and HTML5", 4thEdition, O'Reilly Publications, 2015. (ISBN:978-9352130153)
- 2. Luke Welling, Laura Thomson, "PHP and MySQL Web Development", 5th Edition, Pearson Education, 2016. (ISBN:978-9332582736)
- 3. Nicholas C Zakas, "Professional JavaScript for Web Developers", 3rd Edition, Wrox/Wiley India, 2012. (ISBN:978-8126535088)
- 4. David Sawyer Mcfarland, "JavaScript & jQuery: The Missing Manual", 1st Edition, O'Reilly/Shroff Publishers & Distributors Pvt Ltd, 2014

Mandatory Note:

Distribution of CIE Marks is a follows (Total 40 Marks):

- 20 Marks through IA Tests
- 20 Marks through practical assessmen

Maintain a copy of the report for verification during LIC visit.

Posssible list of practicals:

- 1. Write a JavaScript to design a simple calculator to perform the following operations: sum, product, difference and quotient.
- 2. Write a JavaScript that calculates the squares and cubes of the numbers from 0 to 10 and outputs HTML text that displays the resulting values in an HTML table format.
- 3. Write a JavaScript code that displays text "TEXT-GROWING" with increasing font size in the interval of 100ms in RED COLOR, when the font size reaches 50pt it displays "TEXT-SHRINKING" in BLUE color. Then the font size decreases to 5pt.
- 4. Develop and demonstrate a HTML5 file that includes JavaScript script that uses functions for the following problems:
 - a. Parameter: A string
 - b. Output: The position in the string of the left-most vowel

- c. Parameter: A number
- d. Output: The number with its digits in the reverse order
- 5. Design an XML document to store information about a student in an engineering college affiliated to VTU. The information must include USN, Name, and Name of the College, Programme, Year of Joining, and email id. Make up sample data for 3 students. Create a CSS style sheet and use it to display the document.
- 6. Write a PHP program to keep track of the number of visitors visiting the web page and to display this count of visitors, with proper headings.
- 7. Write a PHP program to display a digital clock which displays the current time of server.
- 8. Write the PHP programs to do the following:
 - a. Implement simple calculator operations.
 - b. Find the transpose of a matrix.
 - c. Multiplication of two matrices.
 - d. Addition of two matrices.
- 9. Write a PHP program named states.py that declares a variable states with value "Mississippi Alabama Texas Massachusetts Kansas". write a PHP program that does the following:
 - a. Search for a word in variable states that ends in xas. Store this word in element 0 of a list named statesList.
 - b. Search for a word in states that begins with k and ends in s. Perform a case-insensitive comparison. [Note: Passing re.Ias a second parameter to method compile performs a case-insensitive comparison.] Store this word in element 1 of states List.
 - c. Search for a word in states that begins with M and ends in s. Store this word in element 2 of the list.
 - d. Search for a word in states that ends in a. Store this word in element 3 of the list.
- 10. Write a PHP program to sort the student records which are stored in the database using selection sort.

DATA MIN	NING AND DATA	WAREHOUSING	
(Effective		c year 2018 -2019)	
	SEMESTER -	– VI	
Course Code	18CS641	CIE Marks 40	
Number of Contact Hours/Week	3:0:0	SEE Marks 60	
Total Number of Contact Hours	40	Exam Hours 03	
	CREDITS -		
Course Learning Objectives: This cou	urse (18CS641) wil	l enable students to:	
 Define multi-dimensional data 			
 Explain rules related to associa 	tion, classification	and clustering analysis.	
 Compare and contrast between 	different classifica	tion and clustering algorithms	
Module 1			Contac
			Hours
Data Warehousing & modeling:	Basic Concepts:	Data Warehousing: A multitier	08
Architecture, Data warehouse mode	ls: Enterprise wa	rehouse, Data mart and virtual	
warehouse, Extraction, Transformation	n and loading, Da	ta Cube: A multidimensional data	
model, Stars, Snowflakes and Fact	constellations: Scl	nemas for multidimensional Data	
models, Dimensions: The role of cond	ept Hierarchies, M	Measures: Their Categorization and	
computation, Typical OLAP Operations	s	-	
Textbook 2: Ch.4.1,4.2			
RBT: L1, L2, L3			
Module 2			
Data warehouse implementation& I	Data mining: Effi	cient Data Cube computation: An	08
overview, Indexing OLAP Data: Bitma		*	
Queries, OLAP server Architecture RC			
What is data mining, Challenges, Data			
Data Preprocessing, Measures of Simila	•		
Textbook 2: Ch.4.4			
Textbook 1: Ch.1.1,1.2,1.4, 2.1 to 2.4			
RBT: L1, L2, L3			
Module 3			
Association Analysis: Association	Analysis: Problen	n Definition, Frequent Item set	08
Generation, Rule generation. Alternati	•		
Growth Algorithm, Evaluation of Association		8 11 11 11 11 11 11	
Textbook 1: Ch 6.1 to 6.7 (Excluding			
RBT: L1, L2, L3			
Module 4			
Classification: Decision Trees Induct	ion. Method for C	Comparing Classifiers, Rule Based	08
Classifiers, Nearest Neighbor Classifier			
Textbook 1: Ch 4.3,4.6,5.1,5.2,5.3	, Day Coluit Clussii		
RBT: L1, L2, L3			
Module 5			
Module 5 Clustering Analysis: Overview, F	Magne Agglon	parativa Higgschied Clustering	08
<u> </u>			
DBSCAN, Cluster Evaluation, Density	-based Clustering,	, Graph-Based Clustering, Scalable	
Clustering Algorithms. Textbook 1: Ch 8.1 to 8.5, 9.3 to 9.5			
1 CX (1) OK 1; VII O. 1 (0) O. 3, 7, 3 (0) 9, 3			1

RBT: L1, L2, L3

Course Outcomes: The student will be able to :

- Identify data mining problems and implement the data warehouse
- Write association rules for a given data pattern.
- Choose between classification and clustering solution.

Question Paper Pattern:

- The question paper will have ten questions.
- Each full Question consisting of 20 marks
- There will be 2 full questions (with a maximum of four sub questions) from each module.
- Each full question will have sub questions covering all the topics under a module.
- The students will have to answer 5 full questions, selecting one full question from each module.

Textbooks:

- 1. Pang-Ning Tan, Michael Steinbach, Vipin Kumar: Introduction to Data Mining, Pearson, First impression, 2014.
- 2. Jiawei Han, Micheline Kamber, Jian Pei: Data Mining -Concepts and Techniques, 3rd Edition, Morgan Kaufmann Publisher, 2012.

- 1. Sam Anahory, Dennis Murray: Data Warehousing in the Real World, Pearson, Tenth Impression, 2012.
- 2. Michael.J.Berry, Gordon.S.Linoff: Mastering Data Mining, Wiley Edition, second edition, 2012.

OBJECT ORIENTED MODELING AND DESIGN (Effective from the academic year 2018 -2019) SEMESTER – VI			
Course Code	18CS642	CIE Marks	40
Number of Contact Hours/Week	3:0:0	SEE Marks	60
Total Number of Contact Hours	40	Exam Hours	03
CDEDITS 2			

CREDITS –3

Course Learning Objectives: This course (18CS642) will enable students to:

- Describe the concepts involved in Object-Oriented modelling and their benefits.
- Demonstrate concept of use-case model, sequence model and state chart model for a given problem.
- Explain the facets of the unified process approach to design and build a Software system.
- Translate the requirements into implementation for Object Oriented design.
- Choose an appropriate design pattern to facilitate development procedure.

Choose an appropriate design pattern to facilitate development procedure.	
Module 1	Contact Hours
Advanced object and class concepts; Association ends; N-ary associations; Aggregation;	08
Abstract classes; Multiple inheritance; Metadata; Reification; Constraints; Derived Data;	
Packages. State Modeling: Events, States, Transistions and Conditions, State Diagrams, State	
diagram behaviour.	
Text Book-1: 4, 5	
RBT: L1, L2	
Module 2	
UseCase Modelling and Detailed Requirements: Overview; Detailed object-oriented	08
Requirements definitions; System Processes-A use case/Scenario view; Identifying Input and	
outputs-The System sequence diagram; Identifying Object Behaviour-The state chart	
Diagram; Integrated Object-oriented Models.	
Text Book-2:Chapter- 6:Page 210 to 250	
RBT: L1, L2, L3	
Module 3	
Process Overview, System Conception and Domain Analysis: Process Overview:	08
Development stages; Development life Cycle; System Conception: Devising a system	
concept; elaborating a concept; preparing a problem statement. Domain Analysis: Overview	
of analysis; Domain Class model: Domain state model; Domain interaction model; Iterating	
the analysis.	
Text Book-1:Chapter- 10,11,and 12	
Module 4	
Use case Realization :The Design Discipline within up iterations: Object Oriented Design-	08
The Bridge between Requirements and Implementation; Design Classes and Design within	
Class Diagrams; Interaction Diagrams-Realizing Use Case and defining methods; Designing	
with Communication Diagrams; Updating the Design Class Diagram; Package Diagrams-	
Structuring the Major Components; Implementation Issues for Three-Layer Design.	
Text Book-2: Chapter 8: page 292 to 346	
RBT: L1, L2, L3	
Module 5	
Design Patterns: Introduction; what is a design pattern?, Describing design patterns, the	08
catalogue of design patterns, Organizing the catalogue, How design patterns solve design	
problems, how to select a design patterns, how to use a design pattern; Creational patterns:	
prototype and singleton (only); structural patterns adaptor and proxy (only).	

Text Book-3: Ch-1: 1.1, 1.3, 1.4, 1.5, 1.6, 1.7, 1.8, Ch-3, Ch-4. RBT: L1, L2, L3

Course Outcomes: The student will be able to:

- Describe the concepts of object-oriented and basic class modelling.
- Draw class diagrams, sequence diagrams and interaction diagrams to solve problems.
- Choose and apply a befitting design pattern for the given problem.

Question Paper Pattern:

- The question paper will have ten questions.
- Each full Question consisting of 20 marks
- There will be 2 full questions (with a maximum of four sub questions) from each module.
- Each full question will have sub questions covering all the topics under a module.
- The students will have to answer 5 full questions, selecting one full question from each module.

Textbooks:

- 3. Michael Blaha, James Rumbaugh: Object Oriented Modelling and Design with UML,2nd Edition, Pearson Education,2005
- 4. Satzinger, Jackson and Burd: Object-Oriented Analysis & Design with the Unified Process, Cengage Learning, 2005.
- 5. Erich Gamma, Richard Helm, Ralph Johnson and john Vlissides: Design Patterns –Elements of Reusable Object-Oriented Software, Pearson Education, 2007.

- 1. Grady Booch et. al.: Object-Oriented Analysis and Design with Applications,3rd Edition,Pearson Education,2007.
- 2. 2.Frank Buschmann, RegineMeunier, Hans Rohnert, Peter Sommerlad, Michel Stal: Pattern Oriented Software Architecture. A system of patterns, Volume 1, John Wiley and Sons. 2007.
- 3. 3. Booch, Jacobson, Rambaugh: Object-Oriented Analysis and Design with Applications, 3rd edition, pearson, Reprint 2013

CLOUD COMPUTING AND ITS APPLICATIONS (Effective from the academic year 2018 -2019) SEMESTER – VI			
Course Code	18CS643	CIE Marks	40
Number of Contact Hours/Week	3:0:0	SEE Marks	60
Total Number of Contact Hours	40	Exam Hours	03
CREDITS -3			

CREDITS -3

Course Learning Objectives: This course (18CS643) will enable students to:

- Explain the fundamentals of cloud computing
- Illustrate the cloud application programming and aneka platform
- Contrast different cloud platforms used in industry

Module 1	Contact
	Hours
Introduction ,Cloud Computing at a Glance, The Vision of Cloud Computing, Defining a	08
Cloud, A Closer Look, Cloud Computing Reference Model, Characteristics and Benefits,	
Challenges Ahead, Historical Developments, Distributed Systems, Virtualization, Web 2.0,	
Service-Oriented Computing, Utility-Oriented Computing, Building Cloud Computing	
Environments, Application Development, Infrastructure and System Development,	
Computing Platforms and Technologies, Amazon Web Services (AWS), Google AppEngine,	
Microsoft Azure, Hadoop, Force.com and Salesforce.com, Manjrasoft Aneka	
Virtualization, Introduction, Characteristics of Virtualized, Environments Taxonomy of	
Virtualization Techniques, Execution Virtualization, Other Types of Virtualization,	
Virtualization and Cloud Computing, Pros and Cons of Virtualization, Technology Examples	
Xen: Paravirtualization, VMware: Full Virtualization, Microsoft Hyper-V	
Textbook 1: Ch. 1,3	
RBT: L1, L2	
Module 2	
Cloud Computing Architecture, Introduction, Cloud Reference Model, Architecture,	08
Infrastructure / Hardware as a Service, Platform as a Service, Software as a Service, Types of	
Clouds, Public Clouds, Private Clouds, Hybrid Clouds, Community Clouds, Economics of	
the Cloud, Open Challenges, Cloud Definition, Cloud Interoperability and Standards	
Scalability and Fault Tolerance Security, Trust, and Privacy Organizational Aspects	
Aneka: Cloud Application Platform, Framework Overview, Anatomy of the Aneka	
Container, From the Ground Up: Platform Abstraction Layer, Fabric Services, foundation	
Services, Application Services, Building Aneka Clouds, Infrastructure Organization, Logical	
Organization, Private Cloud Deployment Mode, Public Cloud Deployment Mode, Hybrid	
Cloud Deployment Mode, Cloud Programming and Management, Aneka SDK, Management	
Tools	
Textbook 1: Ch. 4,5	
RBT: L1, L2	
Module 3	00
Concurrent Computing: Thread Programming, Introducing Parallelism for Single Machine	08
Computation, Programming Applications with Threads, What is a Thread?, Thread APIs,	
Techniques for Parallel Computation with Threads, Multithreading with Aneka, Introducing	
the Thread Programming Model, Aneka Thread vs. Common Threads, Programming	
Applications with Aneka Threads, Aneka Threads Application Model, Domain	
Decomposition: Matrix Multiplication, Functional Decomposition: Sine, Cosine, and	
Tangent.	
High-Throughput Computing: Task Programming, Task Computing, Characterizing a Task,	

Computing Categories, Frameworks for Task Computing, Task-based Application Models, Embarrassingly Parallel Applications, Parameter Sweep Applications, MPI Applications,	
Workflow Applications with Task Dependencies, Aneka Task-Based Programming, Task	
Programming Model, Developing Applications with the Task Model, Developing Parameter	
Sweep Application, Managing Workflows.	
Textbook 1: Ch. 6, 7	
RBT: L1, L2	
Module 4	
Data Intensive Computing: Map-Reduce Programming, What is Data-Intensive Computing?,	08
Characterizing Data-Intensive Computations, Challenges Ahead, Historical Perspective,	
Technologies for Data-Intensive Computing, Storage Systems, Programming Platforms,	
Aneka MapReduce Programming, Introducing the MapReduce Programming Model,	
Example Application	
Textbook 1: Ch. 8	
RBT: L1, L2	
Module 5	
Cloud Platforms in Industry, Amazon Web Services, Compute Services, Storage Services,	08
Communication Services, Additional Services, Google AppEngine, Architecture and Core	
Concepts, Application Life-Cycle, Cost Model, Observations, Microsoft Azure, Azure Core	
Concepts, SQL Azure, Windows Azure Platform Appliance.	
Cloud Applications Scientific Applications, Healthcare: ECG Analysis in the Cloud, Biology:	
Protein Structure Prediction, Biology: Gene Expression Data Analysis for Cancer Diagnosis,	
Geoscience: Satellite Image Processing, Business and Consumer Applications, CRM and	
ERP, Productivity, Social Networking, Media Applications, Multiplayer Online Gaming.	
Textbook 1: Ch. 9,10	

Course Outcomes: The student will be able to :

- Explain cloud computing, virtualization and classify services of cloud computing
- Illustrate architecture and programming in cloud
- Describe the platforms for development of cloud applications and List the application of cloud.

Question Paper Pattern:

- The question paper will have ten questions.
- Each full Question consisting of 20 marks
- There will be 2 full questions (with a maximum of four sub questions) from each module.
- Each full question will have sub questions covering all the topics under a module.
- The students will have to answer 5 full questions, selecting one full question from each module.

Textbooks:

RBT: L1, L2

1. Rajkumar Buyya, Christian Vecchiola, and Thamarai Selvi Mastering Cloud. Computing McGraw Hill Education

Reference Books:

1. Dan C. Marinescu, Cloud Computing Theory and Practice, Morgan Kaufmann, Elsevier 2013.

AD	VANCED JAVA	AND J2EE	
(Effective from the academic year 2018 -2019)			
	SEMESTER -		_
Course Code	18CS644	CIE Marks	40
Number of Contact Hours/Week	3:0:0	SEE Marks	60
Total Number of Contact Hours	40	Exam Hours	03
	CREDITS -		
Course Learning Objectives: This cou			
Identify the need for advanced J	•		
Construct client-server application	-		
Make use of JDBC to access dat	_	a Programs	
Adapt servlets to build server significant to build s			
Demonstrate the use of JavaBea	ns to develop comp	onent-based Java software	
Module 1			Contact
			Hours
Enumerations, Autoboxing and An			
fundamentals, the values() and value		•	_
enumerations Inherits Enum, examp		-	
Methods, Autoboxing/Unboxing occurs	•		
character values, Autoboxing/Unboxin	• •		•
Annotations, Annotation basics, specif		-	
time by use of reflection, Annotated			rker
Annotations, Single Member annotation	s, Built-In annotati	ons.	
Tourthools 1. Loggon 17			
Textbook 1: Lesson 12			
RBT: L1, L2, L3			
RBT: L1, L2, L3 Module 2			
RBT: L1, L2, L3 Module 2 The collections and Framework: Co			
RBT: L1, L2, L3 Module 2 The collections and Framework: Co The Collection Interfaces, The Collect	ion Classes, Acces	ssing a collection Via an Itera	ator,
RBT: L1, L2, L3 Module 2 The collections and Framework: Co The Collection Interfaces, The Collect Storing User Defined Classes in Collect	ion Classes, Accestions, The Randon	ssing a collection Via an Itera n Access Interface, Working V	ator, With
RBT: L1, L2, L3 Module 2 The collections and Framework: Co The Collection Interfaces, The Collect Storing User Defined Classes in Collect Maps, Comparators, The Collection A	ion Classes, Accestions, The Randon Algorithms, Why	ssing a collection Via an Itera n Access Interface, Working V	ator, With
RBT: L1, L2, L3 Module 2 The collections and Framework: Co The Collection Interfaces, The Collect Storing User Defined Classes in Collect	ion Classes, Accestions, The Randon Algorithms, Why	ssing a collection Via an Itera n Access Interface, Working V	ator, With

RBT: L1, L2, L3

Module 3

String Handling: The String Constructors, String Length, Special String Operations, String Literals, String Concatenation, String Concatenation with Other Data Types, String Conversion and toString() Character Extraction, charAt(), getChars(), getBytes() toCharArray(), String Comparison, equals() and equalsIgnoreCase(), regionMatches() startsWith() and endsWith(), equals() Versus == , compareTo() Searching Strings, Modifying a String, substring(), concat(), replace(), trim(), Data Conversion Using valueOf(), Changing the Case of Characters Within a String, Additional String Methods, StringBuffer, StringBuffer Constructors, length() and capacity(), ensureCapacity(), setLength(), charAt() and setCharAt(), getChars(),append(), insert(), reverse(), delete() and deleteCharAt(), replace(), substring(), Additional StringBuffer Methods, StringBuilder

Text Book 1: Ch 15 RBT: L1, L2, L3

Module 4

Background; The Life Cycle of a Servlet; Using Tomcat for Servlet Development; A simple	08
Servlet; The Servlet API; The Javax.servlet Package; Reading Servlet Parameter; The	
Javax.servlet.http package; Handling HTTP Requests and Responses; Using Cookies;	
Session Tracking. Java Server Pages (JSP): JSP, JSP Tags, Tomcat, Request String, User	
Sessions, Cookies, Session Objects	
Text Book 1: Ch 31 Text Book 2: Ch 11	
RBT: L1, L2, L3	
Module 5	
The Concept of JDBC; JDBC Driver Types; JDBC Packages; A Brief Overview of the	08
JDBC process; Database Connection; Associating the JDBC/ODBC Bridge with the	
Database; Statement Objects; ResultSet; Transaction Processing; Metadata, Data types;	
Database; Statement Objects; ResultSet; Transaction Processing; Metadata, Data types; Exceptions.	

Course Outcomes: The student will be able to:

- Interpret the need for advanced Java concepts like enumerations and collections in developing modular and efficient programs
- Build client-server applications and TCP/IP socket programs
- Illustrate database access and details for managing information using the JDBC API
- Describe how servlets fit into Java-based web application architecture
- Develop reusable software components using Java Beans

Question Paper Pattern:

- The question paper will have ten questions.
- Each full Question consisting of 20 marks
- There will be 2 full questions (with a maximum of four sub questions) from each module.
- Each full question will have sub questions covering all the topics under a module.
- The students will have to answer 5 full questions, selecting one full question from each module.

Textbooks:

- 1. Herbert Schildt: JAVA the Complete Reference, 7th/9th Edition, Tata McGraw Hill, 2007.
- 2. Jim Keogh: J2EE-TheCompleteReference, McGraw Hill, 2007.

- 1. Y. Daniel Liang: Introduction to JAVA Programming, 7thEdition, Pearson Education, 2007.
- 2. Stephanie Bodoff et al: The J2EE Tutorial, 2nd Edition, Pearson Education, 2004.
- 3. Uttam K Roy, Advanced JAVA programming, Oxford University press, 2015.

cademic year 2018 -2019) STER – VI	
STER – VI	
CIE Marks	40
SEE Marks	60
Exam Hours	03
DITS –3	•
) will enable students to:	
ons of system;	
various systems;	
rmation to improve the performa	ance.
	Contact
,,	imation to improve the performa

Module 1	Contact
	Hours
Introduction: When simulation is the appropriate tool and when it is not appropriate, Advantages and disadvantages of Simulation; Areas of application, Systems and system environment; Components of a system; Discrete and continuous systems, Model of a system; Types of Models, Discrete-Event System Simulation Simulation examples: Simulation of queuing systems. General Principles.	08
Textbook 1: Ch. 1, 2, 3.1.1, 3.1.3	
RBT: L1, L2, L3	
Module 2	
Statistical Models in Simulation : Review of terminology and concepts, Useful statistical	08
models,Discrete distributions. Continuous distributions,Poisson process, Empirical distributions.	08
Queuing Models: Characteristics of queuing systems, Queuing notation, Long-run measures of performance of queuing systems, Long-run measures of performance of queuing systems cont, Steady-state behavior of M/G/1 queue, Networks of queues, Textbook 1: Ch. 5,6.1 to 6.3, 6.4.1,6.6	
RBT: L1, L2, L3 Module 3	
Random-NumberGeneration: Properties of random numbers; Generation of pseudo-random	08
numbers, Techniques for generating random numbers, Tests for Random Numbers, Random-Variate Generation: , Inverse transform technique Acceptance-Rejection technique.	08
Textbook 1: Ch. 7,8.1, 8.2	
RBT: L1, L2, L3	
Module 4	
Input Modeling: Data Collection; Identifying the distribution with data, Parameter estimation, Goodness of Fit Tests, Fitting a non-stationary Poisson process, Selecting input models without data, Multivariate and Time-Series input models. Estimation of Absolute Performance: Types of simulations with respect to output analysis ,Stochastic nature of output data, Measures of performance and their estimation, Contd Textbook 1: Ch. 9, 11.1 to 11.3 RBT: L1, L2, L3	08
Module 5	
Measures of performance and their estimation, Output analysis for terminating simulations Continued, Output analysis for steady-state simulations. Verification, Calibration And Validation: Optimization: Model building, verification and validation, Verification of simulation models, Verification of simulation models, Calibration	08
and validation of models, Optimization via Simulation.	

Textbook 1: Ch. 11.4, 11.5, 10

RBT: L1, L2, L3

Course Outcomes: The student will be able to:

- Explain the system concept and apply functional modeling method to model the activities of a static system
- Describe the behavior of a dynamic system and create an analogous model for a dynamic system;
- Simulate the operation of a dynamic system and make improvement according to the simulation results.

Question Paper Pattern:

- The question paper will have ten questions.
- Each full Question consisting of 20 marks
- There will be 2 full questions (with a maximum of four sub questions) from each module.
- Each full question will have sub questions covering all the topics under a module.
- The students will have to answer 5 full questions, selecting one full question from each module.

Textbooks:

1. Jerry Banks, John S. Carson II, Barry L. Nelson, David M. Nicol: Discrete-Event System Simulation, 5 th Edition, Pearson Education, 2010.

- 1. Lawrence M. Leemis, Stephen K. Park: Discrete Event Simulation: A First Course, Pearson Education, 2006.
- 2. Averill M. Law: Simulation Modeling and Analysis, 4th Edition, Tata McGraw-Hill, 2007

MOBILE APPLICATION DEVELOPMENT (OPEN ELECTIVE) (Effective from the academic year 2018 -2019) SEMESTER - VI 40 **Course Code** 18CS651 **CIE Marks Number of Contact Hours/Week** 3:0:0 **SEE Marks** 60 **Total Number of Contact Hours** 40 **Exam Hours** 03 CREDITS -3 **Course Learning Objectives:** This course (18CS651) will enable students to: Learn to setup Android application development environment Illustrate user interfaces for interacting with apps and triggering actions Interpret tasks used in handling multiple activities

• Identify options to save persistent application data	
--	--

• Appraise the role of security and performance in Android applications

Module – 1	Teaching Hours
Get started, Build your first app, Activities, Testing, debugging and using support libraries	08
Textbook 1: Lesson 1,2,3	
RBT: L1, L2	
Module – 2	
User Interaction, Delightful user experience, Testing your UI	08
Textbook 1: Lesson 4,5,6	
RBT: L1, L2	
Module – 3	
Background Tasks, Triggering, scheduling and optimizing background tasks	08
Textbook 1: Lesson 7,8	
RBT: L1, L2	
Module – 4	
All about data, Preferences and Settings, Storing data using SQLite, Sharing data with content providers, Loading data using Loaders	08
Textbook 1: Lesson 9,10,11,12	
RBT: L1, L2	
Module – 5	
Permissions, Performance and Security, Firebase and AdMob, Publish//	08
Textbook 1: Lesson 13,14,15	
RBT: L1, L2	

Course outcomes: The students should be able to:

- Create, test and debug Android application by setting up Android development environment
- Implement adaptive, responsive user interfaces that work across a wide range of devices.
- Infer long running tasks and background work in Android applications
- Demonstrate methods in storing, sharing and retrieving data in Android applications
- Analyze performance of android applications and understand the role of permissions and security
- Describe the steps involved in publishing Android application to share with the world

Question Paper Pattern:

- The question paper will have ten questions.
- Each full Question consisting of 20 marks

- There will be 2 full questions (with a maximum of four sub questions) from each module.
- Each full question will have sub questions covering all the topics under a module.

The students will have to answer 5 full questions, selecting one full question from each module.

Textbooks:

 Google Developer Training, "Android Developer Fundamentals Course – Concept Reference", Google Developer Training Team, 2017. https://www.gitbook.com/book/google-developer-training/android-developer-fundamentals-course-concepts/details (Download pdf file from the above link)

- 1. Erik Hellman, "Android Programming Pushing the Limits", 1st Edition, Wiley India Pvt Ltd, 2014.
- 2. Dawn Griffiths and David Griffiths, "Head First Android Development", 1st Edition, O'Reilly SPD Publishers, 2015.
- 3. J F DiMarzio, "Beginning Android Programming with Android Studio", 4th Edition, Wiley India Pvt Ltd, 2016. ISBN-13: 978-8126565580
- 4. Anubhav Pradhan, Anil V Deshpande, "Composing Mobile Apps" using Android, Wiley 2014, ISBN: 978-81-265-4660-2

INTRODUCTION TO DATA SRUCTURES AND ALGORITHM (OPEN ELECTIVE)

(Effective from the academic year 2018 -2019)

SEMESTER - VI

Course Code	18CS652	CIE Marks	40
Number of Contact Hours/Week	3:0:0	SEE Marks	60
Total Number of Contact Hours	40	Exam Hours	03

CREDITS -3

Course Learning Objectives: This course (18CS652) will enable students to:

- Identify different data structures in C programming language
- Appraise the use of data structures in problem solving
- Implement data structures using C programming language.

Module 1	Contact
1710ttale 1	Hours
Introduction to C, constants, variables, data types, input output operations, operators and	08
	08
expressions, control statements, arrays, strings, built-in functions, user defined functions,	
structures, unions and pointers	
Text Book 1: Chapter 1 and 2	
RBT: L1, L2	
Module 2	
Algorithms, Asymptotic notations, Introduction to data structures, Types of data structures,	08
Arrays.	
Text Book 1: Chapter 3 and 4	
RBT: L1, L2	
Module 3	
Linked lists, Stacks	08
Text Book 1: Chapter 5 and 6	
RBT: L1, L2	
Module 4	
Queues, Trees	08
Text Book 1: Chapter 7 and 8	
RBT: L1, L2	
Module 5	
Graphs, Sorting (selection, insertion, bubble, quick) and searching (Linear, Binary, Hash)	08
Text Book 1: Chapter 7 and 8	
RBT: L1, L2	

Course Outcomes: The student will be able to:

- Identify different data structures in C programming language
- Appraise the use of data structures in problem solving
- Implement data structures using C programming language.

Question Paper Pattern:

- The question paper will have ten questions.
- Each full Question consisting of 20 marks
- There will be 2 full questions (with a maximum of four sub questions) from each module.
- Each full question will have sub questions covering all the topics under a module.
- The students will have to answer 5 full questions, selecting one full question from each module.

Textbooks:

1. Data structures using C, E Balagurusamy, McGraw Hill education (India) Pvt. Ltd, 2013.

- 1. Ellis Horowitz and Sartaj Sahni, Fundamentals of Data Structures in C, 2nd Ed, Universities Press, 2014.
- 2. Seymour Lipschutz, Data Structures Schaum's Outlines, Revised 1st Ed, McGraw Hill, 2014.

PROGRAMMING IN JAVA (OPEN ELECTIVE)

(Effective from the academic year 2018 -2019)

SEMESTER - VI

Course Code	18CS653	CIE Marks	40
Number of Contact Hours/Week	3:0:0	SEE Marks	60
Total Number of Contact Hours	40	Exam Hours	03

CREDITS -3

Course Learning Objectives: This course (18CS653) will enable students to:

- Learn fundamental features of object oriented language and JAVA
- Set up Java JDK environment to create, debug and run simple Java programs.
- Learn object oriented concepts using programming examples.
- Study the concepts of importing of packages and exception handling mechanism.
- Discuss the String Handling examples with Object Oriented concepts

Discuss the String Filmening entantples with Seject Strength	- I
Module – 1	Teaching
	Hours
An Overview of Java: Object-Oriented Programming, A First Simple Program, A Second	08
Short Program, Two Control Statements, Using Blocks of Code, Lexical Issues, The Java	
Class Libraries, Data Types, Variables, and Arrays: Java Is a Strongly Typed Language,	
The Primitive Types, Integers, Floating-Point Types, Characters, Booleans, A Closer Look	
at Literals, Variables, Type Conversion and Casting, Automatic Type Promotion in	
Expressions, Arrays, A Few Words About Strings	
Text book 1: Ch 2, Ch 3	
RBT: L1, L2	
Module – 2	
Operators: Arithmetic Operators, The Bitwise Operators, Relational Operators, Boolean	08
Logical Operators, The Assignment Operator, The ? Operator, Operator Precedence, Using	
Parentheses, Control Statements: Java's Selection Statements, Iteration Statements, Jump	
Statements.	
Text book 1: Ch 4, Ch 5	
RBT: L1, L2	
Module – 3	
Introducing Classes: Class Fundamentals, Declaring Objects, Assigning Object Reference	08
Variables, Introducing Methods, Constructors, The this Keyword, Garbage Collection, The	
finalize() Method, A Stack Class, A Closer Look at Methods and Classes: Overloading	
Methods, Using Objects as Parameters, A Closer Look at Argument Passing, Returning	
Objects, Recursion, Introducing Access Control, Understanding static, Introducing final,	
Arrays Revisited, Inheritance: Inheritance, Using super, Creating a Multilevel Hierarchy,	
When Constructors Are Called, Method Overriding, Dynamic Method Dispatch, Using	
Abstract Classes, Using final with Inheritance, The Object Class.	
Text book 1: Ch 6, Ch 7.1-7.9, Ch 8.	
RBT: L1, L2	
Module – 4	
Packages and Interfaces: Packages, Access Protection, Importing Packages, Interfaces,	08
Exception Handling: Exception-Handling Fundamentals, Exception Types, Uncaught	
Exceptions, Using try and catch, Multiple catch Clauses, Nested try Statements, throw,	

throws, finally, Java's Built-in Exceptions, Creating Your Own Exception Subclasses,

Chained Exceptions, Using Exceptions.

Text book 1: Ch 9, Ch 10

RBT: L1, L2

Module - 5

Enumerations, Type Wrappers, I/O, Applets, and Other Topics: I/O Basics, Reading Console Input, Writing Console Output, The PrintWriter Class, Reading and Writing Files, Applet Fundamentals, The transient and volatile Modifiers, Using instanceof, strictfp, Native Methods, Using assert, Static Import, Invoking Overloaded Constructors Through this(), String Handling: The String Constructors, String Length, Special String Operations, Character Extraction, String Comparison, Searching Strings, Modifying a String, Data Conversion Using valueOf(), Changing the Case of Characters Within a String, Additional String Methods, StringBuffer, StringBuilder.

90

Text book 1: Ch 12.1,12.2, Ch 13, Ch 15

RBT: L1, L2

Course outcomes: The students should be able to:

- Explain the object-oriented concepts and JAVA.
- Develop computer programs to solve real world problems in Java.

Develop simple GUI interfaces for a computer program to interact with users

Question Paper Pattern:

- The question paper will have ten questions.
- Each full Question consisting of 20 marks
- There will be 2 full questions (with a maximum of four sub questions) from each module.
- Each full question will have sub questions covering all the topics under a module.
- The students will have to answer 5 full questions, selecting one full question from each module.

Text Books:

1. Herbert Schildt, Java The Complete Reference, 7th Edition, Tata McGraw Hill, 2007. (Chapters 2, 3, 4, 5, 6, 7, 8, 9, 10, 12, 13, 15)

- 1. Cay S Horstmann, "Core Java Vol. 1 Fundamentals", Pearson Education, 10th Edition, 2016.
- 2. Raoul-Gabriel Urma, Mario Fusco, Alan Mycroft, "Java 8 in Action", Dreamtech Press/Manning Press, 1st Edition, 2014.

INTRODUC		ATING SYSTEM		
(Effective f	OPEN ELECT From the academic			
(Effective I	SEMESTER –			
Course Code	18CS654	CIE Marks	40	
Number of Contact Hours/Week	3:0:0	SEE Marks	60	
Total Number of Contact Hours	40	Exam Hours	03	
	CREDITS -	3	l .	
Course Learning Objectives: This cour	rse (18CS654) will	enable students to:		
Explain the fundamentals of ope	erating system			
Comprehend multithreaded pr		ess management memo	rv manage	ement an
storage management.	ogramming, proce	management, memo	ij manag	omom un
• Familier with various types of or	nerating systems			
Module – 1	perating systems		1	Teaching
				Hours
Introduction: What OS do, Comput	ter system organ	ization, architecture, st		Hours 08
•	•		tructure,	
Operations, Process, memory and storag	ge management, Pr	otection and security, Dis	tructure,	
Operations, Process, memory and storag systems, Special purpose systems, comp	ge management, Prouting environments	otection and security, Diss.	tructure, tributed	
Operations, Process, memory and storag systems, Special purpose systems, comp System Structure: OS Services, User O	ge management, Proputing environments OSI, System calls,	otection and security, Dis s. Types of system calls,	tructure, stributed System	
Operations, Process, memory and storag systems, Special purpose systems, comp System Structure: OS Services, User of programs, OS design and implementation	ge management, Proputing environments OSI, System calls,	otection and security, Dis s. Types of system calls,	tructure, stributed System	
Operations, Process, memory and storag systems, Special purpose systems, comp System Structure: OS Services, User Oprograms, OS design and implementation system boot	ge management, Proputing environments OSI, System calls,	otection and security, Dis s. Types of system calls,	tructure, stributed System	
Operations, Process, memory and storag systems, Special purpose systems, comp System Structure: OS Services, User Oprograms, OS design and implementation system boot Textbook1: Chapter 1, 2 RBT: L1, L2	ge management, Proputing environments OSI, System calls,	otection and security, Dis s. Types of system calls,	tructure, stributed System	
Operations, Process, memory and storag systems, Special purpose systems, comp System Structure: OS Services, User Oprograms, OS design and implementation system boot Textbook1: Chapter 1, 2 RBT: L1, L2	ge management, Proputing environments OSI, System calls,	otection and security, Dis s. Types of system calls,	tructure, stributed System	
Operations, Process, memory and storag systems, Special purpose systems, comp System Structure: OS Services, User Oprograms, OS design and implementation system boot Textbook1: Chapter 1, 2 RBT: L1, L2 Module – 2	ge management, Proputing environments OSI, System calls, on, OS structure, V	otection and security, Dissolar S. Types of system calls, Virtual machines, OS gen	System neration,	
Operations, Process, memory and storag systems, Special purpose systems, comp System Structure: OS Services, User Oprograms, OS design and implementation system boot Textbook1: Chapter 1, 2 RBT: L1, L2 Module – 2 Process Concept: Overview, Process sci IPC, Communication in client-server systems	ge management, Prouting environments OSI, System calls, on, OS structure, Venerations, Operations, Ope	otection and security, Diss. Types of system calls, //irtual machines, OS gen	System neration,	08
Operations, Process, memory and storag systems, Special purpose systems, comp System Structure: OS Services, User Oprograms, OS design and implementation system boot Textbook1: Chapter 1, 2 RBT: L1, L2 Module – 2 Process Concept: Overview, Process sc. IPC, Communication in client-server system Multithreaded Programming: Overview,	ge management, Prouting environments OSI, System calls, on, OS structure, Venerations, Operations, Ope	otection and security, Diss. Types of system calls, //irtual machines, OS gen	System neration,	08
Operations, Process, memory and storag systems, Special purpose systems, comp System Structure: OS Services, User Oprograms, OS design and implementation system boot Textbook1: Chapter 1, 2 RBT: L1, L2 Module – 2 Process Concept: Overview, Process sc IPC, Communication in client-server system Multithreaded Programming: Overview,	ge management, Prouting environments OSI, System calls, on, OS structure, Venerations, Operations, Ope	otection and security, Diss. Types of system calls, //irtual machines, OS gen	System neration,	08
Operations, Process, memory and storag systems, Special purpose systems, comp System Structure: OS Services, User Operations, OS design and implementation system boot Textbook1: Chapter 1, 2 RBT: L1, L2 Module – 2 Process Concept: Overview, Process sci IPC, Communication in client-server system Multithreaded Programming: Overview, Textbook1: Chapter 3,4 RBT: L1, L2	ge management, Prouting environments OSI, System calls, on, OS structure, Venerations, Operations, Ope	otection and security, Diss. Types of system calls, //irtual machines, OS gen	System neration,	08
Operations, Process, memory and storag systems, Special purpose systems, comp System Structure: OS Services, User Oprograms, OS design and implementation system boot Textbook1: Chapter 1, 2 RBT: L1, L2 Module – 2 Process Concept: Overview, Process sci IPC, Communication in client-server system Multithreaded Programming: Overview, Textbook1: Chapter 3,4 RBT: L1, L2	ge management, Prouting environments OSI, System calls, on, OS structure, Venerations, Operations, Ope	otection and security, Diss. Types of system calls, //irtual machines, OS gen	System neration,	08
Operations, Process, memory and storag systems, Special purpose systems, comp System Structure: OS Services, User Oprograms, OS design and implementation system boot Textbook1: Chapter 1, 2 RBT: L1, L2 Module – 2 Process Concept: Overview, Process sc IPC, Communication in client-server system Multithreaded Programming: Overview, Textbook1: Chapter 3,4 RBT: L1, L2 Module – 3 Process Scheduling: Basic concept, S	ge management, Prouting environments OSI, System calls, on, OS structure, Very management, Prouting environments OSI, System calls, on, OS structure, Very management, Prouting environments In the control of the contr	Types of system calls, Types of system calls, Virtual machines, OS gen ns on process, IPC, Exar Issues, OS Examples	System neration,	08
System Structure: OS Services, User Oprograms, OS design and implementation system boot Textbook1: Chapter 1, 2 RBT: L1, L2 Module – 2 Process Concept: Overview, Process sci. IPC, Communication in client-server system Multithreaded Programming: Overview, Textbook1: Chapter 3,4 RBT: L1, L2 Module – 3 Process Scheduling: Basic concept, Secheduling, thread scheduling, OS Examples.	be management, Producting environments OSI, System calls, on, OS structure, Value of the duling, Operation of the stems. Models, Libraries, ocheduling criteria oples, Algorithm Events of the stems.	ns on process, IPC, Exar Issues, OS Examples Algorithm, multiple preduction.	System neration,	08
Operations, Process, memory and storag systems, Special purpose systems, comp System Structure: OS Services, User Os programs, OS design and implementation system boot Textbook1: Chapter 1, 2 RBT: L1, L2 Module – 2 Process Concept: Overview, Process so IPC, Communication in client-server system Multithreaded Programming: Overview, Textbook1: Chapter 3,4 RBT: L1, L2 Module – 3 Process Scheduling: Basic concept, Secheduling, thread scheduling, OS Exam Synchronization: Background, the	be management, Producting environments OSI, System calls, on, OS structure, Volume of the duling, Operation of the duling, Operation of the duling criteria oples, Algorithm Evertical section	Types of system calls, Types of system calls, Tirtual machines, OS gen Issues, OS Examples Algorithm, multiple provaluation. problem, Petersons s	System neration, mples in rocessor solution,	08
Operations, Process, memory and storag systems, Special purpose systems, comp System Structure: OS Services, User Oprograms, OS design and implementation system boot Textbook1: Chapter 1, 2 RBT: L1, L2 Module – 2 Process Concept: Overview, Process sci IPC, Communication in client-server system Multithreaded Programming: Overview, Textbook1: Chapter 3,4 RBT: L1, L2 Module – 3 Process Scheduling: Basic concept, Secheduling, thread scheduling, OS Examples.	be management, Producting environments OSI, System calls, on, OS structure, Value on, OS structure, Va	Types of system calls, Types of system calls, Tirtual machines, OS gen Issues, OS Examples Algorithm, multiple provaluation. problem, Petersons s	System neration, mples in rocessor solution,	08

seneduling, thread seneduling, OB Examples, Angorithm Evaluation.
Synchronization: Background, the critical section problem,
Synchronization hardware, Semaphores, Classic problems of synchr
Synchronization examples, Atomic transactions
Textbook 1: Chapter 5. 6

RBT: L1, L2 Module – 4

Deadlocks: System model, Deadlock characterization, Method of handling deadlock,	08
Deadlock prevention, Avoidance, Detection, Recovery from deadlock	
Memory management strategies: Background, swapping, contiguous memory allocation,	
paging, structure of page table, segmentation,	
TD 41 14 CT 4 F 0	

08

Textbook1: Chapter 7, 8

RBT: L1, L2 Module – 5

Virtual Memory management: Background, Demand paging, Copy-on-write, Pa	ge
replacement, allocation of frames, Trashing, Memory mapped files, Allocating Kerr	ıel
memory, Operating system examples	

File system: File concept, Access methods, Directory structure, File system mounting, File sharing, protection

snaring, protection

Textbook1: Chapter 9, 10

RBT: L1, L2

Course outcomes: The students should be able to:

- Explain the fundamentals of operating system
- Comprehend process management, memory management and storage management.
- Familiar with various types of operating systems

Question Paper Pattern:

- The question paper will have ten questions.
- Each full Question consisting of 20 marks
- There will be 2 full questions (with a maximum of four sub questions) from each module.
- Each full question will have sub questions covering all the topics under a module.
- The students will have to answer 5 full questions, selecting one full question from each module.

Text Books:

1. A. Silberschatz, P B Galvin, G Gagne, Operating systems, 7th edition, John Wiley and sons,.

- 1. William Stalling, "Operating Systems: Internals and Design Principles", Pearson Education, 1st Edition, 2018.
- 2. Andrew S Tanenbaum, Herbert BOS, "Modern Operating Systems", Pearson Education, 4th Edition, 2016

SYSTEM SOFTWARE LABORATORY (Effective from the academic year 2018 -2019) SEMESTER – VI					
Course Code 18CSL66 CIE Marks 40					
Number of Contact Hours/Week 0:2:2 SEE Marks 60					
Total Number of Lab Contact Hours 36 Exam Hours 03					
Credits – 2					

Course Learning Objectives: This course (18CSL66) will enable students to:

- To make students familiar with Lexical Analysis and Syntax Analysis phases of Compiler Design and implement programs on these phases using LEX & YACC tools and/or C/C++/Java
- To enable students to learn different types of CPU scheduling algorithms used in operating system.
- To make students able to implement memory management page replacement and deadlock handling algorithms

Descriptions (if any):

Exercises to be prepared with minimum three files (Where ever necessary):

- 1. Header file.
- 2. Implementation file.
- 3. Application file where main function will be present.

The idea behind using three files is to differentiate between the developer and user sides. In the developer side, all the three files could be made visible. For the user side only header file and application files could be made visible, which means that the object code of the implementation file could be given to the user along with the interface given in the header file, hiding the source file, if required. Avoid I/O operations (printf/scanf) and use *data input file* where ever it is possible.

Programs List:

Installation procedure of the required software must be demonstrated, carried out in groups and documented in the journal.

1.		
a.	Write a LEX program to recognize valid <i>arithmetic expression</i> . Identifiers in the	
	expression could be only integers and operators could be + and *. Count the identifiers &	
	operators present and print them separately.	
b.	Write YACC program to evaluate <i>arithmetic expression</i> involving operators: +, -, *,	
	and /	
2.	Develop, Implement and Execute a program using YACC tool to recognize all strings	
	ending with b preceded by n a 's using the grammar a^n b (note: input n value)	
3.	Design, develop and implement YACC/C program to construct <i>Predictive / LL(1)</i>	
	Parsing Table for the grammar rules: $A \rightarrow aBa$, $B \rightarrow bB / \varepsilon$. Use this table to parse the	
	sentence: abba\$	
4.	Design, develop and implement YACC/C program to demonstrate Shift Reduce Parsing	
	technique for the grammar rules: $E \rightarrow E+T/T$, $T \rightarrow T*F/F$, $F \rightarrow (E)/id$ and	
	parse the sentence: $id + id * id$.	
5.	Design, develop and implement a C/Java program to generate the machine code using <i>Triples</i>	
	for the statement $A = -B * (C + D)$ whose intermediate code in three-address form:	
	T1 = -B	
	T2 = C + D	
	T3 = T1 + T2	
	A = T3	

6.	
a.	Write a LEX program to eliminate <i>comment lines</i> in a C program and copy the resulting
	program into a separate file.
b.	Write YACC program to recognize valid <i>identifier</i> , <i>operators and keywords</i> in the given text
	(C program) file.
7.	Design, develop and implement a C/C++/Java program to simulate the working of Shortest
	remaining time and Round Robin (RR) scheduling algorithms. Experiment with different
	quantum sizes for RR algorithm.
8.	Design, develop and implement a C/C++/Java program to implement Banker's algorithm.
	Assume suitable input required to demonstrate the results
9.	Design, develop and implement a C/C++/Java program to implement page replacement
	algorithms LRU and FIFO. Assume suitable input required to demonstrate the results.

Laboratory Outcomes: The student should be able to:

- Implement and demonstrate Lexer's and Parser's
- Evaluate different algorithms required for management, scheduling, allocation and communication used in operating system.

Conduct of Practical Examination:

- Experiment distribution
 - For laboratories having only one part: Students are allowed to pick one experiment from the lot with equal opportunity.
 - o For laboratories having PART A and PART B: Students are allowed to pick one experiment from PART A and one experiment from PART B, with equal opportunity.
- Change of experiment is allowed only once and marks allotted for procedure to be made zero of the changed part only.
- Marks Distribution (Courseed to change in accoradance with university regulations)
 - m) For laboratories having only one part Procedure + Execution + Viva-Voce: 15+70+15 = 100 Marks
 - n) For laboratories having PART A and PART B
 - i. Part A Procedure + Execution + Viva = 6 + 28 + 6 = 40 Marks
 - ii. Part B Procedure + Execution + Viva = 9 + 42 + 9 = 60 Marks

COMPUTER GRAPHICS LABORATORY WITH MINI PROJECT (Effective from the academic year 2018 -2019) SEMESTER – VI			
Course Code	18CSL67	CIE Marks	40
Number of Contact Hours/Week	0:2:2	SEE Marks	60
Total Number of Lab Contact Hours	36	Exam Hours	03
Credits = 2			

Course Learning Objectives: This course (18CSL67) will enable students to:

- Demonstrate simple algorithms using OpenGL Graphics Primitives and attributes.
- Implementation of line drawing and clipping algorithms using OpenGL functions
- Design and implementation of algorithms Geometric transformations on both 2D and 3D objects.

Descriptions (if any): --

Installation procedure of the required software must be demonstrated, carried out in groups and documented in the journal.

DADT A
PART A
Design, develop, and implement the following programs using OpenGL API
1. Implement Brenham's line drawing algorithm for all types of slope.
Refer:Text-1: Chapter 3.5
Refer:Text-2: Chapter 8
2. Create and rotate a triangle about the origin and a fixed point.
Refer:Text-1: Chapter 5-4
3. Draw a colour cube and spin it using OpenGL transformation matrices.
Refer:Text-2: Modelling a Coloured Cube
4. Draw a color cube and allow the user to move the camera suitably to experiment wi
perspective viewing.
Refer:Text-2: Topic: Positioning of Camera
5. Clip a lines using Cohen-Sutherland algorithm
Refer:Text-1: Chapter 6.7
Refer:Text-2: Chapter 8
6. To draw a simple shaded scene consisting of a tea pot on a table. Define suitably the
position and properties of the light source along with the properties of the surfaces of the
solid object used in the scene.
Refer:Text-2: Topic: Lighting and Shading
7. Design, develop and implement recursively subdivide a tetrahedron to form 3D sierpinski
gasket. The number of recursive steps is to be specified by the user.
Refer: Text-2: Topic: sierpinski gasket.
8. Develop a menu driven program to animate a flag using Bezier Curve algorithm
Refer: Text-1: Chapter 8-10
9. Develop a menu driven program to fill the polygon using scan line algorithm
PART B MINI PROJECT

Student should develop mini project on the topics mentioned below or similar applications using Open GL API. Consider all types of attributes like color, thickness, styles, font, background, speed etc., while doing mini project.

(During the practical exam: the students should demonstrate and answer Viva-Voce) **Sample Topics:**

Simulation of concepts of OS, Data structures, algorithms etc.

Laboratory Outcomes: The student should be able to:

Apply the concepts of computer graphics

- Implement computer graphics applications using OpenGL
- Animate real world problems using OpenGL

Conduct of Practical Examination:

- Experiment distribution
 - o For laboratories having only one part: Students are allowed to pick one experiment from the lot with equal opportunity.
 - o For laboratories having PART A and PART B: Students are allowed to pick one experiment from PART A and one experiment from PART B, with equal opportunity.
- Change of experiment is allowed only once and marks allotted for procedure to be made zero of the changed part only.
- Marks Distribution (Courseed to change in accoradance with university regulations)
 - o) For laboratories having only one part Procedure + Execution + Viva-Voce: 15+70+15 = 100 Marks
 - p) For laboratories having PART A and PART B
 - i. Part A Procedure + Execution + Viva = 6 + 28 + 6 = 40 Marks
 - ii. Part B Procedure + Execution + Viva = 9 + 42 + 9 = 60 Marks

MOBILE APPLICATION DEVELOPMENT (Effective from the academic year 2018 -2019)

SEMESTER - VI

Course Code	18CSMP68	IA Marks	40
Number of Contact Hours/Week	0:0:2	Exam Marks	60
Total Number of Contact Hours	3 Hours/Week	Exam Hours	03

CREDITS - 02

Laboratory Objectives: Thislaboratory (18CSMP68) will enable students to

- Learn and acquire the art of Android Programming.
- ConfigureAndroid studio to run the applications.
- Understand and implement Android's User interface functions.
- Create, modify and query on SQlite database.
- Inspect different methods of sharing data using services.

Descriptions (if any):

- 1. The installation procedure of the Android Studio/Java software must be demonstrated and carried out in groups.
- 2. Students should use the latest version of Android Studio/Java/ Kotlin to execute these programs. Diagrams given are for representational purposes only, students are expected to improvise on them.
- 3. Part B programs should be developed as an application and are to be demonstrated as a mini project in a group by adding extra features or the students can also develop their application and demonstrate it as a mini-project. (Projects/programs are not limited to the list given in Part B).

Programs List:

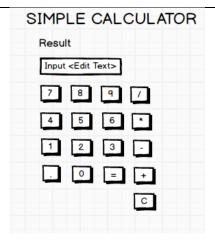
2

PART – A

1 Create an application to design a Visiting Card. The Visiting card should have a companylogoatthe top right corner. The company name should be displayed in Capital letters, aligned to the center. Information like the name of the employee, job title, phone number, address, email, fax and the website address isto be displayed. Insert a horizontal line between the job title and the phone number.

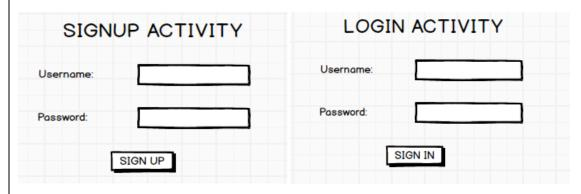


Develop an Android application using controls like Button, TextView, EditText for designing a calculator having basic functionality like Addition, Subtraction, Multiplication, and Division.



- 3 Create a SIGN Up activity with Username and Password. Validation of password should happen based on the following rules:
 - Password should contain uppercase and lowercase letters.
 - Password should contain letters and numbers.
 - Password should contain special characters.
 - Minimum length of the password (the default value is 8).

On successful **SIGN UP** proceed to the next Login activity. Here the user should **SIGN IN** using the Username and Password created during signup activity. If the Username and Password are matched then navigate to the next activity which displays a message saying "Successful Login" or else display a toast message saying "Login Failed". The user is given only two attempts and after that display a toast message saying "Failed Login Attempts" and disable the SIGN IN button. Use Bundle to transfer information from one activity to another.



Develop an application to set an image as wallpaper. On click of a button, the wallpaper image should start to change randomly every 30 seconds. CHANGING WALLPAPER APPLICATION CLICK HERE TO CHANGE WALLPAPER 5 Write a program to create an activity with two buttons START and STOP. On pressingoftheSTART button, the activity must start the counter by displaying the numbers from One and the counter must keep on counting until the STOP button is pressed. Display the counter value in a TextViewcontrol. COUNTER APPLICATION Counter Value START STOP 6 Create two files of XML and JSON type with values for City_Name, Latitude, Longitude, Temperature, and Humidity. Develop an application to create an activity with two buttons to parse the XML and JSON files which when clicked should display the data in their respective layouts side by side. PARSING XML AND JSON DATA JSON Data XML DATA PARSING XML AND JSON DATA City_Name: Mysore City_Name: Mysore 12.295 12.295 Latitude: Latitude: Parse XML Data 76.639 76.639 Longitude: Longitude: Temperature: 22 Temperature: 22 Parse JSON Data Humidity: Humidity: 90%

7	Develop a simple application withoneEditTextso that the user can write some text in it. Create a button called "Convert Text to Speech" that converts the user input text into voice.
	TEXT TO SPEECH APPLICATION
	Convert Text to Speech
8	Create an activity like a phone dialer with CALL and SAVE buttons. On pressing the CALL button, it must call the phone number and on pressing the SAVE button it must save the number to the phone contacts.
	CALL AND SAVE APPLICATION
	1234567890 DEL
	1 2 3
	4 5 6
	7 8 9
	* 0 #
	CALL SAVE
	PART - B
1	Write a program to enter Medicine Name, Date and Time of the Day as input from the user and store it in the SQLite database. Input for Time of the Day should be either Morning or Afternoon or Eveningor Night. Trigger an alarm based on the Date and Time of the Day and display the Medicine Name.
	MEDICINE DATABASE
	Medicine Name:
	Date:
	Time of the Day:
	Insert

Develop a content provider application with an activity called "Meeting Schedule" which takes Date, Time and Meeting Agenda as input from the user and store this information into the SQLite database. Create another application with an activity called "Meeting Info" having DatePicker control, which on the selection of a date should display the Meeting Agenda information for that particular date, else it should display a toast message saying "No Meeting on this Date". MEETING INFO Pick a date to get meeting info: MEETING SCHEDULE Date: Time: Meeting Agenda: CANCEL Add Meeting Agenda Search 3 Create an application to receive an incoming SMS which is notified to the user. On clicking this SMS notification, the message content and the number should be displayed on the screen. Use appropriate emulator control to send the SMS message to your application. SMS APPLICATION Display SMS Number Display SMS Message 4 Write a program to create an activity having a Text box, and also Save, Open and Create buttons. The user has to write some text in the Text box. On pressing the Create button the text should be saved as a text file in MkSDcard. On subsequent changes to the text, the Save button should be pressed to store the latest content to the same file. On pressing the Open button, it should display the contents from the previously stored files in the Text box. If the user tries to save the contents in the Textbox to a file without creating it, then a toast message has to be displayed saying "First

Create a File".

	FILE APPLICATION
	Create Open
	Save
5	Create an application to demonstrate a basic media playerthat allows the user to Forward, Backward, Play and Pause an audio. Also, make use of the indicator in the seek bar to move the audio forward or backward as required.
	MEDIA PLAYER APPLICATION
	Audio Name
6	Develop an application to demonstrate the use of Asynchronous tasks in android. The asynchronous task should implement the functionality of a simple moving banner. On pressing the Start Task button, the banner message should scrollfrom right to left. On pressing the Stop Task button, the banner message should stop.Let the banner message be "Demonstration of Asynchronous Task".
	ASYNCHRONOUS TASK
	Start Task
	End Task
7	Develop an application that makes use of the clipboard framework for copying and pasting of the text. The activity consists of two EditText controls and two Buttons to trigger the copy and paste functionality.

CLIPBOARD ACTIVITY
Copy Text Paste Text

8 Create an AIDL service that calculates Car Loan EMI. The formula to calculate EMI is

$$E = P * (r(1+r)^n)/((1+r)^n-1)$$

where

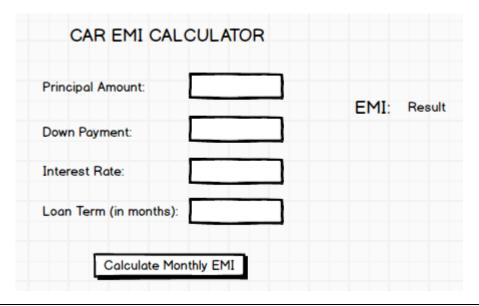
E =The EMI payable on the car loan amount

P = The Car loan Principal Amount

r =The interest rate value computed on a monthly basis

n =The loan tenure in the form of months

The down payment amount has to be deducted from the principal amount paid towards buying the Car. Develop an application that makes use of this AIDL service to calculate the EMI. This application should have four EditText to read the PrincipalAmount, Down Payment, Interest Rate, Loan Term (in months) and a button named as "Calculate Monthly EMI". On click of this button, the result should be shown in a TextView. Also, calculate the EMI by varying the Loan Term and Interest Rate values.



Laboratory Outcomes: After studying theselaboratory programs, students will be able to

- Create, test and debug Android application by setting up Android development environment.
- Implement adaptive, responsive user interfaces that work across a wide range of devices.
- Infer long running tasks and background work in Android applications.
- Demonstrate methods in storing, sharing and retrieving data in Android applications.

• Infer the role of permissions and security for Android applications.

Procedure to Conduct Practical Examination

- Experiment distribution
 - For laboratories having only one part: Students are allowed to pick oneexperiment from the lot with equal opportunity.
 - o For laboratories having PART A and PART B: Students are allowed to pick oneexperiment from PART A and one experiment from PART B, with equalopportunity.
- Change of experiment is allowed only once and marks allotted for procedure to be made zero of the changed part only.
- Marks Distribution (Courseed to change in accordance with university regulations)
 - For laboratories having only one part Procedure + Execution + Viva-Voce: 15+70+15= 100 Marks
 - For laboratories having PART A and PART B
 - i. Part A Procedure + Execution + Viva = 6 + 28 + 6 = 40 Marks
 - ii. Part B Procedure + Execution + Viva = 9 + 42 + 9 = 60 Marks

Text Books:

1. Google Developer Training, "Android Developer Fundamentals Course - Concept Reference", Google Developer Training Team, 2017.

https://www.gitbook.com/book/google-developer-training/android-developer-fundamentals-course-concepts/details

(Download pdf file from the above link)

- 1. Erik Hellman, "Android Programming Pushing the Limits", 1st Edition, Wiley India Pvt Ltd, 2014. ISBN-13: 978-8126547197
- 2. Dawn Griffiths and David Griffiths, "**Head First Android Development**", 1st Edition, O'Reilly SPD Publishers, 2015. ISBN-13: 978-9352131341
- 3. Bill Phillips, Chris Stewart and Kristin Marsicano, "Android Programming: The Big Nerd Ranch Guide", 3rd Edition, Big Nerd Ranch Guides, 2017. ISBN-13: 978-0134706054

ARTIFICIAL INTELLIGENCE AND MACHINE LEARNING (Effective from the academic year 2018 -2019) SEMESTER - VII **Course Code** 18CS71 **CIE Marks** 40 **Number of Contact Hours/Week** 4:0:0 **SEE Marks** 60 **Total Number of Contact Hours** 50 **Exam Hours** 03

CREDITS -4

Course Learning Objectives: This course (18CS71) will enable students to:

- Explain Artificial Intelligence and Machine Learning
- Illustrate AI and ML algorithm and their use in appropriate applications

Module 1	Contact Hours
What is artificial intelligence?, Problems, problem spaces and search, Heuristic search	10
techniques	
Texbook 1: Chapter 1, 2 and 3	
RBT: L1, L2	
Module 2	
Knowledge representation issues, Predicate logic, Representation knowledge using rules.	10
Concpet Learning: Concept learning task, Concpet learning as search, Find-S algorithm,	
Candidate Elimination Algorithm, Inductive bias of Candidate Elimination Algorithm.	
Texbook 1: Chapter 4, 5 and 6	
Texbook2: Chapter 2 (2.1-2.5, 2.7)	
RBT: L1, L2, L3	
Module 3	
Decision Tree Learning: Introduction, Decision tree representation, Appropriate problems,	10
ID3 algorith.	
Aritificil Nueral Network: Introduction, NN representation, Appropriate problems,	
Perceptrons, Backpropagation algorithm.	
Texbook2: Chapter 3 (3.1-3.4), Chapter 4 (4.1-4.5)	
RBT: L1, L2, L3	
Module 4	
Bayesian Learning: Introduction, Bayes theorem, Bayes theorem and concept learning, ML	10
and LS error hypothesis, ML for predicting, MDL principle, Bates optimal classifier, Gibbs	
algorithm, Navie Bayes classifier, BBN, EM Algorithm	
Texbook2: Chapter 6	
RBT: L1, L2, L3	
Module 5	
Instance-Base Learning: Introduction, k-Nearest Neighbour Learning, Locally weighted	10
regression, Radial basis function, Case-Based reasoning.	
Reinforcement Learning: Introduction, The learning task, Q-Learning.	
Texbook 1: Chapter 8 (8.1-8.5), Chapter 13 (13.1 – 13.3)	
RBT: L1, L2, L3	
Course Outcomes: The student will be able to:	

Course Outcomes: The student will be able to:

- Appaise the theory of Artificial intelligence and Machine Learning.
- Illustrate the working of AI and ML Algorithms.
- Demonstrate the applications of AI and ML.

Question Paper Pattern:

- The question paper will have ten questions.
- Each full Question consisting of 20 marks

- There will be 2 full questions (with a maximum of four sub questions) from each module.
- Each full question will have sub questions covering all the topics under a module.
- The students will have to answer 5 full questions, selecting one full question from each module.

Textbooks:

- 1. Tom M Mitchell, "Machine Lerning", 1st Edition, McGraw Hill Education, 2017.
- 2. Elaine Rich, Kevin K and S B Nair, "Artificial Inteligence", 3rd Edition, McGraw Hill Education, 2017.

- 1. Saroj Kaushik, Artificial Intelligence, Cengage learning
- 2. Stuart Rusell, Peter Norving , Artificial Intelligence: A Modern Approach, Pearson Education 2nd Edition
- 3. AurÈlienGÈron,"Hands-On Machine Learning with Scikit-Learn and Tensor Flow: Concepts, Tools, and Techniques to Build Intelligent Systems", 1st Edition, Shroff/O'Reilly Media, 2017.
- 4. Trevor Hastie, Robert Tibshirani, Jerome Friedman, h The Elements of Statistical Learning, 2nd edition, springer series in statistics.
- 5. Ethem Alpaydın, Introduction to machine learning, second edition, MIT press
- 6. Srinvivasa K G and Shreedhar, "Artificial Intelligence and Machine Learning", Cengage

BIG DATA AND ANALYTICS (Effective from the academic year 2018 -2019) SEMESTER – VII			
Course Code	18CS72	CIE Marks	40
Number of Contact Hours/Week	4:0:0	SEE Marks	60
Total Number of Contact Hours	50	Exam Hours	03
CDEDIEC 4			

CREDITS –4

Course Learning Objectives: This course (18CS72) will enable students to:

- Understand fundamentals of Big Data analytics
- Explore the Hadoop framework and Hadoop Distributed File system
- Illustrate the concepts of NoSQL using MongoDB and Cassandra for Big Data
- Employ MapReduce programming model to process the big data
- Understand various machine learning algorithms for Big Data Analytics, Web Mining and Social Network Analysis.

Network Analysis.	
Module 1	Contact Hours
Introduction to Big Data Analytics: Big Data, Scalability and Parallel Processing,	10
Designing Data Architecture, Data Sources, Quality, Pre-Processing and Storing, Data	
Storage and Analysis, Big Data Analytics Applications and Case Studies.	
Text book 1: Chapter 1: 1.2 -1.7	
RBT: L1, L2, L3	
Module 2	
Introduction to Hadoop (T1): Introduction, Hadoop and its Ecosystem, Hadoop Distributed	10
File System, MapReduce Framework and Programming Model, Hadoop Yarn, Hadoop	
Ecosystem Tools.	
Hadoop Distributed File System Basics (T2): HDFS Design Features, Components, HDFS	
User Commands.	
Essential Hadoop Tools (T2): Using Apache Pig, Hive, Sqoop, Flume, Oozie, HBase.	
Text book 1: Chapter 2:2.1-2.6	
Text Book 2: Chapter 3	
Text Book 2: Chapter 7 (except walk throughs)	
RBT: L1, L2, L3	
Module 3	
NoSQL Big Data Management, MongoDB and Cassandra: Introduction, NoSQL Data	10
Store, NoSQL Data Architecture Patterns, NoSQL to Manage Big Data, Shared-Nothing	
Architecture for Big Data Tasks, MongoDB, Databases, Cassandra Databases.	
Text book 1: Chapter 3: 3.1-3.7	
RBT: L1, L2, L3	
Module 4	
MapReduce, Hive and Pig: Introduction, MapReduce Map Tasks, Reduce Tasks and	10
MapReduce Execution, Composing MapReduce for Calculations and Algorithms, Hive,	
HiveQL, Pig.	
Text book 1: Chapter 4: 4.1-4.6	
RBT: L1, L2, L3	

Module 5	
Machine Learning Algorithms for Big Data Analytics: Introduction, Estimating the	10
relationships, Outliers, Variances, Probability Distributions, and Correlations,	
Regression analysis, Finding Similar Items, Similarity of Sets and Collaborative Filtering,	
Frequent Itemsets and Association Rule Mining.	
Text, Web Content, Link, and Social Network Analytics: Introduction, Text mining, Web	
Mining, Web Content and Web Usage Analytics, Page Rank, Structure of Web and analyzing	
a Web Graph, Social Network as Graphs and Social Network Analytics:	
Text book 1: Chapter 6: 6.1 to 6.5	
Text book 1: Chapter 9: 9.1 to 9.5	

Course Outcomes: The student will be able to:

- Understand fundamentals of Big Data analytics.
- Investigate Hadoop framework and Hadoop Distributed File system.
- Illustrate the concepts of NoSQL using MongoDB and Cassandra for Big Data.
- Demonstrate the MapReduce programming model to process the big data along with Hadoop tools.
- Use Machine Learning algorithms for real world big data.
- Analyze web contents and Social Networks to provide analytics with relevant visualization tools.

Question Paper Pattern:

- The question paper will have ten questions.
- Each full Question consisting of 20 marks
- There will be 2 full questions (with a maximum of four sub questions) from each module.
- Each full question will have sub questions covering all the topics under a module.
- The students will have to answer 5 full questions, selecting one full question from each module.

Textbooks:

- 1. Raj Kamal and Preeti Saxena, "**Big Data Analytics Introduction to Hadoop, Spark, and Machine-Learning",** McGraw Hill Education, 2018 ISBN: 9789353164966, 9353164966
- 2. Douglas Eadline, "Hadoop 2 Quick-Start Guide: Learn the Essentials of Big Data Computing in the Apache Hadoop 2 Ecosystem", 1st Edition, Pearson Education, 2016. ISBN-13: 978-9332570351

- 1. Tom White, **"Hadoop: The Definitive Guide"**, 4th Edition, O'Reilly Media, 2015.ISBN-13: 978-9352130672
- 2. Boris Lublinsky, Kevin T Smith, Alexey Yakubovich, "**Professional Hadoop Solutions**", 1stEdition, Wrox Press, 2014ISBN-13: 978-8126551071
- 3. Eric Sammer, "Hadoop Operations: A Guide for Developers and Administrators",1st Edition, O'Reilly Media, 2012.ISBN-13: 978-9350239261
- 4. Arshdeep Bahga, Vijay Madisetti, **''Big Data Analytics: A Hands-On Approach'',** 1st Edition, VPT Publications, 2018. ISBN-13: 978-0996025577

SOFTWARE ARCHITECTURE AND DESIGN PATTERNS (Effective from the academic year 2018 -2019) SEMESTER - VII **Course Code** 18CS731 **CIE Marks** 40 **Number of Contact Hours/Week** 3:0:0 **SEE Marks** 60 **Total Number of Contact Hours** 40 **Exam Hours** 03 CREDITS -3 **Course Learning Objectives:** This course (18CS731) will enable students to: Learn How to add functionality to designs while minimizing complexity. What code qualities are required to maintain to keep code flexible? To Understand the common design patterns. To explore the appropriate patterns for design problems Module 1 Contact

Module 1	Hours
Introduction : what is a design pattern? describing design patterns, the catalog of design	08
pattern, organizing the catalog, how design patterns solve design problems, how to select a	
design pattern, how to use a design pattern. A Notation for Describing Object-Oriented	
Systems	
Textbook 1: Chapter 1 and 2.7	
Analysis a System: overview of the analysis phase, stage 1: gathering the requirements	
functional requirements specification, defining conceptual classes and relationships, using the	
knowledge of the domain. Design and Implementation, discussions and further reading.	
Textbook 1: Chapter 6	
RBT: L1, L2, L3	
Module 2	
Design Pattern Catalog: Structural patterns, Adapter, bridge, composite, decorator, facade,	08
flyweight, proxy.	
Textbook 2: chapter 4	
RBT: L1, L2, L3	
Module 3	
BehavioralPatterns: Chain of Responsibility, Command, Interpreter, Iterator, Mediator,	08
Memento, Observer, State, Template Method	
Textbook 2: chapter 5	
RBT: L1, L2, L3	
Module 4	
Interactive systems and the MVC architecture: Introduction, The MVC architectural	08
pattern, analyzing a simple drawing program, designing the system, designing of the	
subsystems, getting into implementation, implementing undo operation, drawing	
incompleteitems, adding a new feature, pattern-based solutions.	
Textbook 1: Chapter 11	
RBT: L1, L2, L3	
Module 5	
Designing with Distributed Objects: Client server system, java remote method invocation,	08
implementing an object-oriented system on the web (discussions and further reading) a note	
on input and output, selection statements, loops arrays.	
Textbook 1: Chapter 12	
RBT: L1, L2, L3	
Course Outcomes. The student will be able to:	_

Course Outcomes: The student will be able to:

- Design and implement codes with higher performance and lower complexity
- Be aware of code qualities needed to keep code flexible

- Experience core design principles and be able to assess the quality of a design with respect to these principles.
- Capable of applying these principles in the design of object oriented systems.
- Demonstrate an understanding of a range of design patterns. Be capable of comprehending a design presented using this vocabulary.
- Be able to select and apply suitable patterns in specific contexts

Question Paper Pattern:

- The question paper will have ten questions.
- Each full Question consisting of 20 marks
- There will be 2 full questions (with a maximum of four sub questions) from each module.
- Each full question will have sub questions covering all the topics under a module.
- The students will have to answer 5 full questions, selecting one full question from each module.

Textbooks:

- 1. Brahma Dathan, Sarnath Rammath, Object-oriented analysis, design and implementation, Universities Press, 2013
- 2. Erich Gamma, Richard Helan, Ralph Johman, John Vlissides, Design Patterns, Pearson Publication, 2013.

- 1. Frank Bachmann, RegineMeunier, Hans Rohnert "Pattern Oriented Software Architecture" Volume 1, 1996.
- 2. William J Brown et al., "Anti-Patterns: Refactoring Software, Architectures and Projects in Crisis", John Wiley, 1998.

	ERFORMANCE (rom the academic SEMESTER –	year 2018 -2019)		
Course Code	18CS732	CIE Marks	40	
Number of Contact Hours/Week	3:0:0	SEE Marks	60	
Total Number of Contact Hours	40	Exam Hours	03	
	CREDITS -			
Course Learning Objectives: This cour				
 Introduce students the design, are science and engineering applicate. Illustrate on advanced compute performance-oriented computing. 	ons. er architectures,			
Module – 1				Contact Hours
Introduction to Parallel Computing Computing, Parallel Programming Microprocessor Architectures, Limitation Parallel Computing Platforms, Physical Costs in Parallel Machines, Routing Me Process-Processor Mapping and Mapping T1: Ch: 1.1, 1.2, 2.1 – 2.7 RBT: L1, L2	Platforms: Impose of Memory Systems of Packanization of Packanisms for Internal	plicit Parallelism: Tre stem Performance, Dicho rrallel Platforms, Commu	ends in tomy of nication	08
Module – 2				
Principles of Parallel Algorithm De Characteristics of Tasks and Interaction Methods for Containing Interaction Over Basic Communication Operations: On to-All Broadcast and Reduction, All-I Gather, All-to-All Personalized Commu Some Communication Operations T1: Ch 3, 4 RBT: L1, L2	ons, Mapping To heads, Parallel Alg e-to-All Broadcas Reduce and Prefi	echniques for Load Ba gorithm Models t and All-to-One Reducti x-Sum Operations, Scat	on, All-	08
Module – 3				
Analytical Modeling of Parallel Progra Performance Metrics for Parallel Syste Scalability of Parallel Systems. Minim Execution Time, Asymptotic Analysis of Section 5.7. Other Scalability Metrics, Programming Using the Message-Pas Programming, The Building Blocks: S Passing Interface, Topologies and Computation, Collective Communication	ems, The Effect of um Execution Tin Parallel Programs ssing Paradigm: end and Receive Embedding, Ove	of Granularity on Performe and Minimum Cost- Principles of Message- Operations, MPI: the Management of the Management of Message- Communication of Message-	Passing Message on with	08
Communicators T1: Ch 5, 6				

Thread API, Thread Basics: Creation and Termination, Synchronization Primitives in Pthreads, Controlling Thread and Synchronization Attributes, Thread Cancellation,

Composite Synchronization Constructs, Tips for Designing Asynchronous Programs, OpenMP: a Standard for Directive Based Parallel Programming

Dense Matrix Algorithms: Matrix-Vector Multiplication, Matrix-Matrix Multiplication, Solving a System of Linear Equations

Sorting: Issues in Sorting on Parallel Computers, Sorting Networks, Bubble Sort and its Variants, Quicksort, Bucket and Sample Sort.

T1: Ch 7, 8 9 RBT: L1, L2

Module – 5

Graph Algorithms: Definitions and Representation, Minimum Spanning Tree: Prim's Algorithm, Single-Source Shortest Paths: Dijkstra's Algorithm, All-Pairs Shortest Paths, Transitive Closure, Connected Components, Algorithms for Sparse Graphs,

08

Search Algorithms for Discrete Optimization Problems: Definitions and Examples, Sequential Search Algorithms, Search Overhead Factor, Parallel Depth-First Search, Parallel Best-First Search, Speedup, Anomalies in Parallel Search Algorithms

T1: Ch10, 11 RBT: L1, L2

Course outcomes: The students should be able to:

- Illustrate the key factors affecting performance of CSE applications
- Illusrate mapping of applications to high-performance computing systems
- Apply hardware/software co-design for achieving performance on real-world applications

Question paper pattern:

- The question paper will have ten questions.
- There will be 2 questions from each module.
- Each question will have questions covering all the topics under a module.
- The students will have to answer 5 full questions, selecting one full question from each module.

Text Books:

1. Introduction to Parallel Computing, AnanthGrama, Anshul Gupta, George Karypis, and Vipin Kumar, 2nd edition, Addison-Welsey, 2003.

- 1. Grama, A. Gupta, G. Karypis, V. Kumar, An Introduction to Parallel Computing, Design and Analysis of Algorithms: 2/e, Addison-Wesley, 2003.
- 2. G.E. Karniadakis, R.M. Kirby II, Parallel Scientific Computing in C++ and MPI: A Seamless Approach to Parallel Algorithms and their Implementation, Cambridge University Press, 2003.
- 3. Wilkinson and M. Allen, Parallel Programming: Techniques and Applications Using Networked Workstations and Parallel Computers, 2/E, Prentice Hall, 2005.
- 4. M.J. Quinn, Parallel Programming in C with MPI and OpenMP, McGraw-Hill, 2004.
- 5. G.S. Almasi and A. Gottlieb, Highly Parallel Computing, 2/E, Addison-Wesley, 1994.
- 6. David Culler Jaswinder Pal Singh,"Parallel Computer Architecture: A hardware/Software Approach", Morgan Kaufmann, 1999.
- 7. Kai Hwang, "Scalable Parallel Computing", McGraw Hill 1998.

	CD COMPUTER AI from the academic SEMESTER – V	year 2018 -2019)	
Course Code	18CS733	CIE Marks	40
Number of Contact Hours/Week	3:0:0	SEE Marks	60
Total Number of Contact Hours	40	Exam Hours	03
	CREDITS =3	1	

Course Learning Objectives: This course (18CS733) will enable students to:

- Describe computer architecture.
- Measure the performance of architectures in terms of right parameters.
- Summarize parallel architecture and the software used for them

Module 1	Contact
	Hours
Theory of Parallelism: Parallel Computer Models, The State of Computing, Multiprocessors	08
and Multicomputer, Multivector and SIMD Computers, PRAM and VLSI Models, Program	
and Network Properties, Conditions of Parallelism, Program Partitioning and Scheduling,	
Program Flow Mechanisms, System Interconnect Architectures, Principles of Scalable	
Performance, Performance Metrics and Measures, Parallel Processing Applications, Speedup	
Performance Laws. For all Algorithm or mechanism any one example is sufficient.	
Chapter 1 (1.1to 1.4), Chapter 2(2.1 to 2.4) Chapter 3 (3.1 to 3.3)	
RBT: L1, L2	
Module 2	
Hardware Technologies 1: Processors and Memory Hierarchy, Advanced	08
Processor Technology, Superscalar and Vector Processors, Memory Hierarchy Technology,	
Virtual Memory Technology. For all Algorithms or mechanisms any one example is	
sufficient.	
Chapter 4 (4.1 to 4.4)	
RBT: L1, L2, L3	
Module 3	
Hardware Technologies 2: Bus Systems, Cache Memory Organizations, Shared	08
Memory Organizations, Sequential and Weak Consistency Models, Pipelining and	
Superscalar Techniques, Linear Pipeline Processors, Nonlinear Pipeline Processors. For all	
Algorithms or mechanisms any one example is sufficient.	
Chapter 5 (5.1 to 5.4) Chapter 6 (6.1 to 6.2)	
RBT: L1, L2, L3	
Module 4	
Parallel and Scalable Architectures: Multiprocessors and Multicomputers, Multiprocessor	08
System Interconnects, Cache Coherence and Synchronization Mechanisms, Message-	
Passing Mechanisms, Multivector and SIMD Computers, Vector Processing Principles,	
Multivector Multiprocessors, Compound Vector Processing, Scalable, Multithreaded, and	
Dataflow Architectures, Latency-Hiding Techniques, Principles of Multithreading, Fine-	
Grain Multicomputers. For all Algorithms or mechanisms any one example is sufficient.	
Chapter 7 (7.1,7.2 and 7.4) Chapter 8(8.1 to 8.3) Chapter 9(9.1 to 9.3)	
RBT: L1, L2, L3	
Module 5	
Software for parallel programming: Parallel Models, Languages, and Compilers ,Parallel	08
Programming Models, Parallel Languages and Compilers, Dependence Analysis of Data	
Arrays. Instruction and System Level Parallelism, Instruction Level Parallelism, Computer	
Architecture, Contents, Basic Design Issues, Problem Definition, Model of a Typical	

Processor, Compiler-detected Instruction Level Parallelism ,Operand Forwarding ,Reorder Buffer, Register Renaming ,Tomasulo's Algorithm. For all Algorithms or mechanisms any one example is sufficient.

Chapter 10(10.1 to 10.3) Chapter 12(12.1 to 12.9)

RBT: L1, L2, L3

Course Outcomes: The student will be able to:

- Explain the concepts of parallel computing and hardware technologies
- Compare and contrast the parallel architectures
- Illustrate parallel programming concepts

Question Paper Pattern:

- The question paper will have ten questions.
- Each full Question consisting of 20 marks
- There will be 2 full questions (with a maximum of four sub questions) from each module.
- Each full question will have sub questions covering all the topics under a module.
- The students will have to answer 5 full questions, selecting one full question from each module.

Textbooks:

1. Kai Hwang and Naresh Jotwani, Advanced Computer Architecture (SIE): Parallelism, Scalability, Programmability, McGraw Hill Education 3/e. 2015

Reference Books:

1. John L. Hennessy and David A. Patterson, Computer Architecture: A quantitative approach, 5th edition, Morgan Kaufmann Elseveir, 2013

	SER INTERFACE In the academic SEMESTER – N	year 2018 -2019)	
Course Code	18CS734	CIE Marks	40
Number of Contact Hours/Week	3:0:0	SEE Marks	60
Total Number of Contact Hours	40	Exam Hours	03
	CDEDITS 2	1	

CREDITS –3

Course Learning Objectives: This course (18CS734) will enable students to:

- To study the concept of menus, windows, interfaces
- To study about business functions
- To study the characteristics and components of windows andthe various controls for the windows.
- To study about various problems in windows design with color, text, graphics a
- nd To study the testing methods

Module 1	Contact Hours
The User Interface-Introduction, Overview, The importance of user interface – Defining the	08
user interface, The importance of Good design, Characteristics of graphical and web user	
interfaces, Principles of user interface design	
Textbook 1: Ch. 1,2	
RBT: L1, L2	
Module 2	
The User Interface Design process- Obstacles, Usability, Human characteristics in Design,	08
Human Interaction speeds, Business functions-Business definition and requirement analysis,	
Basic business functions, Design standards.	
Textbook 1: Part-2	
RBT: L1, L2	
Module 3	
System menus and navigation schemes- Structures of menus, Functions of menus, Contents	08
of menus, Formatting of menus, Phrasing the menu, Selecting menu choices, Navigating	
menus, Kinds of graphical menus.	
Textbook 1: Part-2	
RBT: L1, L2	
Module 4	
Windows - Characteristics, Components of window, Window presentation styles, Types of	08
window, Window management, Organizing window functions, Window operations, Web	
systems, Characteristics of device based controls.	
Textbook 1: Part-2	
RBT: L1, L2	
Module 5	
Screen based controls- Operable control, Text control, Selection control, Custom control,	08
Presentation control, Windows Tests-prototypes, kinds of tests.	
Textbook 1: Part-2	
RBT: L1, L2	

Course Outcomes: The student will be able to :

 Design the User Interface, design, menu creation, windows creation and connection between menus and windows

Question Paper Pattern:

- The question paper will have ten questions.
- Each full Question consisting of 20 marks

- There will be 2 full questions (with a maximum of four sub questions) from each module.
- Each full question will have sub questions covering all the topics under a module.
- The students will have to answer 5 full questions, selecting one full question from each module.

Textbooks:

1. Wilbert O. Galitz, "The Essential Guide to User Interface Design", John Wiley & Sons, Second Edition 2002.

- 1. Ben Sheiderman, "Design the User Interface", Pearson Education, 1998.
- 2. Alan Cooper, "The Essential of User Interface Design", Wiley- Dream Tech Ltd.,2002

	TAL IMAGE PR			
(Effective f		e year 2018 -2019)		
	SEMESTER -		1.0	
Course Code	18CS741	CIE Marks	40	
Number of Contact Hours/Week	3:0:0	SEE Marks	60	
Total Number of Contact Hours	40	Exam Hours	03	
	CREDITS -			
Course Learning Objectives: This cour				
 Define the fundamental concepts 				
 Evaluate techniques followed in 	image enhanceme	nts		
 Illustrate image segmentation an 	nd compression alg	orithms		
Module 1			Co	ntac
			Ho	ours
Introduction Fundamental Steps in D	igital Image Proc	essing, Components of an I	mage 08	
Processing System, Sampling and (Quantization, Rep	presenting Digital Images	(Data	
structure), Some Basic Relationships Be	-			
in image, Examples of fields that uses di		• •		
Textbook 1: Ch.1.3 to 1.5, Ch. 2.4,2.5	6	8		
RBT: L1, L2				
Module 2				
Image Enhancement In The Spatial	Domain: Some B	acia Gray Laval Transforma	tions, 08	
Histogram Processing, Enhancement U				
Filtering, Smoothing Spatial Filters,	•			
Enhancement Methods.	Sharpening Spa	atiai Filters, Combining S	patiai	
Textbook 1: Ch.3				
RBT: L1, L2, L3				
Module 3	D • T • 1	E . E . D.	4 00	
Image Enhancement In Frequency 1				
Fourier Transform (DFT), properties o	of DFI, Discrete	Cosine Transform (DC1), I	mage	
filtering in frequency domain.				
Textbook 1: Ch.4.1,4.2				
RBT: L1, L2, L3				
Module 4				
Image Segmentation: Introduction, I			_	
detection, Edge linking, Region based	-		-	
technique, local processing, regional	processing, Houg	h transform, Segmentation	using	
Threshold.				
Textbook 1: Ch.10.1 to 10.3				
RBT: L1, L2, L3				
Module 5	oding Redundancy	, Inter-pixel redundancy i	mage 08	
Module 5 Image Compression: Introduction, co				
Module 5 Image Compression: Introduction, co compression model, Lossy and Lossless	s compression, Hu	ffman Coding, Arithmetic Co	ding,	
Module 5 Image Compression: Introduction, cocompression model, Lossy and Lossless LZW coding, Transform Coding, Sub-i	s compression, Hu	ffman Coding, Arithmetic Co	ding,	
Module 5 Image Compression: Introduction, cocompression model, Lossy and Lossless LZW coding, Transform Coding, Sub-iusing FFT, Run length coding.	s compression, Hu	ffman Coding, Arithmetic Co	ding,	
Module 5 Image Compression: Introduction, co compression model, Lossy and Lossless LZW coding, Transform Coding, Sub-iusing FFT, Run length coding. Textbook 1: Ch. 8.1 to 8.5	s compression, Hu	ffman Coding, Arithmetic Co	ding,	
RBT: L1, L2, L3 Module 5 Image Compression: Introduction, cocompression model, Lossy and Lossless LZW coding, Transform Coding, Subiusing FFT, Run length coding. Textbook 1: Ch. 8.1 to 8.5 RBT: L1, L2, L3 Course Outcomes: The student will be a second or compression of the student will be a second or compression.	s compression, Hu mage size selection	ffman Coding, Arithmetic Co	ding,	
Module 5 Image Compression: Introduction, cocompression model, Lossy and Lossless LZW coding, Transform Coding, Subiusing FFT, Run length coding. Textbook 1: Ch. 8.1 to 8.5 RBT: L1, L2, L3 Course Outcomes: The student will be	s compression, Hu mage size selection	ffman Coding, Arithmetic Co	ding,	
Module 5 Image Compression: Introduction, co compression model, Lossy and Lossless LZW coding, Transform Coding, Sub-iusing FFT, Run length coding. Textbook 1: Ch. 8.1 to 8.5 RBT: L1, L2, L3	able to:	ffman Coding, Arithmetic Co	ding,	

• Contrast enhancement, segmentation and compression techniques

Question Paper Pattern:

- The question paper will have ten questions.
- Each full Question consisting of 20 marks
- There will be 2 full questions (with a maximum of four sub questions) from each module.
- Each full question will have sub questions covering all the topics under a module.
- The students will have to answer 5 full questions, selecting one full question from each module.

Textbooks:

1. Rafael C G., Woods R E. and Eddins S L, Digital Image Processing, Prentice Hall, 2nd edition, 2008.

- 1. Milan Sonka,"Image Processing, analysis and Machine Vision", Thomson Press India Ltd, Fourth Edition.
- 2. Fundamentals of Digital Image Processing- Anil K. Jain, 2nd Edition, Prentice Hall of India.
- 3. S. Sridhar, Digital Image Processing, Oxford University Press, 2nd Ed, 2016.
- 4. Digital Image Processing (with Matlab and Labview), Vipul singh, elsiver. Filip learning

*	ETWORK MANAG from the academic		
,	SEMESTER -	•	
Course Code	18CS742	CIE Marks	40
Number of Contact Hours/Week	3:0:0	SEE Marks	60
Total Number of Contact Hours	40	Exam Hours	03
	CREDITS -3	3	
Course Learning Objectives: This cou	urse (18CS742) will	enable students to:	
= = =			

• Illustrate the need for interoperable network management.

Module 4

- Explain the concepts and architecture behind standards based network management.
- Differentiate the concepts and terminology associated with SNMP and TMN
- Describe network management as a typical distributed application

Module 1	Contact
	Hours
Introduction: Analogy of Telephone Network Management, Data and Telecommunication	08
Network Distributed computing Environments, TCP/IP-Based Networks: The Internet and	
Intranets, Communications Protocols and Standards- Communication Architectures, Protocol	
Layers and Services; Case Histories of Networking and Management – The Importance of	
topology, Filtering Does Not Reduce Load on Node, Some Common Network Problems;	
Challenges of Information Technology Managers, Network Management: Goals,	
Organization, and Functions- Goal of Network Management, Network Provisioning, Network	
Operations and the NOC, Network Installation and Maintenance; Network and System	
Management, Network Management System platform, Current Status and Future of Network	
Management.	
Textbook 1: Ch.1	
RBT: L1, L2	
Module 2	
Basic Foundations: Standards, Models, and Language: Network Management Standards,	08
Network Management Model, Organization Model, Information Model – Management	
Information Trees, Managed Object Perspectives, Communication Model; ASN.1-	
Terminology, Symbols, and Conventions, Objects and Data Types, Object Names, An	
Example of ASN.1 from ISO 8824; Encoding Structure; Macros, Functional Model.	
Textbook 1: Ch.3	
RBT: L1, L2	
Module 3	
SNMPv1 Network Management: Managed Network: The History of SNMP Management,	08
Internet Organizations and standards, Internet Documents, The SNMP Model, The	
Organization Model, System Overview. The Information Model - Introduction, The	
Structure of Management Information, Managed Objects, Management Information Base.	
The SNMP Communication Model – The SNMP Architecture, Administrative Model, SNMP	
Specifications, SNMP Operations, SNMP MIB Group, Functional Model SNMP	
Management – RMON: Remote Monitoring, RMON SMI and MIB, RMONI1- RMON1	
Textual Conventions, RMON1 Groups and Functions, Relationship Between Control and	
Data Tables, RMON1 Common and Ethernet Groups, RMON Token Ring Extension Groups,	
RMON2 – The RMON2 Management Information Base, RMON2 Conformance	
Specifications.	
Textbook 1: Ch. 4,5, Ch.8	
RBT: L1, L2	

Broadband Access Networks, Broadband Access Technology; HFCT Technology: The Broadband LAN, The Cable Modem, The Cable Modem Termination System, The HFC Plant, The RF Spectrum for Cable Modem; Data Over Cable, Reference Architecture; HFC Management – Cable Modem and CMTS Management, HFC Link Management, RF Spectrum Management, DSL Technology; Asymmetric Digital Subscriber Line Technology – Role of the ADSL Access Network in an Overall Network, ADSL Architecture, ADSL Channeling Schemes, ADSL Encoding Schemes; ADSL Management – ADSL Network Management Elements, ADSL Configuration Management, ADSL Fault Management, ADSL Performance Management, SNMP-Based ADSL Line MIB, MIB Integration with Interfaces Groups in MIB-2, ADSL Configuration Profiles

Textbook 1: Ch. 13 RBT: L1, L2

Module 5

Network Management Applications: Configuration Management- Network Provisioning, Inventory Management, Network Topology, Fault Management- Fault Detection, Fault Location and Isolation 24 Techniques, Performance Management – Performance Metrics, Data Monitoring, Problem Isolation, Performance Statistics; Event Correlation Techniques – Rule-Based Reasoning, Model-Based Reasoning, CaseBased Reasoning, Codebook correlation Model, State Transition Graph Model, Finite State Machine Model, Security Management – Policies and Procedures, Security Breaches and the Resources Needed to Prevent Them, Firewalls, Cryptography, Authentication and Authorization, Client/Server Authentication Systems, Messages Transfer Security, Protection of Networks from Virus Attacks, Accounting Management, Report Management, Policy-Based Management, Service Level Management.

Textbook 1: Ch.11 RBT: L1, L2

Course Outcomes: The student will be able to:

- Analyze the issues and challenges pertaining to management of emerging network technologies such as wired/wireless networks and high-speed internets.
- Apply network management standards to manage practical networks
- Formulate possible approaches for managing OSI network model.
- Use on SNMP for managing the network
- Use RMON for monitoring the behavior of the network
- Identify the various components of network and formulate the scheme for the managing them

Question Paper Pattern:

- The question paper will have ten questions.
- Each full Question consisting of 20 marks
- There will be 2 full questions (with a maximum of four sub questions) from each module.
- Each full question will have sub questions covering all the topics under a module.
- The students will have to answer 5 full questions, selecting one full question from each module.

Textbooks:

1. Mani Subramanian: Network Management- Principles and Practice, 2nd Pearson Education, 2010.

Reference Books:

1. J. Richard Burke: Network management Concepts and Practices: a Hands-On Approach, PHI, 2008.

)8

	RAL LANGUAGE I from the academic	year 2018 -2019)	
	SEMESTER –	VII	
Course Code	18CS743	CIE Marks	40
Number of Contact Hours/Week	3:0:0	SEE Marks	60
Total Number of Contact Hours	40	Exam Hours	03
	CREDITS -	3	
Course Learning Objectives: This cou	urse (18CS743) will	enable students to:	
Module – 1	i		Contact
			Hours
Overview and language modeling: Cand Grammar-Processing Indian Lar Language Modeling: Various Gramm Model. Textbook 1: Ch. 1,2 RBT: L1, L2, L3	nguages- NLP App	olications-Information R	Retrieval.
Module – 2			
Word level and syntactic analysis: State Automata-Morphological Parsing Word classes-Part-of Speech Taggi Constituency- Parsing-Probabilistic Par Textbook 1: Ch. 3,4 RBT: L1, L2, L3	S-Spelling Error Det ng. Syntactic Ana	ection and correction-W	ords and
Module – 3			
Extracting Relations from Text: From Introduction, Subsequence Kernels for Relation Extraction and Experimental E Mining Diagnostic Text Reports Introduction, Domain Knowledge and Role Labeling, Learning to Annotate Ca A Case Study in Natural Language GlobalSecurity.org Experience. Textbook 2: Ch. 3,4,5 RBT: L1, L2, L3 Module – 4	Relation Extraction Evaluation. by Learning to Knowledge Roles, ases with Knowledge	Annotate Knowledge Frame Semantics and See Roles and Evaluations.	Roles: Semantic
	A D/D 337 134 / 1	• T 4 C 4 4	1 . 00
Evaluating Self-Explanations in iSTA and Topic Models: Introduction, iSTA Feedback Systems, Textual Signatures: Identifying Tomes the Cohesion of Text Approaches to Analyzing Texts, La Experiments. Automatic Document Separation: A Finite-State Sequence Modeling: Document Separation as a Sequence McEvolving Explanatory Novel Pattern	ext-Types Using Structures: Introduction of I Introduction, Relaapping Problem, Res	Latent Semantic Analuction, Cohesion, Cohesion, Reductions, Reduct	alation of allysis to an Alleria, sults of and paration,

Module – 5

INFORMATION RETRIEVAL AND LEXICAL RESOURCES: Information Retrieval:

Design features of Information Retrieval Systems-Classical, Non classical, Alternative Models of Information Retrieval – valuation Lexical Resources: World Net-Frame Net-Stemmers-POS Tagger- Research Corpora.

Textbook 1: Ch. 9,12 RBT: L1, L2, L3

Course outcomes: The students should be able to:

- Analyze the natural language text.
- Define the importance of natural language.
- Understand the concepts Text mining.
- Illustrate information retrieval techniques.

Question paper pattern:

- The question paper will have ten questions.
- There will be 2 questions from each module.
- Each question will have questions covering all the topics under a module.
- The students will have to answer 5 full questions, selecting one full question from each module.

Text Books:

- 1. Tanveer Siddiqui, U.S. Tiwary, "Natural Language Processing and Information Retrieval", Oxford University Press, 2008.
- 2. Anne Kao and Stephen R. Poteet (Eds), "Natural LanguageProcessing and Text Mining", Springer-Verlag London Limited 2007.

Reference Books:

- 1. Daniel Jurafsky and James H Martin, "Speech and Language Processing: Anintroduction to Natural Language Processing, Computational Linguistics and SpeechRecognition", 2nd Edition, Prentice Hall. 2008.
- 2. James Allen, "Natural Language Understanding", 2nd edition, Benjamin/Cummingspublishing company, 1995.
- 3. Gerald J. Kowalski and Mark.T. Maybury, "Information Storage and Retrieval systems", Kluwer academic Publishers, 2000.

08

	from the academic SEMESTER – Y	-		
Course Code	18CS744	CIE Marks	40	
Number of Contact Hours/Week	3:0:0	SEE Marks	60	
Total Number of Contact Hours	40	Exam Hours	03	
	CREDITS -3			
Course Learning Objectives: This con	urse (18CS744) will	enable students to:		
Define cryptography and its pri	nciples			
Explain Cryptography algorithm	ns			
Illustrate Public and Private key	y cryptography			
• Explain Key management, distr	ribution and ceritification	ation		
• Explain authentication protocol	S			
• Tell about IPSec				
Module – 1				Contact
				Hours
Classical Encryption Techniques Syn			nalysis	
Classical Encryption Techniques Syr and Brute-Force Attack, Substitution	Γechniques, Caesar	Cipher, Monoalphabetic (nalysis Cipher,	Hours
Classical Encryption Techniques Synand Brute-Force Attack, Substitution Telayfair Cipher, Hill Cipher, Polyalpha	Fechniques, Caesar betic Cipher, One Ti	Cipher, Monoalphabetic (me Pad. Block Ciphers a	nalysis Cipher, and the	Hours
Classical Encryption Techniques Synand Brute-Force Attack, Substitution Playfair Cipher, Hill Cipher, Polyalpha data encryption standard: Traditional	Fechniques, Caesar betic Cipher, One Ti l block Cipher structure	Cipher, Monoalphabetic Come Pad. Block Ciphers a Seture, stream Ciphers and	nalysis Cipher, and the	Hours
Classical Encryption Techniques Synand Brute-Force Attack, Substitution Telayfair Cipher, Hill Cipher, Polyalpha	Techniques, Caesar betic Cipher, One Tial block Cipher structure, the fei	Cipher, Monoalphabetic Come Pad. Block Ciphers a cture, stream Ciphers and stel Cipher, The data enco	nalysis Cipher, and the d block ryption	Hours
Classical Encryption Techniques Syrand Brute-Force Attack, Substitution The Playfair Cipher, Hill Cipher, Polyalpha data encryption standard: Traditional Ciphers, Motivation for the feistel Ciphers	Techniques, Caesar betic Cipher, One Tial block Cipher structure, the feintion, A DES exampate Keys, the nature	Cipher, Monoalphabetic Come Pad. Block Ciphers a eture, stream Ciphers and stel Cipher, The data encuble, results, the avalanche of the DES algorithm,	nalysis Cipher, and the I block ryption effect, timing	Hours
Classical Encryption Techniques Syrand Brute-Force Attack, Substitution Playfair Cipher, Hill Cipher, Polyalpha data encryption standard: Traditiona Ciphers, Motivation for the feistel Cip standard, DES encryption, DES decryption the strength of DES, the use of 56-Eattacks, Block cipher design principles.	Techniques, Caesar betic Cipher, One Tial block Cipher structure, the feintion, A DES exampate Keys, the nature	Cipher, Monoalphabetic Come Pad. Block Ciphers a eture, stream Ciphers and stel Cipher, The data encuble, results, the avalanche of the DES algorithm,	nalysis Cipher, and the I block ryption effect, timing	Hours
Classical Encryption Techniques Synand Brute-Force Attack, Substitution Telayfair Cipher, Hill Cipher, Polyalpha data encryption standard: Traditional Ciphers, Motivation for the feistel Ciphers and DES encryption, DES decryption the strength of DES, the use of 56-Fattacks, Block cipher design principle schedule algorithm	Techniques, Caesar betic Cipher, One Tial block Cipher structure, the feintion, A DES exampate Keys, the nature	Cipher, Monoalphabetic Come Pad. Block Ciphers a eture, stream Ciphers and stel Cipher, The data encuble, results, the avalanche of the DES algorithm,	nalysis Cipher, and the I block ryption effect, timing	Hours
Classical Encryption Techniques Synand Brute-Force Attack, Substitution Telayfair Cipher, Hill Cipher, Polyalpha data encryption standard: Traditional Ciphers, Motivation for the feistel Ciphers for the feistel	Techniques, Caesar betic Cipher, One Tial block Cipher structure, the feintion, A DES exampate Keys, the nature	Cipher, Monoalphabetic Come Pad. Block Ciphers a eture, stream Ciphers and stel Cipher, The data encuble, results, the avalanche of the DES algorithm,	nalysis Cipher, and the I block ryption effect, timing	Hours
Classical Encryption Techniques Syrand Brute-Force Attack, Substitution Telayfair Cipher, Hill Cipher, Polyalpha data encryption standard: Traditional Ciphers, Motivation for the feistel Ciphers for	Techniques, Caesar betic Cipher, One Tial block Cipher structure, the feintion, A DES exampate Keys, the nature	Cipher, Monoalphabetic Come Pad. Block Ciphers a eture, stream Ciphers and stel Cipher, The data encuble, results, the avalanche of the DES algorithm,	nalysis Cipher, and the I block ryption effect, timing	Hours
Classical Encryption Techniques Synand Brute-Force Attack, Substitution Playfair Cipher, Hill Cipher, Polyalpha data encryption standard: Traditional Ciphers, Motivation for the feistel Cipstandard, DES encryption, DES decryptions the strength of DES, the use of 56-Hattacks, Block cipher design principles schedule algorithm Textbook 1: Ch. 2.1,2.2, Ch. 3 RBT: L1, L2 Module – 2	Techniques, Caesar betic Cipher, One Tial block Cipher structure, the feiotion, A DES exampait Keys, the nature es, number of rour	Cipher, Monoalphabetic Come Pad. Block Ciphers a cture, stream Ciphers and stel Cipher, The data encode, results, the avalanche of the DES algorithm, ads, design of function	nalysis Cipher, and the I block ryption effect, timing F, key	Hours 08
Classical Encryption Techniques Synand Brute-Force Attack, Substitution Telayfair Cipher, Hill Cipher, Polyalpha data encryption standard: Traditional Ciphers, Motivation for the feistel Ciphers for	Techniques, Caesar betic Cipher, One Tial block Cipher structure, the fei btion, A DES examp Bit Keys, the nature es, number of rour Principles of public	Cipher, Monoalphabetic Come Pad. Block Ciphers a cture, stream Ciphers and stel Cipher, The data encode, results, the avalanche of the DES algorithm, ads, design of function co-c-key cryptosystems. Pub	nalysis Cipher, and the I block ryption effect, timing F, key	Hours
Classical Encryption Techniques Synand Brute-Force Attack, Substitution Telayfair Cipher, Hill Cipher, Polyalpha data encryption standard: Traditional Ciphers, Motivation for the feistel Cipstandard, DES encryption, DES decryptions the strength of DES, the use of 56-Fattacks, Block cipher design principles schedule algorithm Textbook 1: Ch. 2.1,2.2, Ch. 3 RBT: L1, L2 Module – 2	Techniques, Caesar betic Cipher, One Tial block Cipher structure, the fei brion, A DES exampatic Keys, the nature es, number of rour Principles of publicic-key cryptosystem	Cipher, Monoalphabetic Come Pad. Block Ciphers and cture, stream Ciphers and stel Cipher, The data encode, results, the avalanche of the DES algorithm, ads, design of function co-key cryptosystems. Publis, requirements for pub	nalysis Cipher, and the I block ryption effect, timing F, key	Hours 08

Textbook 1: Ch. 9, Ch. 10.1,10.2

RBT: L1, L2

Module – 3

Elliptic curve arithmetic, abelian groups, elliptic curves over real numbers, elliptic curves over Zp, elliptic curves overGF(2m), Elliptic curve cryptography, Analog of Diffie-hellman key exchange, Elliptic curve encryption/ decryption, security of Elliptic curve cryptography, Pseudorandom number generation based on an asymmetric cipher, PRNG based on RSA.

Key Management and Distribution: Symmetric key distribution using Symmetric encryption, A key distribution scenario, Hierarchical key control, session key lifetime, a transparent key control scheme, Decentralized key control, controlling key usage, Symmetric key distribution using asymmetric encryption, simple secret key distribution, secret key distribution with confidentiality and authentication, A hybrid scheme, distribution of public keys, public announcement of public keys, publicly available directory, public key authority, public keys certificates.

Textbook 1: Ch. 10.3-10.5, Ch.14.1 to 14.3

RBT: L1, L2

Module – 4

X-509 certificates. Certificates, X-509 version 3, public key infrastructure .**User Authentication:** Remote user Authentication principles, Mutual Authentication, one wayAuthentication, remote user Authentication using Symmetric encryption, Mutual Authentication, one way Authentication, Kerberos, Motivation, Kerberos version 4, Kerberos version 5, Remote user Authentication using Asymmetric encryption, Mutual Authentication, one way Authentication. **Electronic Mail Security:** Pretty good privacy, notation, operational; description, S/MIME, RFC5322, Multipurpose internet mail extensions, S/MIME functionality, S/MIME messages, S/MIME certificate processing, enhanced security services, Domain keys identified mail, internet mail architecture, E-Mail threats, DKIM strategy, DKIM functional flow.

Textbook 1: Ch. 14.4, Ch. 15.1 to 15.4, Ch.19

RBT: L1, L2

Module – 5

IP Security: IP Security overview, applications of IPsec, benefits of IPsec, Routing applications, IPsec documents, IPsec services, transport and tunnel modes, IP Security policy, Security associations, Security associations database, Security policy database, IP traffic processing, Encapsulating Security payload, ESP format, encryption and authentication algorithms, Padding, Anti replay service

Transport and tunnel modes, combining security associations, authentication plus confidentiality, basic combinations of security associations, internet key exchange, key determinations protocol, header and payload formats, cryptographic suits.

Textbook 1: Ch. 20.1 to 20.3

RBT: L1. L2

Course outcomes: The students should be able to:

- Define cryptography and its principles
- Explain Cryptography algorithms
- Illustrate Public and Private key cryptography
- Explain Key management, distribution and ceritification
- Explain authentication protocols
- Tell about IPSec

Question paper pattern:

- The question paper will have ten questions.
- There will be 2 questions from each module.
- Each question will have questions covering all the topics under a module.
- The students will have to answer 5 full questions, selecting one full question from each module.

Text Books:

1. William Stallings: Cryptography and Network Security, Pearson 6th edition.

Reference Books:

1. V K Pachghare: Cryptography and Information Security, PHI 2nd Edition.

08

ವಿಶ್ವೇಶ್ವರಯ್ಯ ತಾಂತ್ರಿಕ ವಿಶ್ವವಿದ್ಯಾಲಯ



'ಜ್ಞಾನ ಸಂಗಮ", ಬೆಳಗಾವಿ-೫೯೦೦೧೮, ಕರ್ನಾಟಕ, ಭಾರತ

isvesvaraya Technological University

(State University of Government of Karnataka Established as per the VTU Act, 1994) Jnana Sangama" Belagavi-590018, Karnataka, India

Dr. A. S. Deshpande B.E., M.Tech., Ph.D.

Registrar

Ref: VTU/BGM/BOS/A9/2020-21 / 2749

Phone: (0831) 2498100

Fax: (0831) 2405467

Date: 2.3 SEP 2021

CIRCULAR

Subject: Updated syllabus of 18CS745 regarding...

Reference:

- 1. Approval of Chairperson BoS in CSE dated 08.09.2021
- 2. Approval of Hon'ble Vice-Chancellor, dated: 13.09.2021

This is to inform all concerned that the Professional Elective Course "Robotic Process Automation Design & Development (18CS745) in Computer Science and Engineering program has been modified to map with chapter contents of the prescribed textbook. The updated syllabus copy has been enclosed with the circular for kind reference to the stakeholders.

The principals of all the Engineering Colleges coming under the ambit of the University are hereby informed to bring the updated syllabus of 18CS745 to the notice of the faculty and students of the CSE / department of your college.

Encl: As mentioned above.

To,

The Principals of all affiliated/constituent/Autonomous Engineering Colleges, under the ambit of VTU Belagavi.

Copy to.

- 1. To the Hon'ble Vice-Chancellor through the secretary to VC, VTU Belagavi for information
- 2. The Registrar (Evaluation), VTU Belagavi for information.
- 3. The Regional Directors (I/c) of all the regional offices of VTU for circulation.
- 4. The Director ITI SMU CNC Belagavi for uploading on VTU website
- 5. PS to Registrar VTU Belagavi
- 6. All the concerned Special Officer/s and Caseworker/s of the academic section, VTU, Belagavi

ROBOTIC PROCESS AUTOMATION DESIGN & DEVELOPMENT

(Effective from the academic year 2018-2019)

SEMESTER-VII

CourseCode	18CS745	CIEMarks	40
NumberofContactHours/Week	3:0:0	SEEMarks	60
TotalNumberofContactHours	40	ExamHours	3Hrs
		CREDITS	03

Course Learning Objectives: This course (18CS745) will enable students to:

- 1. To understand basic concepts of RPA
- 2. To Describe RPA, where it can be applied and how it implemented
- 3. To Describe the different types of variables, Control Flow and data manipulation techniques
- 4. To Understand Image, Text and Data Tables Automation
- 5. To Describe various types of Exceptions and strategies to handle

Module-1

Contact Hours

08

RPA Foundations- What is RPA – Flavors of RPA- History of RPA- The Benefits of RPA- The downsides of RPA- RPA Compared to BPO, BPM and BPA – Consumer Willingness for Automation- The Workforce of the Future- RPA Skills-On-Premise Vs. the Cloud- Web Technology- Programming Languages and Low Code- OCR-Databases-APIs- AI-Cognitive Automation-Agile, Scrum, Kanban and Waterfallo DevOps- Flowcharts.

Textbook 1: Ch 1, Ch 2, RBT:L1,L2

Module-2

RPA Platforms- Components of RPA- RPA Platforms-About Ui Path- About UiPath - The future of automation - Record and Play - Downloading and installing UiPath Studio - Learning Ui Path Studio - Task recorder - Step-by-step examples using the recorder.

Textbook 2: Ch 1, Ch 2, RBT: L1, L2

Module-3

Sequence, Flowchart, and Control Flow-Sequencing the workflow-Activities-Control flow, various types of loops, and decision making-Step-by-step example using Sequence and Flowchart-Step-by-step example using Sequence and Control flow-Data Manipulation-Variables and Scope-Collections-Arguments – Purpose and use-Data table usage with examples-Clipboard management-File operation with step-by-step example-CSV/Excel to data table and vice versa (with a step-by-stepexample).

Textbook 2: Ch 3, Ch 4, RBT:L1,L2

Module-4

Taking Control of the Controls- Finding and attaching windows- Finding the Control- Techniques for waiting for a control- Act on controls – mouse and keyboard activities- Working with UiExplorer- Handling events- Revisit recorder- Screen Scraping- When to use OCR- Types of OCR available- How to use OCR- Avoiding typical failure points.

Text book 2: Ch 5 RBT:L1,L2

Module-5

Exception Handling, Debugging, and Logging- Exception handling- Common 08 exceptions and ways to handle them- Logging and taking screenshots-Debugging techniques- Collecting crash dumps- Error reporting- Future of RPA

Text book 2: Ch 8 Text book 1: Ch 13 RBT:L1,L2

Courseoutcomes: The students should be able to:

- To Understand the basic concepts of RPA
- To Describevarious components and platforms of RPA
- To Describe the different types of variables, control flow and data manipulation techniques
- To Understand various control techniques and OCR in RPA
- ToDescribevarioustypes and strategies to handle exceptions

Questionpaperpattern:

- The question paper will have tenquestions.
- There will be 2questions from each module.
- Each question will have questions covering all the topics under a module.
- The students will have to answer 5 full questions, selecting one full question from each module.

Text Books:

- 1. Tom Taulli, The Robotic Process Automation Handbook: A Guide to Implementing RPA Systems, 2020, ISBN-13 (electronic): 978-1-4842-5729-6, Publisher: A press
- 2. Alok Mani Tripathi, Learning Robotic Process Automation, Publisher: Packt Publishing Release Date: March 2018 ISBN: 9781788470940

- 1. Frank Casale, Rebecca Dilla, Heidi Jaynes ,Lauren Livingston, "Introduction to Robotic Process Automation: a Primer", Institute of Robotic Process Automation.
- 2. Richard Murdoch, Robotic Process Automation: Guide To Building Software Robots, Automate Repetitive Tasks & Become An RPA Consultant
- 3. Srikanth Merianda, Robotic Process Automation Tools, Process Automation and their benefits: Understanding RPA and Intelligent Automation
- 4. https://www.uipath.com/rpa/robotic-process-automation

INTRODUCTION TO BIG DATA ANALYTICS (OPEN ELECTIVE) (Effective from the academic year 2018 -2019) SEMESTER - VII **Course Code** 18CS751 **CIE Marks** 40 3:0:0 60 Number of Contact Hours/Week **SEE Marks Total Number of Contact Hours** 40 03 **Exam Hours** CREDITS -3 **Course Learning Objectives:** This course (18CS751) will enable students to: Interpret the data in the context of the business. Identify an appropriate method to analyze the data • Show analytical model of a system Module – 1 **Teaching Hours** Introduction to Data Analytics and Decision Making: Introduction, Overview of the Book, The Methods, The Software, Modeling and Models, Graphical Models, Algebraic Models, Spreadsheet Models, Seven-Step Modeling Process. Describing the Distribution of a Single Variable:Introduction, Basic Concepts, Populations and Samples, Data Sets, Variables, and Observations, Types of Data, Descriptive Measures for Categorical Variables, Descriptive Measures for Numerical Variables, Numerical Summary Measures, Numerical Summary Measures with StatTools, Charts for Numerical Variables, Time Series Data, Outliers and Missing Values, Outliers, Missing Values, Excel Tables for Filtering, Sorting, and Summarizing.

Finding Relationships among Variables: Introduction, Relationships among Categorical Variables, Relationships among Categorical Variables and a Numerical Variable, Stacked and Unstacked Formats, Relationships among Numerical Variables, Scatterplots, Correlation and Covariance, Pivot Tables.

Textbook 1: Ch. 1,2,3 RBT: L1, L2, L3

Module – 2

Probability and Probability Distributions:Introduction, Probability Essentials, Rule of Complements, Addition Rule, Conditional Probability and the Multiplication Rule, Probabilistic Independence, Equally Likely Events, Courseive Versus Objective Probabilities, Probability Distribution of a Single Random Variable, Summary Measures of a Probability Distribution, Conditional Mean and Variance, Introduction to Simulation.

Normal, Binormal, Poisson, and **Exponential Distributions**:Introduction,The Normal Continuous Distributions and Density Functions, Distribution. Density, Standardizing: Z-Values, Normal Tables and Z-Values, Normal Calculations in Excel, Empirical Rules Revisited, Weighted Sums of Normal Random Variables, Applications of the Normal Random Distribution, The Binomial Distribution, Mean and Standard Deviation of the Binomial Distribution, The Binomial Distribution in the Context of Sampling, The Normal Approximation to the Binomial, Applications of the Binomial Distribution, The Poisson and Exponential Distributions, The Poisson Distribution, The Exponential Distribution.

Textbook 1: Ch. 4,5 RBT: L1, L2, L3

Module – 3

Decision Making under Uncertainty:Introduction, Elements of Decision Analysis, Payoff | 08

Tables, Possible Decision Criteria, Expected Monetary Value(EMY), Sensitivity Analysis, Decision Trees, Risk Profiles, The Precision Tree Add-In, Bayes' Rule, Multistage Decision Problems and the Value of Information, The Value of Information, Risk Aversion and Expected Utility, Utility Functions, Exponential Utility, Certainty Equivalents, Is Expected Utility Maximization Used?

Sampling and Sampling Distributions: Introduction, Sampling Terminology, Methods for Selecting Random Samples, Simple Random Sampling, Systematic Sampling, Stratified Sampling, Cluster Sampling, Multistage Sampling Schemes, Introduction to Estimation, Sources of Estimation Error, Key Terms in Sampling, Sampling Distribution of the Sample Mean, The Central Limit Theorem, Sample Size Selection, Summary of Key Ideas for Simple Random Sampling.

Textbook 1: Ch. 6,7 RBT: L1, L2, L3

Module – 4

Confidence Interval Estimation: Introduction, Sampling Distributions, The t Distribution, Other Sampling Distributions, Confidence Interval for a Mean, Confidence Interval for a Total, Confidence Interval for a Proportion, Confidence Interval for a Standard Deviation, Confidence Interval for the Difference between Means, Independent Samples, Paired Samples, Confidence Interval for the Difference between Proportions, Sample Size Selection, Sample Size Selection for Estimation of the Mean, Sample Size Selection for Estimation of Other Parameters.

Hypothesis Testing:Introduction,Concepts in Hypothesis Testing, Null and Alternative Hypothesis, One-Tailed Versus Two-Tailed Tests, Types of Errors, Significance Level and Rejection Region, Significance from p-values, Type II Errors and Power, Hypothesis Tests and Confidence Intervals, Practical versus Statistical Significance, Hypothesis Tests for a Population Mean, Hypothesis Tests for Other Parameters, Hypothesis Tests for a Population Proportion, Hypothesis Tests for Differences between Population Means, Hypothesis Test for Equal Population Variances, Hypothesis Tests for Difference between Population Proportions, Tests for Normality, Chi-Square Test for Independence.

Textbook 1: Ch. 8,9 RBT: L1, L2, L3

Module – 5

Regression Analysis: Estimating Relationships: Introduction, Scatterplots: Graphing Relationships, Linear versus Nonlinear Relationships, Outliers, Unequal Variance, No Relationship, Correlations: Indications of Linear Relationships, Simple Linear Regression, Least Squares Estimation, Standard Error of Estimate, The Percentage of Variation Explained: R-Square, Multiple Regression, Interpretation of Regression Coefficients, Interpretation of Standard Error of Estimate and R-Square, Modeling Possibilities, Dummy Variables, Interaction Variables, Nonlinear Transformations, Validation of the Fit.

Regression Analysis: Statistical Inference:Introduction,The Statistical Model, Inferences About the Regression Coefficients, Sampling Distribution of the Regression Coefficients, Hypothesis Tests for the Regression Coefficients and p-Values, A Test for the Overall Fit: The ANOVA Table,Multicollinearity,Include/Exclude Decisions, Stepwise Regression,Outliers,Violations of Regression Assumptions,Nonconstant Error Variance,Nonnormality of Residuals,Autocorrelated Residuals ,Prediction.

Textbook 1: Ch. 10,11 RBT: L1, L2, L3

Course outcomes: The students should be able to:

- Explain the importance of data and data analysis
- Interpret the probabilistic models for data

)8

)8

- Define hypothesis, uncertainty principle
- Evaluate regression analysis

Question Paper Pattern:

- The question paper will have ten questions.
- Each full Question consisting of 20 marks
- There will be 2 full questions (with a maximum of four sub questions) from each module.
- Each full question will have sub questions covering all the topics under a module.
- The students will have to answer 5 full questions, selecting one full question from each module.

Text Books:

1. S C Albright and W L Winston, Business analytics: data analysis and decision making, 5/e Cenage Learning

- 1. ArshdeepBahga, Vijay Madisetti, "Big Data Analytics: A Hands-On Approach", 1st Edition, VPT Publications, 2018. ISBN-13: 978-0996025577
- 2. Raj Kamal and Preeti Saxena, "Big Data Analytics Introduction to Hadoop, Spark, and Machine-Learning", McGraw Hill Education, 2018 ISBN: 9789353164966, 9353164966

PYTHON APPLICATION PROGRAMMING

(OPEN ELECTIVE)

(Effective from the academic year 2018 -2019)

SEMESTER – VI

Course Code	18CS752	IA Marks	40
Number of Lecture Hours/Week	3:0:0	Exam Marks	60
Total Number of Lecture Hours	40	Exam Hours	03

CREDITS - 03

Course Learning Objectives: This course (18CS752) will enable students to

- Learn Syntax and Semantics and create Functions in Python.
- Handle Strings and Files in Python.
- Understand Lists, Dictionaries and Regular expressions in Python.
- Implement Object Oriented Programming concepts in Python
- Build Web Services and introduction to Network and Database Programming Python.

Module – 1	Teaching
	Hours
Why should you learn to write programs, Variables, expressions and statements, Conditional	08
execution, Functions	
Textbook 1: Chapters 1 – 4	
RBT: L1, L2, L3	
Module – 2	
Iteration, Strings, Files	08
Textbook 1: Chapters 5–7	
RBT: L1, L2, L3	
Module – 3	
Lists, Dictionaries, Tuples, Regular Expressions	08
Textbook 1: Chapters 8 - 11	
RBT: L1, L2, L3	
Module – 4	
Classes and objects, Classes and functions, Classes and methods	08
Textbook 2: Chapters 15 – 17	
RBT: L1, L2, L3	
Module – 5	
Networked programs, Using Web Services, Using databases and SQL	08
Textbook 1: Chapters 12–13, 15	
RBT: L1, L2, L3	

Course Outcomes: After studying this course, students will be able to

- Examine Python syntax and semantics and be fluent in the use of Python flow control and functions.
- Demonstrate proficiency in handling Strings and File Systems.
- Create, run and manipulate Python Programs using core data structures like Lists, Dictionaries and use Regular Expressions.
- Interpret the concepts of Object-Oriented Programming as used in Python.
- Implement exemplary applications related to Network Programming, Web Services and Databases in Python.

Question paper pattern:

- The question paper will have ten questions.
- Each full Question consisting of 20 marks

- There will be 2 full questions (with a maximum of four sub questions) from each module.
- Each full question will have sub questions covering all the topics under a module.
- The students will have to answer 5 full questions, selecting one full question from each module.

Text Books:

- 1. Charles R. Severance, **"Python for Everybody: Exploring Data Using Python 3",** 1st Edition, CreateSpace Independent Publishing Platform, 2016. (http://do1.dr-chuck.com/pythonlearn/EN_us/pythonlearn.pdf)
- 2. Allen B. Downey, "Think Python: How to Think Like a Computer Scientist", 2ndEdition, Green Tea Press, 2015. (http://greenteapress.com/thinkpython2/thinkpython2.pdf) (Download pdf files from the above links)

- 1. Charles Dierbach, "Introduction to Computer Science Using Python",1st Edition, Wiley India Pvt Ltd, 2015. ISBN-13: 978-8126556014
- 2. Gowrishankar S, Veena A, "Introduction to Python Programming", 1st Edition, CRC Press/Taylor & Francis, 2018. ISBN-13: 978-0815394372
- 3. Mark Lutz, "Programming Python",4th Edition, O'Reilly Media, 2011.ISBN-13: 978-9350232873
- 4. Roberto Tamassia, Michael H Goldwasser, Michael T Goodrich, "Data Structures and Algorithms in Python",1stEdition, Wiley India Pvt Ltd, 2016. ISBN-13: 978-8126562176
- 5. Reema Thareja, "Python Programming Using Problem Solving Approach", Oxford university press, 2017. ISBN-13: 978-0199480173

INTRODUCTION TO ARTIFICIAL INTELLIGENCE (OPEN ELECTIVE)

(Effective from the academic year 2018 -2019)

SEMESTER - VII

Course Code	18CS753	CIE Marks	40
Number of Contact Hours/Week	3:0:0	SEE Marks	60
Total Number of Contact Hours	40	Exam Hours	03

CREDITS -3

Course Learning Objectives: This course (18CS753) will enable students to:

- Identify the problems where AI is required and the different methods available
- Compare and contrast different AI techniques available.
- Define and explain learning algorithms

Define and explain learning argorithms	
Module – 1	Teaching
	Hours
What is artificial intelligence?, Problems, Problem Spaces and search	08
TextBook1: Ch 1, 2	
RBT: L1, L2	
Module – 2	
Knowledge Representation Issues, Using Predicate Logic, Representing knowledge using	08
Rules,	
TextBoook1: Ch 4, 5 and 6.	
RBT: L1, L2	
Module – 3	
Symbolic Reasoning under Uncertainty, Statistical reasoning	08
TextBoook1: Ch 7, 8	
RBT: L1, L2	
Module – 4	
Game Playing, Natural Language Processing	08
TextBoook1: Ch 12 and 15	
RBT: L1, L2	
Module – 5	•
Learning, Expert Systems.	08
TextBook1: Ch 17 and 20	
RBT: L1, L2	

Course outcomes: The students should be able to:

- Identify the AI based problems
- Apply techniques to solve the AI problems
- Define learning and explain various learning techniques
- Discuss on expert systems

Question paper pattern:

- The question paper will have ten questions.
- Each full Question consisting of 20 marks
- There will be 2 full questions (with a maximum of four sub questions) from each module.
- Each full question will have sub questions covering all the topics under a module.
- The students will have to answer 5 full questions, selecting one full question from each module.

Text Books:

1. E. Rich, K. Knight & S. B. Nair - Artificial Intelligence, 3/e, McGraw Hill.

- 1. Artificial Intelligence: A Modern Approach, Stuart Rusell, Peter Norving, Pearson Education 2nd Edition.
- 2. Dan W. Patterson, Introduction to Artificial Intelligence and Expert Systems Prentice Hal of India.
- 3. G. Luger, "Artificial Intelligence: Structures and Strategies for complex problem Solving", Fourth Edition, Pearson Education, 2002.
- 4. Artificial Intelligence and Expert Systems Development by D W Rolston-Mc Graw hill.
- 5. N.P. Padhy "Artificial Intelligence and Intelligent Systems", Oxford University Press-2015

INTRODUCTION TO DOT NET FRAMEWORK FOR APPLICATION DEVELOPMENT (OPEN ELECTIVE) (Effective from the academic year 2018 -2019) SEMESTER - VII 40 **Course Code** 18CS754 **CIE Marks** 3:0:0 60 **Number of Contact Hours/Week SEE Marks Total Number of Contact Hours** 40 03 **Exam Hours** CREDITS -3 **Course Learning Objectives:** This course (18CS754) will enable students to: Inspect Visual Studio programming environment and toolset designed to build applications for Microsoft Windows • Understand Object Oriented Programming concepts in C# programming language. • Interpret Interfaces and define custom interfaces for application. • Build custom collections and generics in C#

Construct events and query data using query expressions

Construct events and query data using query expressions	
Module – 1	Teaching
	Hours
Introducing Microsoft Visual C# and Microsoft Visual Studio 2015: Welcome to C#,	
Working with variables, operators and expressions, Writing methods and applying scope,	
Using decision statements, Using compound assignment and iteration statements, Managing	
errors and exceptions	
T1: Chapter 1 – Chapter 6	
RBT: L1, L2	
Module – 2	
Understanding the C# object model: Creating and Managing classes and objects,	08
Understanding values and references, Creating value types with enumerations and	
structures, Using arrays	
Textbook 1: Ch 7 to 10	
RBT: L1, L2	
Module – 3	
Understanding parameter arrays, Working with inheritance, Creating interfaces and defining	08
abstract classes, Using garbage collection and resource management	
Textbook 1: Ch 11 to 14	
RBT: L1, L2	
Module – 4	
Defining Extensible Types with C#: Implementing properties to access fields, Using	08
indexers, Introducing generics, Using collections	
Textbook 1: Ch 15 to 18	
RBT: L1, L2	
Module – 5	
Enumerating Collections, Decoupling application logic and handling events, Querying in-	08
memory data by using query expressions, Operator overloading	
Textbook 1: Ch 19 to 22	
RBT: L1, L2	

- Build applications on Visual Studio .NET platform by understanding the syntax and semantics of C#
- Demonstrate Object Oriented Programming concepts in C# programming language

Course outcomes: The students should be able to:

- Design custom interfaces for applications and leverage the available built-in interfaces in building complex applications.
- Illustrate the use of generics and collections in C#
- Compose queries to query in-memory data and define own operator behaviour

Question paper pattern:

The question paper will have TEN questions.

There will be TWO questions from each module.

Each question will have questions covering all the topics under a module.

The students will have to answer FIVE full questions, selecting ONE full question from each module.

Text Books:

1. John Sharp, Microsoft Visual C# Step by Step, 8th Edition, PHI Learning Pvt. Ltd. 2016

- 1. Christian Nagel, "C# 6 and .NET Core 1.0", 1st Edition, Wiley India Pvt Ltd, 2016. Andrew Stellman and Jennifer Greene, "Head First C#", 3rd Edition, O'Reilly Publications, 2013.
- 2. Mark Michaelis, "Essential C# 6.0", 5th Edition, Pearson Education India, 2016.
- 3. Andrew Troelsen, "Prof C# 5.0 and the .NET 4.5 Framework", 6th Edition, Apress and Dreamtech Press, 2012.

ARTIFICIAL INTELLIGENCE AND MACHINE LEARNING LABORATORY (Effective from the academic year 2018 -2019) SEMESTER – VII			
Course Code	18CSL76	CIE Marks	40
Number of Contact Hours/Week	0:0:2	SEE Marks	60
Total Number of Lab Contact Hours	36	Exam Hours	03
Credits _ 2			

Course Learning Objectives: This course (18CSL76) will enable students to:

• Implement and evaluate AI and ML algorithms in and Python programming language.

Descriptions (if any):

Installation procedure of the required software must be demonstrated, carried out in groups and documented in the journal.

Programs List:

- 1. Implement A* Search algorithm.
- 2. Implement AO* Search algorithm.
- 3. For a given set of training data examples stored in a .CSV file, implement and demonstrate the Candidate-Elimination algorithm output a description of the set of all hypotheses consistent with the training examples.
- 4. Write a program to demonstrate the working of the decision tree based ID3 algorithm. Use an appropriate data set for building the decision tree and apply this knowledge toclassify a new sample.
- 5. Build an Artificial Neural Network by implementing the Backpropagation algorithm and test the same using appropriate data sets.
- 6. Write a program to implement the naïve Bayesian classifier for a sample training data set stored as a .CSV file. Compute the accuracy of the classifier, considering few test data sets.
- 7. Apply EM algorithm to cluster a set of data stored in a .CSV file. Use the same data set for clustering using k-Means algorithm. Compare the results of these two algorithms and comment on the quality of clustering. You can add Java/Python ML library classes/API in the program.
- 8. Write a program to implement k-Nearest Neighbour algorithm to classify the iris data set. Print both correct and wrong predictions. Java/Python ML library classes can be used for this problem.
- 9. Implement the non-parametric Locally Weighted Regressionalgorithm in order to fit data points. Select appropriate data set for your experiment and draw graphs

Laboratory Outcomes: The student should be able to:

- Implement and demonstrate AI and ML algorithms.
- Evaluate different algorithms.

Conduct of Practical Examination:

- Experiment distribution
 - o For laboratories having only one part: Students are allowed to pick one experiment from the lot with equal opportunity.
 - o For laboratories having PART A and PART B: Students are allowed to pick one experiment from PART A and one experiment from PART B, with equal opportunity.
- Change of experiment is allowed only once and marks allotted for procedure to be made zero of the changed part only.
- Marks Distribution (Courseed to change in accoradance with university regulations)
 - q) For laboratories having only one part Procedure + Execution + Viva-Voce: 15+70+15 = 100 Marks
 - r) For laboratories having PART A and PART B
 - i. Part A Procedure + Execution + Viva = 6 + 28 + 6 = 40 Marks
 - ii. Part B Procedure + Execution + Viva = 9 + 42 + 9 = 60 Marks

INTERNET OF THINGS (Effective from the academic year 2018 -2019) SEMESTER – VIII			
Course Code	18CS81	CIE Marks	40
Number of Contact Hours/Week	3:0:0	SEE Marks	60
Total Number of Contact Hours	40	Exam Hours	03
CDEDITS 2			

CREDITS –3

Course Learning Objectives: This course (18CS81) will enable students to:

- Assess the genesis and impact of IoT applications, architectures in real world.
- Illustrate diverse methods of deploying smart objects and connect them to network.
- Compare different Application protocols for IoT.
- Infer the role of Data Analytics and Security in IoT.
- Identifysensor technologies for sensing real world entities and understand the role of IoT in various domains of Industry.

various domains of Industry.	
Module 1	Contact Hours
What is IoT, Genesis of IoT, IoT and Digitization, IoT Impact, Convergence of IT and IoT,	08
IoT Challenges, IoT Network Architecture and Design, Drivers Behind New Network	
Architectures, Comparing IoT Architectures, A Simplified IoT Architecture, The Core IoT	
Functional Stack, IoT Data Management and Compute Stack.	
Textbook 1: Ch.1, 2	
RBT: L1, L2, L3	
Module 2	
Smart Objects: The "Things" in IoT, Sensors, Actuators, and Smart Objects, Sensor	08
Networks, Connecting Smart Objects, Communications Criteria, IoT Access Technologies.	
Textbook 1: Ch.3, 4	
RBT: L1, L2, L3	
Module 3	
IP as the IoT Network Layer, The Business Case for IP, The need for Optimization,	08
Optimizing IP for IoT, Profiles and Compliances, Application Protocols for IoT, The	
Transport Layer, IoT Application Transport Methods.	
Textbook 1: Ch.5, 6	
RBT: L1, L2, L3	
Module 4	
Data and Analytics for IoT, An Introduction to Data Analytics for IoT, Machine Learning,	08
Big Data Analytics Tools and Technology, Edge Streaming Analytics, Network Analytics,	
Securing IoT, A Brief History of OT Security, Common Challenges in OT Security, How IT	
and OT Security Practices and Systems Vary, Formal Risk Analysis Structures: OCTAVE	
and FAIR, The Phased Application of Security in an Operational Environment	
Textbook 1: Ch.7, 8	
RBT: L1, L2, L3	
Module 5	
IoT Physical Devices and Endpoints - Arduino UNO: Introduction to Arduino, Arduino	08
UNO, Installing the Software, Fundamentals of Arduino Programming. IoT Physical	
Devices and Endpoints - RaspberryPi: Introduction to RaspberryPi, About the RaspberryPi	
Board: Hardware Layout, Operating Systems on RaspberryPi, Configuring RaspberryPi,	
Programming RaspberryPi with Python, Wireless Temperature Monitoring System Using Pi,	
DS18B20 Temperature Sensor, Connecting Raspberry Pi via SSH, Accessing Temperature	
from DS18B20 sensors, Remote access to RaspberryPi, Smart and Connected Cities, An IoT	

Strategy for Smarter Cities, Smart City IoT Architecture, Smart City Security Architecture, Smart City Use-Case Examples.

Textbook 1: Ch.12

Textbook 2: Ch.7.1 to 7.4, Ch.8.1 to 8.4, 8.6

RBT: L1, L2, L3

Course Outcomes: The student will be able to:

- Interpret the impact and challenges posed by IoT networks leading to new architectural models.
- Compare and contrast the deployment of smart objects and the technologies to connect them to network.
- Appraise the role of IoT protocols for efficient network communication.
- Elaborate the need for Data Analytics and Security in IoT.
- Illustrate different sensor technologies for sensing real world entities and identify the applications of IoT in Industry.

Question Paper Pattern:

- The question paper will have ten questions.
- Each full Question consisting of 20 marks
- There will be 2 full questions (with a maximum of four sub questions) from each module.
- Each full question will have sub questions covering all the topics under a module.
- The students will have to answer 5 full questions, selecting one full question from each module.

Textbooks:

- 1. David Hanes, Gonzalo Salgueiro, Patrick Grossetete, Robert Barton, Jerome Henry,"**IoT Fundamentals: Networking Technologies, Protocols, and Use Cases for the Internet of Things**", 1st Edition, Pearson Education (Cisco Press Indian Reprint). (**ISBN:** 978-9386873743)
- 2. Srinivasa K G, "Internet of Things", CENGAGE Leaning India, 2017

Reference Books:

- Vijay Madisetti and ArshdeepBahga, "Internet of Things (A Hands-on-Approach)", 1stEdition, VPT, 2014. (ISBN: 978-8173719547)
- 2. Raj Kamal, "Internet of Things: Architecture and Design Principles", 1st Edition, McGraw Hill Education, 2017. (ISBN: 978-9352605224)

Mandatory Note:

Distribution of CIE Marks is a follows (Total 40 Marks):

- 20 Marks through IA Tests
- 20 Marks through practical assessment

Maintain a copy of the report for verification during LIC visit.

Posssible list of practicals:

- 1. Transmit a string using UART
- 2. Point-to-Point communication of two Motes over the radio frequency.
- 3. Multi-point to single point communication of Motes over the radio frequency.LAN (Subnetting).
- 4. I2C protocol study
- 5. Reading Temperature and Relative Humidity value from the sensor

MOBILE COMPUTING (Effective from the academic year 2018 -2019) SEMESTER – VIII			
Course Code	18CS821	CIE Marks	40
Number of Contact Hours/Week	3:0:0	SEE Marks	60
Total Number of Contact Hours	40	Exam Hours	03
CDEDITE 2			

CREDITS –3

Course Learning Objectives: This course (18CS821) will enable students to:

- Define concepts of wireless communication.
- Compare and contrast propagation methods, Channel models, capacity calculations multiple antennas and multiple user techniques used in the mobile communication.
- Explain CDMA, GSM. Mobile IP, WImax and Different Mobile OS
- Illustrate various Markup Languages CDC, CLDC, MIDP; Programming for CLDC, MIDlet model and security concerns

Module 1	Contact
Wivadic 1	Hours
Mobile Computing Architecture: Architecture for Mobile Computing, 3-tier Architecture,	08
Design Considerations for Mobile Computing. Emerging Technologies: Wireless broadband	
(WiMAX), Mobile IP: Introduction, discovery, Registration, Tunneling, Cellular IP, Mobile	
IP with IPv6. Wireless Networks: Global Systems for Mobile Communication (GSM): GSM	
Architecture, Entities, Call routing in GSM, PLMN Interface, GSM Addresses and Identities,	
Network Aspects in GSM, Mobility Management, GSM Frequency allocation. Short Service	
Messages (SMS): Introduction to SMS, SMS Architecture, SMMT, SMMO, SMS as	
Information bearer, applications	
Textbook1: 2.4 - 2.6, 4.4 - 4.6, 5, 6.	
RBT: L1, L2	
Module 2	
GPRS and Packet Data Network, GPRS Network Architecture, GPRS Network Operations,	08
Data Services in GPRS, Applications for GPRS, Billing and Charging in GPRS. Spread	
Spectrum technology, IS-95, CDMA versus GSM, Wireless Data, Third Generation	
Networks, Applications on 3G, Mobile Client: Moving beyond desktop, Mobile handset	
overview, Mobile phones and their features, PDA, Design Constraints in applications for	
handheld devices.	
Textbook 1: 7,9.2 - 9.7, 12.2 - 12.6	
RBT: L1, L2	
Module 3	
Mobile OS and Computing Environment: Smart Client Architecture, The Client: User	08
Interface, Data Storage, Performance, Data Synchronization, Messaging. The Server: Data	
Synchronization, Enterprise Data Source, Messaging. Mobile Operating Systems: WinCE,	
Palm OS, Symbian OS, Linux, Proprietary OS Client Development: The development	
process, Need analysis phase, Design phase, Implementation and Testing phase, Deployment	
phase, Development Tools, Device Emulators	
Textbook 2: 7, 8.	
RBT: L1, L2	
Module 4	
Building Wireless Internet Applications: Thin client overview: Architecture, the client,	08
Middleware, messaging Servers, Processing a Wireless request, Wireless Applications	

Protocol (WAP) Overview, Wireless Languages: Markup Languages, HDML, WML, 10	
Hours HTML, cHTML, XHTML, VoiceXML.	
Textbook 2: 11, 12, 13	
RBT: L1, L2	
Module 5	
J2ME: Introduction, CDC, CLDC, MIDP; Programming for CLDC, MIDlet model,	08
Provisioning, MIDlet life-cycle, Creating new application, MIDlet event handling, GUI in	
MIDP, Low level GUI Components, Multimedia APIs; Communication in MIDP, Security	
Considerations in MIDP.	
Textbook 1: 15.1 - 15.10	
RBT: L1, L2	

Course Outcomes: The student will be able to:

The students shall able to:

- Explain state of art techniques in wireless communication.
- Discover CDMA, GSM. Mobile IP, WImax
- Demonstrate program for CLDC, MIDP let model and security concerns

Question paper pattern:

The question paper will have ten questions.

There will be 2 questions from each module.

Each question will have questions covering all the topics under a module.

The students will have to answer 5 full questions, selecting one full question from each module.

Text Books:

- 1. Ashok Talukder, Roopa Yavagal, Hasan Ahmed: Mobile Computing, Technology, Applications and Service Creation, 2nd Edition, Tata McGraw Hill, 2010.
- 2. Martyn Mallik: Mobile and Wireless Design Essentials, Wiley India, 2003

- 1. Raj kamal: Mobile Computing, Oxford University Press, 2007.
- 2. Iti Saha Misra: Wireless Communications and Networks, 3G and Beyond, Tata McGraw Hill, 2009.

STORAGE AREA NETWORKS (Effective from the academic year 2018 -2019) SEMESTER – VII				
Course Code	18CS822	CIE Marks	40	
Number of Contact Hours/Week	3:0:0	SEE Marks	60	
Total Number of Contact Hours	40	Exam Hours	03	
CREDITS -3				

Course Learning Objectives: This course (18CS822) will enable students to:

- Evaluate storage architectures,
- Define backup, recovery, disaster recovery, business continuity, and replication
- Examine emerging technologies including IP-SAN
- Understand logical and physical components of a storage infrastructure
- Identify components of managing and monitoring the data center
- Define information security and identify different storage virtualization technologies

Define information security and identify different storage virtualization technologies	
Module 1	Contact
	Hours
Storage System: Introduction to Information Storage: Information Storage, Evolution of	08
Storage Architecture, Data Center Infrastructure, Virtualization and Cloud Computing. Data	
Center Environment: Application Database Management System (DBMS), Host	
(Compute), Connectivity, Storage, Disk Drive Components, Disk Drive Performance, Host	
Access to Data, Direct-Attached Storage, Storage Design Based on Application	
Textbook1 : Ch.1.1 to 1.4, Ch.2.1 to 2.10	
RBT: L1, L2	
Module 2	
Data Protection - RAID: RAID Implementation Methods, RAID Array Components, RAID	08
Techniques, RAID Levels, RAID Impact on Disk Performance, RAID Comparison.	
Intelligent Storage Systems: Components of an Intelligent Storage System, Types of	
Intelligent Storage Systems. Fibre Channel Storage Area Networks - Fibre Channel:	
Overview, The SAN and Its Evolution, Components of FC SAN.	
Textbook1: Ch.3.1 to 3.6, Ch. 4.1, 4.3, Ch. 5.1 to 5.3	
RBT: L1, L2	
Module 3	
IP SAN and FCoE: iSCSI, FCIP, Network-Attached Storage: General-Purpose Servers	08
versus NAS Devices, Benefi ts of NAS, File Systems and Network File Sharing, Components	
of NAS, NAS I/O Operation, NAS Implementations, NAS File-Sharing Protocols, Factors	
Affecting NAS Performance	
Textbook1: Ch.6.1, 6.2, Ch. 7.1 to 7.8	
RBT: L1, L2	
Module 4	
Introduction to Business Continuity: Information Availability, BC Terminology, BC	08
Planning Life Cycle, Failure Analysis, Business Impact Analysis, BC Technology Solutions,	
Backup and Archive: Backup Purpose, Backup Considerations, Backup Granularity,	
Recovery Considerations, Backup Methods, Backup Architecture, Backup and Restore	
Operations, Backup Topologies, Backup in NAS Environments	
Textbook1: Ch.9.1 to 9.6, Ch. 10.1 to 10.9	
RBT: L1, L2	
Module 5	
Local Replication: Replication Terminology, Uses of Local Replicas, Replica Consistency,	08
Local Replication Technologies, Tracking Changes to Source and Replica, Restore and	
Restart Considerations, Creating Multiple Replicas. Remote Replication: Modes of Remote	

Replication, Remote Replication Technologies. **Securing the Storage Infrastructure:** Information Security Framework, Risk Triad, Storage Security Domains. Security Implementations in Storage Networking

Textbook1: Ch.11.1 to 11.7, Ch. 12.1, 12.2, Ch. 14.1 to 14.4

RBT: L1, L2

Course Outcomes: The student will be able to:

- Identify key challenges in managing information and analyze different storage networking technologies and virtualization
- Explain components and the implementation of NAS
- Describe CAS architecture and types of archives and forms of virtualization
- Illustrate the storage infrastructure and management activities

Question Paper Pattern:

- The question paper will have ten questions.
- Each full Question consisting of 20 marks
- There will be 2 full questions (with a maximum of four sub questions) from each module.
- Each full question will have sub questions covering all the topics under a module.
- The students will have to answer 5 full questions, selecting one full question from each module.

Textbooks:

1. EMC Education Services, "Information Storage and Management", Wiley India Publications, 2009. ISBN: 9781118094839

Reference Books:

1. Paul Massiglia, Richard Barker, "Storage Area Network Essentials: A Complete Guide to Understanding and Implementating SANs Paperback", 1st Edition, Wiley India Publications, 2008

NOSQL DATABASE (Effective from the academic year 2018 -2019) SEMESTER – VIII				
Course Code	18CS823	CIE Marks	40	
Number of Contact Hours/Week	3:0:0	SEE Marks	60	
Total Number of Contact Hours	40	Exam Hours	03	
CREDITS -3				

Course Learning Objectives: This course (18CS823) will enable students to:

- Define, compare and use the four types of NoSQL Databases (Document-oriented, KeyValue Pairs, Column-oriented and Graph).
- Demonstrate an understanding of the detailed architecture, define objects, load data, query data and performance tune Column-oriented NoSQL databases.
- Explain the detailed architecture, define objects, load data, query data and performance tune Document-oriented NoSQL databases.

Document-oriented NoSQL databases.	
Module 1	Contact Hours
Why NoSQL? The Value of Relational Databases, Getting at Persistent Data, Concurrency,	08
Integration, A (Mostly) Standard Model, Impedance Mismatch, Application and Integration	
Databases, Attack of the Clusters, The Emergence of NoSQL,	
Aggregate Data Models; Aggregates, Example of Relations and Aggregates, Consequences	
of Aggregate Orientation, Key-Value and Document Data Models, Column-Family Stores,	
Summarizing Aggregate-Oriented Databases.	
More Details on Data Models; Relationships, Graph Databases, Schemaless Databases,	
Materialized Views, Modeling for Data Access,	
Textbook1: Chapter 1,2,3	
RBT: L1, L2, L3	
Module 2	
Distribution Models; Single Server, Sharding, Master-Slave Replication, Peer-to-Peer	08
Replication, Combining Sharding and Replication.	
Consistency, Update Consistency, Read Consistency, Relaxing Consistency, The CAP	
Theorem, Relaxing Durability, Quorums.	
Version Stamps, Business and System Transactions, Version Stamps on Multiple Nodes	
Textbook1: Chapter 4,5,6	
RBT: L1, L2, L3	
Module 3	
Map-Reduce, Basic Map-Reduce, Partitioning and Combining, Composing Map-Reduce	08
Calculations, A Two Stage Map-Reduce Example, Incremental Map-Reduce	
Key-Value Databases, What Is a Key-Value Store, Key-Value Store Features, Consistency,	
Transactions, Query Features, Structure of Data, Scaling, Suitable Use Cases, Storing Session	
Information, User Profiles, Preference, Shopping Cart Data, When Not to Use, Relationships	
among Data, Multioperation Transactions, Query by Data, Operations by Sets	
Textbook1: Chapter 7,8	
RBT: L1, L2, L3	
Module 4	
Document Databases, What Is a Document Database?, Features, Consistency, Transactions,	08
Availability, Query Features, Scaling, Suitable Use Cases, Event Logging, Content	
Management Systems, Blogging Platforms, Web Analytics or Real-Time Analytics, E-	
Commerce Applications, When Not to Use, Complex Transactions Spanning Dif erent	
Operations, Queries against Varying Aggregate Structure	
Textbook1: Chapter 9	

RBT: L1, L2, L3	
Module 5	
Graph Databases, What Is a Graph Database?, Features, Consistency, Transactions,	08
Availability, Query Features, Scaling, Suitable Use Cases, Connected Data, Routing,	
Dispatch, and Location-Based Services, Recommendation Engines, When Not to Use.	
Textbook1: Chapter 11	
RBT: L1, L2, L3	

Course Outcomes: The student will be able to:

- Define, compare and use the four types of NoSQL Databases (Document-oriented, KeyValue Pairs, Column-oriented and Graph).
- Demonstrate an understanding of the detailed architecture, define objects, load data, query data and performance tune Column-oriented NoSQL databases.
- Explain the detailed architecture, define objects, load data, query data and performance tune Document-oriented NoSQL databases.

Question Paper Pattern:

- The question paper will have ten questions.
- Each full Question consisting of 20 marks
- There will be 2 full questions (with a maximum of four sub questions) from each module.
- Each full question will have sub questions covering all the topics under a module.
- The students will have to answer 5 full questions, selecting one full question from each module.

Textbooks:

1. Sadalage, P. & Fowler, NoSQL Distilled: A Brief Guide to the Emerging World of Polyglot Persistence, Pearson Addision Wesley, 2012

- 1. Dan Sullivan, "NoSQL For Mere Mortals", 1st Edition, Pearson Education India, 2015. (ISBN-13: 978-9332557338)
- 2. Dan McCreary and Ann Kelly, "Making Sense of NoSQL: A guide for Managers and the Rest of us", 1st Edition, Manning Publication/Dreamtech Press, 2013. (ISBN-13: 978-9351192022)
- 3. Kristina Chodorow, "Mongodb: The Definitive Guide- Powerful and Scalable Data Storage", 2nd Edition, O'Reilly Publications, 2013. (ISBN-13: 978-9351102694)

Course Code 18CS824 CIE Marks	re us s: of ne nd
Course Code 18CS824 CIE Marks	Contact Hours el 08 re us s: of ne ne nd
Number of Contact Hours/Week Total Number of Contact Hours CREDITS -3 Course Learning Objectives: This course (18CS824) will enable students to: • Define technologies of multicore architecture and performance measures • Demonstrate problems related to multiprocessing • Illustrate windows threading, posix threads, openmp programming • Analyze the common problems in parallel programming Module -1 Introduction to Multi-core Architecture Motivation for Concurrency in software, Para Computing Platforms, Parallel Computing in Microprocessors, Differentiating Multi-cArchitectures from Hyper- Threading Technology, Multi-threading on Single-Core ver Multi-Core Platforms Understanding Performance, Amdahl's Law, Growing Retur Gustafson's Law. System Overview of Threading: Defining Threads, System View Threads, Threading above the Operating System, Threads inside the OS, Threads inside Hardware, What Happens When a Thread Is Created, Application Programming Models a Threading, Virtual Environment: VMs and Platforms, Runtime Virtualization, Syst Virtualization. Textbook 1: Ch.1, 2 RBT: L1, L2, L3 Module -2 Fundamental Concepts of Parallel Programming: Designing for Threads, Tipecomposition, Data Decomposition, Data Flow Decomposition, Implications of Differ Decomposition, Challenges You'll Face, Parallel Programming Patterns, A Motivat Problem: Error Diffusion, Analysis of the Error Diffusion Algorithm, An Altern Approach: Parallel Error Diffusion, Other Alternatives. Threading and Parallel Programmic Constructs: Synchronization, Critical Sections, Deadlock, Synchronization Primitiv Semaphores, Locks, Condition Variables, Messages, Flow Control- based Concepts, Fen Barrier, Implementation-dependent Threading Features Textbook 1: Ch.3, 4 RBT: L1, L2, L3	Contact Hours el 08 re us s: of ne ne nd
Total Number of Contact Hours CREDITS -3 Course Learning Objectives: This course (18CS824) will enable students to: • Define technologies of multicore architecture and performance measures • Demonstrate problems related to multiprocessing • Illustrate windows threading, posix threads, openmp programming • Analyze the common problems in parallel programming Module -1 Introduction to Multi-core Architecture Motivation for Concurrency in software, Para Computing Platforms, Parallel Computing in Microprocessors, Differentiating Multi-cArchitectures from Hyper- Threading Technology, Multi-threading on Single-Core ver Multi-Core Platforms Understanding Performance, Amdahl's Law, Growing Retur Gustafson's Law. System Overview of Threading: Defining Threads, System View Threads, Threading above the Operating System, Threads inside the OS, Threads inside Hardware, What Happens When a Thread Is Created, Application Programming Models a Threading, Virtual Environment: VMs and Platforms, Runtime Virtualization, Syst Virtualization. Textbook 1: Ch.1, 2 RBT: L1, L2, L3 Module -2 Fundamental Concepts of Parallel Programming: Designing for Threads, Topecomposition, Data Decomposition, Data Flow Decomposition, Implications of Differ Decompositions, Challenges You'll Face, Parallel Programming Patterns, A Motivat Problem: Error Diffusion, Analysis of the Error Diffusion Algorithm, An Altern Approach: Parallel Error Diffusion, Other Alternatives. Threading and Parallel Programmic Constructs: Synchronization, Critical Sections, Deadlock, Synchronization Primitiv Semaphores, Locks, Condition Variables, Messages, Flow Control- based Concepts, Fen Barrier, Implementation-dependent Threading Features Textbook 1: Ch.3, 4 RBT: L1, L2, L3	Contac Hours el 08 re us ss: of ne nd
CREDITS -3 Course Learning Objectives: This course (18CS824) will enable students to: Define technologies of multicore architecture and performance measures Demonstrate problems related to multiprocessing Illustrate windows threading, posix threads, openmp programming Analyze the common problems in parallel programming Module -1 Introduction to Multi-core Architecture Motivation for Concurrency in software, Para Computing Platforms, Parallel Computing in Microprocessors, Differentiating Multi-cArchitectures from Hyper- Threading Technology, Multi-threading on Single-Core ver Multi-Core Platforms Understanding Performance, Amdahl's Law, Growing Retur Gustafson's Law. System Overview of Threading: Defining Threads, System View Threads, Threading above the Operating System, Threads inside the OS, Threads inside Hardware, What Happens When a Thread Is Created, Application Programming Models a Threading, Virtual Environment: VMs and Platforms, Runtime Virtualization, Syst Virtualization. Textbook 1: Ch.1, 2 RBT: L1, L2, L3 Module -2 Fundamental Concepts of Parallel Programming: Designing for Threads, Tabecomposition, Data Decomposition, Data Flow Decomposition, Implications of Differ Decompositions, Challenges You'll Face, Parallel Programming Patterns, A Motivat Problem: Error Diffusion, Analysis of the Error Diffusion Algorithm, An Altern Approach: Parallel Error Diffusion, Other Alternatives. Threading and Parallel Programmic Constructs: Synchronization, Critical Sections, Deadlock, Synchronization Primitiv Semaphores, Locks, Condition Variables, Messages, Flow Control- based Concepts, Fen Barrier, Implementation-dependent Threading Features Textbook 1: Ch.3, 4 RBT: L1, L2, L3	Contac Hours el 08 re us s: of ne nd
 Course Learning Objectives: This course (18CS824) will enable students to: Define technologies of multicore architecture and performance measures Demonstrate problems related to multiprocessing Illustrate windows threading, posix threads, openmp programming Analyze the common problems in parallel programming Module -1 Introduction to Multi-core Architecture Motivation for Concurrency in software, Para Computing Platforms, Parallel Computing in Microprocessors, Differentiating Multi-core Architectures from Hyper- Threading Technology, Multi-threading on Single-Core ver Multi-Core Platforms Understanding Performance, Amdahl's Law, Growing Retur Gustafson's Law. System Overview of Threading: Defining Threads, System View Threads, Threading above the Operating System, Threads inside the OS, Threads inside Hardware, What Happens When a Thread Is Created, Application Programming Models a Threading, Virtual Environment: VMs and Platforms, Runtime Virtualization, Syst Virtualization. Textbook 1: Ch.1, 2 RBT: L1, L2, L3 Module -2 Fundamental Concepts of Parallel Programming: Designing for Threads, Table Decomposition, Data Decomposition, Data Flow Decomposition, Implications of Differ Decompositions, Challenges You'll Face, Parallel Programming Patterns, A Motivat Problem: Error Diffusion, Analysis of the Error Diffusion Algorithm, An Altern Approach: Parallel Error Diffusion, Other Alternatives. Threading and Parallel Programmic Constructs: Synchronization, Critical Sections, Deadlock, Synchronization Primitiv Semaphores, Locks, Condition Variables, Messages, Flow Control- based Concepts, Fen Barrier, Implementation-dependent Threading Features Textbook 1: Ch.3, 4 RBT: L1, L2, L3 	el 08 re us s: of ne nd
 Define technologies of multicore architecture and performance measures Demonstrate problems related to multiprocessing Illustrate windows threading, posix threads, openmp programming Analyze the common problems in parallel programming Module -1 Introduction to Multi-core Architecture Motivation for Concurrency in software, Para Computing Platforms, Parallel Computing in Microprocessors, Differentiating Multi-charchitectures from Hyper- Threading Technology, Multi-threading on Single-Core ver Multi-Core Platforms Understanding Performance, Amdahl's Law, Growing Return Gustafson's Law. System Overview of Threading: Defining Threads, System View Threads, Threading above the Operating System, Threads inside the OS, Threads inside Hardware, What Happens When a Thread Is Created, Application Programming Models and Threading, Virtual Environment: VMs and Platforms, Runtime Virtualization, System Virtualization. Textbook 1: Ch.1, 2 RBT: L1, L2, L3 Module -2 Fundamental Concepts of Parallel Programming: Designing for Threads, To Decomposition, Data Decomposition, Data Flow Decomposition, Implications of Differ Decompositions, Challenges You'll Face, Parallel Programming Patterns, A Motivat Problem: Error Diffusion, Analysis of the Error Diffusion Algorithm, An Altern Approach: Parallel Error Diffusion, Other Alternatives. Threading and Parallel Programming Constructs: Synchronization, Critical Sections, Deadlock, Synchronization Primitiv Semaphores, Locks, Condition Variables, Messages, Flow Control- based Concepts, Fen Barrier, Implementation-dependent Threading Features Textbook 1: Ch.3, 4 RBT: L1, L2, L3 	el 08 re us s: of ne nd
 Demonstrate problems related to multiprocessing Illustrate windows threading, posix threads, openmp programming Analyze the common problems in parallel programming Module -1 Introduction to Multi-core Architecture Motivation for Concurrency in software, Para Computing Platforms, Parallel Computing in Microprocessors, Differentiating Multi-cArchitectures from Hyper- Threading Technology, Multi-threading on Single-Core ver Multi-Core Platforms Understanding Performance, Amdahl's Law, Growing Retur Gustafson's Law. System Overview of Threading: Defining Threads, System View Threads, Threading above the Operating System, Threads inside the OS, Threads inside Hardware, What Happens When a Thread Is Created, Application Programming Models a Threading, Virtual Environment: VMs and Platforms, Runtime Virtualization, Syst Virtualization. Textbook 1: Ch.1, 2 RBT: L1, L2, L3 Module -2 Fundamental Concepts of Parallel Programming: Designing for Threads, Tapecomposition, Data Decomposition, Data Flow Decomposition, Implications of Differ Decompositions, Challenges You'll Face, Parallel Programming Patterns, A Motivat Problem: Error Diffusion, Analysis of the Error Diffusion Algorithm, An Altern Approach: Parallel Error Diffusion, Other Alternatives. Threading and Parallel Programmic Constructs: Synchronization, Critical Sections, Deadlock, Synchronization Primitiv Semaphores, Locks, Condition Variables, Messages, Flow Control- based Concepts, Fen Barrier, Implementation-dependent Threading Features Textbook 1: Ch.3, 4 RBT: L1, L2, L3 	el 08 re us s: of ne nd
• Illustrate windows threading, posix threads, openmp programming • Analyze the common problems in parallel programming Module -1 Introduction to Multi-core Architecture Motivation for Concurrency in software, Para Computing Platforms, Parallel Computing in Microprocessors, Differentiating Multi-cArchitectures from Hyper- Threading Technology, Multi-threading on Single-Core ver Multi-Core Platforms Understanding Performance, Amdahl's Law, Growing Retur Gustafson's Law. System Overview of Threading: Defining Threads, System View Threads, Threading above the Operating System, Threads inside the OS, Threads inside Hardware, What Happens When a Thread Is Created, Application Programming Models a Threading, Virtual Environment: VMs and Platforms, Runtime Virtualization, Syst Virtualization. Textbook 1: Ch.1, 2 RBT: L1, L2, L3 Module -2 Fundamental Concepts of Parallel Programming: Designing for Threads, Ta Decomposition, Data Decomposition, Data Flow Decomposition, Implications of Differ Decompositions, Challenges You'll Face, Parallel Programming Patterns, A Motivat Problem: Error Diffusion, Analysis of the Error Diffusion Algorithm, An Altern Approach: Parallel Error Diffusion, Other Alternatives. Threading and Parallel Programming Constructs: Synchronization, Critical Sections, Deadlock, Synchronization Primitiv Semaphores, Locks, Condition Variables, Messages, Flow Control- based Concepts, Fen Barrier, Implementation-dependent Threading Features Textbook 1: Ch.3, 4 RBT: L1, L2, L3	el 08 re us s: of ne nd
• Analyze the common problems in parallel programming Module -1 Introduction to Multi-core Architecture Motivation for Concurrency in software, Para Computing Platforms, Parallel Computing in Microprocessors, Differentiating Multi-carchitectures from Hyper- Threading Technology, Multi-threading on Single-Core ver Multi-Core Platforms Understanding Performance, Amdahl's Law, Growing Retur Gustafson's Law. System Overview of Threading: Defining Threads, System View Threads, Threading above the Operating System, Threads inside the OS, Threads inside Hardware, What Happens When a Thread Is Created, Application Programming Models a Threading, Virtual Environment: VMs and Platforms, Runtime Virtualization, Syst Virtualization. Textbook 1: Ch.1, 2 RBT: L1, L2, L3 Module -2 Fundamental Concepts of Parallel Programming: Designing for Threads, Ta Decomposition, Data Decomposition, Data Flow Decomposition, Implications of Differ Decompositions, Challenges You'll Face, Parallel Programming Patterns, A Motivat Problem: Error Diffusion, Analysis of the Error Diffusion Algorithm, An Altern Approach: Parallel Error Diffusion, Other Alternatives. Threading and Parallel Programmic Constructs: Synchronization, Critical Sections, Deadlock, Synchronization Primitiv Semaphores, Locks, Condition Variables, Messages, Flow Control- based Concepts, Fen Barrier, Implementation-dependent Threading Features Textbook 1: Ch.3, 4 RBT: L1, L2, L3	el 08 re us s: of ne nd
Introduction to Multi-core Architecture Motivation for Concurrency in software, Para Computing Platforms, Parallel Computing in Microprocessors, Differentiating Multi-charchitectures from Hyper- Threading Technology, Multi-threading on Single-Core ver Multi-Core Platforms Understanding Performance, Amdahl's Law, Growing Retur Gustafson's Law. System Overview of Threading: Defining Threads, System View Threads, Threading above the Operating System, Threads inside the OS, Threads inside Hardware, What Happens When a Thread Is Created, Application Programming Models a Threading, Virtual Environment: VMs and Platforms, Runtime Virtualization, Syst Virtualization. Textbook 1: Ch.1, 2 RBT: L1, L2, L3 Module -2 Fundamental Concepts of Parallel Programming: Designing for Threads, Ta Decomposition, Data Decomposition, Data Flow Decomposition, Implications of Differ Decompositions, Challenges You'll Face, Parallel Programming Patterns, A Motivat Problem: Error Diffusion, Analysis of the Error Diffusion Algorithm, An Altern Approach: Parallel Error Diffusion, Other Alternatives. Threading and Parallel Programmic Constructs: Synchronization, Critical Sections, Deadlock, Synchronization Primitiv Semaphores, Locks, Condition Variables, Messages, Flow Control- based Concepts, Fen Barrier, Implementation-dependent Threading Features Textbook 1: Ch.3, 4 RBT: L1, L2, L3	el 08 re us s: of ne nd
Introduction to Multi-core Architecture Motivation for Concurrency in software, Para Computing Platforms, Parallel Computing in Microprocessors, Differentiating Multi-cArchitectures from Hyper- Threading Technology, Multi-threading on Single-Core ver Multi-Core Platforms Understanding Performance, Amdahl's Law, Growing Retur Gustafson's Law. System Overview of Threading: Defining Threads, System View Threads, Threading above the Operating System, Threads inside the OS, Threads inside Hardware, What Happens When a Thread Is Created, Application Programming Models a Threading, Virtual Environment: VMs and Platforms, Runtime Virtualization, Syst Virtualization. Textbook 1: Ch.1, 2 RBT: L1, L2, L3 Module -2 Fundamental Concepts of Parallel Programming: Designing for Threads, Ta Decomposition, Data Decomposition, Data Flow Decomposition, Implications of Differ Decompositions, Challenges You'll Face, Parallel Programming Patterns, A Motivat Problem: Error Diffusion, Analysis of the Error Diffusion Algorithm, An Altern Approach: Parallel Error Diffusion, Other Alternatives. Threading and Parallel Programmic Constructs: Synchronization, Critical Sections, Deadlock, Synchronization Primitiv Semaphores, Locks, Condition Variables, Messages, Flow Control- based Concepts, Fen Barrier, Implementation-dependent Threading Features Textbook 1: Ch.3, 4 RBT: L1, L2, L3	el 08 re us s: of ne nd
Computing Platforms, Parallel Computing in Microprocessors, Differentiating Multi-Carchitectures from Hyper- Threading Technology, Multi-threading on Single-Core ver Multi-Core Platforms Understanding Performance, Amdahl's Law, Growing Retur Gustafson's Law. System Overview of Threading: Defining Threads, System View Threads, Threading above the Operating System, Threads inside the OS, Threads inside Hardware, What Happens When a Thread Is Created, Application Programming Models a Threading, Virtual Environment: VMs and Platforms, Runtime Virtualization, Syst Virtualization. Textbook 1: Ch.1, 2 RBT: L1, L2, L3 Module -2 Fundamental Concepts of Parallel Programming: Designing for Threads, Ta Decomposition, Data Decomposition, Data Flow Decomposition, Implications of Differ Decompositions, Challenges You'll Face, Parallel Programming Patterns, A Motivat Problem: Error Diffusion, Analysis of the Error Diffusion Algorithm, An Altern Approach: Parallel Error Diffusion, Other Alternatives. Threading and Parallel Programmic Constructs: Synchronization, Critical Sections, Deadlock, Synchronization Primitiv Semaphores, Locks, Condition Variables, Messages, Flow Control- based Concepts, Fen Barrier, Implementation-dependent Threading Features Textbook 1: Ch.3, 4 RBT: L1, L2, L3	re us s: of ne nd
Architectures from Hyper- Threading Technology, Multi-threading on Single-Core ver Multi-Core Platforms Understanding Performance, Amdahl's Law, Growing Retur Gustafson's Law. System Overview of Threading: Defining Threads, System View Threads, Threading above the Operating System, Threads inside the OS, Threads inside Hardware, What Happens When a Thread Is Created, Application Programming Models a Threading, Virtual Environment: VMs and Platforms, Runtime Virtualization, Syst Virtualization. Textbook 1: Ch.1, 2 RBT: L1, L2, L3 Module -2 Fundamental Concepts of Parallel Programming: Designing for Threads, Ta Decomposition, Data Decomposition, Data Flow Decomposition, Implications of Differ Decompositions, Challenges You'll Face, Parallel Programming Patterns, A Motivat Problem: Error Diffusion, Analysis of the Error Diffusion Algorithm, An Altern Approach: Parallel Error Diffusion, Other Alternatives. Threading and Parallel Programmic Constructs: Synchronization, Critical Sections, Deadlock, Synchronization Primitiv Semaphores, Locks, Condition Variables, Messages, Flow Control- based Concepts, Fen Barrier, Implementation-dependent Threading Features Textbook 1: Ch.3, 4 RBT: L1, L2, L3	us s: of ne nd
Multi-Core Platforms Understanding Performance, Amdahl's Law, Growing Retur Gustafson's Law. System Overview of Threading: Defining Threads, System View Threads, Threading above the Operating System, Threads inside the OS, Threads inside Hardware, What Happens When a Thread Is Created, Application Programming Models a Threading, Virtual Environment: VMs and Platforms, Runtime Virtualization, Syst Virtualization. Textbook 1: Ch.1, 2 RBT: L1, L2, L3 Module -2 Fundamental Concepts of Parallel Programming: Designing for Threads, Ta Decomposition, Data Decomposition, Data Flow Decomposition, Implications of Differ Decompositions, Challenges You'll Face, Parallel Programming Patterns, A Motivat Problem: Error Diffusion, Analysis of the Error Diffusion Algorithm, An Altern Approach: Parallel Error Diffusion, Other Alternatives. Threading and Parallel Programming Constructs: Synchronization, Critical Sections, Deadlock, Synchronization Primitiv Semaphores, Locks, Condition Variables, Messages, Flow Control- based Concepts, Fen Barrier, Implementation-dependent Threading Features Textbook 1: Ch.3, 4 RBT: L1, L2, L3	s: of ne nd
Gustafson's Law. System Overview of Threading: Defining Threads, System View Threads, Threading above the Operating System, Threads inside the OS, Threads inside Hardware, What Happens When a Thread Is Created, Application Programming Models a Threading, Virtual Environment: VMs and Platforms, Runtime Virtualization, Syst Virtualization. Textbook 1: Ch.1, 2 RBT: L1, L2, L3 Module -2 Fundamental Concepts of Parallel Programming: Designing for Threads, Ta Decomposition, Data Decomposition, Data Flow Decomposition, Implications of Differ Decompositions, Challenges You'll Face, Parallel Programming Patterns, A Motivat Problem: Error Diffusion, Analysis of the Error Diffusion Algorithm, An Altern Approach: Parallel Error Diffusion, Other Alternatives. Threading and Parallel Programmic Constructs: Synchronization, Critical Sections, Deadlock, Synchronization Primitiv Semaphores, Locks, Condition Variables, Messages, Flow Control- based Concepts, Fen Barrier, Implementation-dependent Threading Features Textbook 1: Ch.3, 4 RBT: L1, L2, L3	of ne nd
Threads, Threading above the Operating System, Threads inside the OS, Threads inside Hardware, What Happens When a Thread Is Created, Application Programming Models a Threading, Virtual Environment: VMs and Platforms, Runtime Virtualization, Syst Virtualization. Textbook 1: Ch.1, 2 RBT: L1, L2, L3 Module -2 Fundamental Concepts of Parallel Programming :Designing for Threads, Ta Decomposition, Data Decomposition, Data Flow Decomposition, Implications of Differ Decompositions, Challenges You'll Face, Parallel Programming Patterns, A Motivat Problem: Error Diffusion, Analysis of the Error Diffusion Algorithm, An Altern Approach: Parallel Error Diffusion, Other Alternatives. Threading and Parallel Programmic Constructs: Synchronization, Critical Sections, Deadlock, Synchronization Primitiv Semaphores, Locks, Condition Variables, Messages, Flow Control- based Concepts, Fen Barrier, Implementation-dependent Threading Features Textbook 1: Ch.3, 4 RBT: L1, L2, L3	ne nd
Hardware, What Happens When a Thread Is Created, Application Programming Models a Threading, Virtual Environment: VMs and Platforms, Runtime Virtualization, Syst Virtualization. Textbook 1: Ch.1, 2 RBT: L1, L2, L3 Module -2 Fundamental Concepts of Parallel Programming :Designing for Threads, Ta Decomposition, Data Decomposition, Data Flow Decomposition, Implications of Differ Decompositions, Challenges You'll Face, Parallel Programming Patterns, A Motivat Problem: Error Diffusion, Analysis of the Error Diffusion Algorithm, An Altern Approach: Parallel Error Diffusion, Other Alternatives. Threading and Parallel Programmic Constructs: Synchronization, Critical Sections, Deadlock, Synchronization Primitiv Semaphores, Locks, Condition Variables, Messages, Flow Control- based Concepts, Fen Barrier, Implementation-dependent Threading Features Textbook 1: Ch.3, 4 RBT: L1, L2, L3	nd
Threading, Virtual Environment: VMs and Platforms, Runtime Virtualization, Syst Virtualization. Textbook 1: Ch.1, 2 RBT: L1, L2, L3 Module -2 Fundamental Concepts of Parallel Programming :Designing for Threads, Ta Decomposition, Data Decomposition, Data Flow Decomposition, Implications of Differ Decompositions, Challenges You'll Face, Parallel Programming Patterns, A Motivat Problem: Error Diffusion, Analysis of the Error Diffusion Algorithm, An Altern Approach: Parallel Error Diffusion, Other Alternatives. Threading and Parallel Programmic Constructs: Synchronization, Critical Sections, Deadlock, Synchronization Primitiv Semaphores, Locks, Condition Variables, Messages, Flow Control- based Concepts, Fen Barrier, Implementation-dependent Threading Features Textbook 1: Ch.3, 4 RBT: L1, L2, L3	
Virtualization. Textbook 1: Ch.1, 2 RBT: L1, L2, L3 Module -2 Fundamental Concepts of Parallel Programming :Designing for Threads, Ta Decomposition, Data Decomposition, Data Flow Decomposition, Implications of Differ Decompositions, Challenges You'll Face, Parallel Programming Patterns, A Motivat Problem: Error Diffusion, Analysis of the Error Diffusion Algorithm, An Altern Approach: Parallel Error Diffusion, Other Alternatives. Threading and Parallel Programmic Constructs: Synchronization, Critical Sections, Deadlock, Synchronization Primitive Semaphores, Locks, Condition Variables, Messages, Flow Control- based Concepts, Fendarrier, Implementation-dependent Threading Features Textbook 1: Ch.3, 4 RBT: L1, L2, L3	111
Textbook 1: Ch.1, 2 RBT: L1, L2, L3 Module -2 Fundamental Concepts of Parallel Programming :Designing for Threads, Ta Decomposition, Data Decomposition, Data Flow Decomposition, Implications of Differ Decompositions, Challenges You'll Face, Parallel Programming Patterns, A Motivat Problem: Error Diffusion, Analysis of the Error Diffusion Algorithm, An Altern Approach: Parallel Error Diffusion, Other Alternatives. Threading and Parallel Programmic Constructs: Synchronization, Critical Sections, Deadlock, Synchronization Primitiv Semaphores, Locks, Condition Variables, Messages, Flow Control- based Concepts, Fen Barrier, Implementation-dependent Threading Features Textbook 1: Ch.3, 4 RBT: L1, L2, L3	
RBT: L1, L2, L3 Module -2 Fundamental Concepts of Parallel Programming :Designing for Threads, Ta Decomposition, Data Decomposition, Data Flow Decomposition, Implications of Differ Decompositions, Challenges You'll Face, Parallel Programming Patterns, A Motivat Problem: Error Diffusion, Analysis of the Error Diffusion Algorithm, An Altern Approach: Parallel Error Diffusion, Other Alternatives. Threading and Parallel Programming Constructs: Synchronization, Critical Sections, Deadlock, Synchronization Primitive Semaphores, Locks, Condition Variables, Messages, Flow Control- based Concepts, Fendarrier, Implementation-dependent Threading Features Textbook 1: Ch.3, 4 RBT: L1, L2, L3	
Module -2 Fundamental Concepts of Parallel Programming :Designing for Threads, Ta Decomposition, Data Decomposition, Data Flow Decomposition, Implications of Differ Decompositions, Challenges You'll Face, Parallel Programming Patterns, A Motivat Problem: Error Diffusion, Analysis of the Error Diffusion Algorithm, An Altern Approach: Parallel Error Diffusion, Other Alternatives. Threading and Parallel Programmic Constructs: Synchronization, Critical Sections, Deadlock, Synchronization Primitiv Semaphores, Locks, Condition Variables, Messages, Flow Control- based Concepts, Fen Barrier, Implementation-dependent Threading Features Textbook 1: Ch.3, 4 RBT: L1, L2, L3	
Fundamental Concepts of Parallel Programming :Designing for Threads, Ta Decomposition, Data Decomposition, Data Flow Decomposition, Implications of Differ Decompositions, Challenges You'll Face, Parallel Programming Patterns, A Motivat Problem: Error Diffusion, Analysis of the Error Diffusion Algorithm, An Altern Approach: Parallel Error Diffusion, Other Alternatives. Threading and Parallel Programmic Constructs: Synchronization, Critical Sections, Deadlock, Synchronization Primitiv Semaphores, Locks, Condition Variables, Messages, Flow Control- based Concepts, Fen Barrier, Implementation-dependent Threading Features Textbook 1: Ch.3, 4 RBT: L1, L2, L3	
Decomposition, Data Decomposition, Data Flow Decomposition, Implications of Differ Decompositions, Challenges You'll Face, Parallel Programming Patterns, A Motivat Problem: Error Diffusion, Analysis of the Error Diffusion Algorithm, An Altern Approach: Parallel Error Diffusion, Other Alternatives. Threading and Parallel Programmic Constructs: Synchronization, Critical Sections, Deadlock, Synchronization Primitiv Semaphores, Locks, Condition Variables, Messages, Flow Control-based Concepts, Fen Barrier, Implementation-dependent Threading Features Textbook 1: Ch.3, 4 RBT: L1, L2, L3	sk 08
Decompositions, Challenges You'll Face, Parallel Programming Patterns, A Motivate Problem: Error Diffusion, Analysis of the Error Diffusion Algorithm, An Altern Approach: Parallel Error Diffusion, Other Alternatives. Threading and Parallel Programming Constructs: Synchronization, Critical Sections, Deadlock, Synchronization Primitive Semaphores, Locks, Condition Variables, Messages, Flow Control-based Concepts, Fendarrier, Implementation-dependent Threading Features Textbook 1: Ch.3, 4 RBT: L1, L2, L3	
Problem: Error Diffusion, Analysis of the Error Diffusion Algorithm, An Altern Approach: Parallel Error Diffusion, Other Alternatives. Threading and Parallel Programmic Constructs: Synchronization, Critical Sections, Deadlock, Synchronization Primitive Semaphores, Locks, Condition Variables, Messages, Flow Control- based Concepts, Fen Barrier, Implementation-dependent Threading Features Textbook 1: Ch.3, 4 RBT: L1, L2, L3	
Approach: Parallel Error Diffusion, Other Alternatives. Threading and Parallel Programmic Constructs: Synchronization, Critical Sections, Deadlock, Synchronization Primitive Semaphores, Locks, Condition Variables, Messages, Flow Control-based Concepts, Fendarrier, Implementation-dependent Threading Features Textbook 1: Ch.3, 4 RBT: L1, L2, L3	
Constructs: Synchronization, Critical Sections, Deadlock, Synchronization Primitive Semaphores, Locks, Condition Variables, Messages, Flow Control- based Concepts, Fendarrier, Implementation-dependent Threading Features Textbook 1: Ch.3, 4 RBT: L1, L2, L3	
Semaphores, Locks, Condition Variables, Messages, Flow Control- based Concepts, Fen Barrier, Implementation-dependent Threading Features Textbook 1: Ch.3, 4 RBT: L1, L2, L3	
Textbook 1: Ch.3, 4 RBT: L1, L2, L3	
RBT: L1, L2, L3	
N/ 11 2	
Module – 3	
Threading APIs :ThreadingAPIs for Microsoft Windows, Win32/MFC Thread AF	
Threading APIs for Microsoft. NET Framework, Creating Threads, Managing Threa	
Thread Pools, Thread Synchronization, POSIX Threads, Creating Threads, Managing	[
Threads, Thread Synchronization, Signaling, Compilation and Linking.	ng
Textbook 1: Ch.5	ng
RBT: L1, L2, L3	ng
Module-4	ng
OpenMP: A Portable Solution for Threading : Challenges in Threading a Loop, Loop-carr	
Dependence, Data-race Conditions, Managing Shared and Private Data, Loop Scheduling a	ed 08

Portioning, Effective Use of Reductions, Minimizing Threading Overhead, Work-sharing Sections, Performance-oriented Programming, Using Barrier and No wait, Interleaving Single-thread and Multi-thread Execution, Data Copy-in and Copy-out, Protecting Updates of Shared Variables, Intel Task queuing Extension to OpenMP, OpenMP Library Functions,

OpenMP Environment Variables, Compilation, Debugging, performance	
Textbook 1: Ch.6	
RBT: L1, L2, L3	
Module-5	
Solutions to Common Parallel Programming Problems: Too Many Threads, Data Races,	08
Deadlocks, and Live Locks, Deadlock, Heavily Contended Locks, Priority Inversion,	
Solutions for Heavily Contended Locks, Non-blocking Algorithms, ABA Problem, Cache	
Line Ping-ponging, Memory Reclamation Problem, Recommendations, Thread-safe	
Functions and Libraries, Memory Issues, Bandwidth, Working in the Cache, Memory	

Textbook 1: Ch.7 RBT: L1, L2, L3

Course Outcomes: The student will be able to:

32, Data Organization for High Performance.

- Identify the limitations of ILP and the need for multicore architectures
- Define fundamental concepts of parallel programming and its design issues

Contention, Cache-related Issues, False Sharing, Memory Consistency, Current IA-32 Architecture, Itanium Architecture, High-level Languages, Avoiding Pipeline Stalls on IA-

- Solve the issues related to multiprocessing and suggest solutions
- Make out the salient features of different multicore architectures and how they exploit parallelism
- Demonstrate the role of OpenMP and programming concept

Question Paper Pattern:

- The question paper will have ten questions.
- Each full Question consisting of 20 marks
- There will be 2 full questions (with a maximum of four sub questions) from each module.
- Each full question will have sub questions covering all the topics under a module.
- The students will have to answer 5 full questions, selecting one full question from each module.

Textbooks:

1. Multicore Programming , Increased Performance through Software Multi-threading by Shameem Akhter and Jason Roberts , Intel Press , 2006

- 1. Yan Solihin, "Fundamentals of Parallel Multicore Architecture", 1st Edition, CRC Press/Taylor and Francis, 2015.
- 2. GerassimosBarlas, "Multicore and GPU Programming: An Integrated Approach Paperback", 1st Edition, Morgan Kaufmann, 2014.
- 3. Lyla B Das, "The x86 Microprocessors: 8086 to Pentium, Multicores, Atom and the 8051 Microcontroller: Architecture, Programming and Interfacing", 2nd Edition, Pearson Education India, 2014